

Demonstration of a Neutral Atom Controlled-NOT Quantum Gate

L. Isenhower, E. Urban, X. L. Zhang, A. T. Gill, T. Henage, T. A. Johnson,* T. G. Walker, and M. Saffman Department of Physics, University of Wisconsin, 1150 University Avenue, Madison, Wisconsin 53706 USA (Received 5 August 2009; published 8 January 2010)

We present the first demonstration of a CNOT gate between two individually addressed neutral atoms. Our implementation of the CNOT uses Rydberg blockade interactions between neutral atoms held in optical traps separated by $> 8 \mu m$. Using two different gate protocols we measure CNOT fidelities of F=0.73 and 0.72 based on truth table probabilities. The gate was used to generate Bell states with fidelity $F=0.48\pm0.06$. After correcting for atom loss we obtain an *a posteriori* entanglement fidelity of F=0.58.

DOI: 10.1103/PhysRevLett.104.010503

Any unitary operation can be performed on a quantum computer equipped with a complete set of universal gates. A complete set of gates can be comprised of single qubit operations together with a two-qubit controlled-NOT (CNOT) gate [1]. The CNOT gate has been demonstrated in several different physical systems including trapped ions [2,3], superconducting circuits [4,5], and linear optics [6,7]. Numerous proposals exist for neutral atom quantum gates including short range dipolar interactions [8], ground state collisions [9], coupling of atoms to photons [10], magnetic dipole-dipole interactions [11], gates with delocalized qubits [12], and Rydberg state mediated dipolar interactions [13]. Many particle entanglement mediated by collisions has been observed in optical lattice based experiments [14], and a $\sqrt{\text{SWAP}}$ entangling operation was performed on many pairs of atoms in parallel [15], but a quantum gate between two individually addressed neutral atoms has not previously been demonstrated.

We report here on the demonstration of a two-qubit gate with neutral atoms using Rydberg blockade interactions as proposed in [13]. The Rydberg approach has a number of attractive features: it does not require cooling of the atoms to the ground state of the confining potentials, it can be operated on μ s time scales, it does not require precise control of the two-atom interaction strength, and it is not limited to nearest neighbor interactions which is advantageous for scaling to multiqubit systems [16]. Detailed analyses of the Rydberg gate taking into account practical experimental conditions [17,18] predict that gate errors at the level of $F \sim 10^{-3}$ are possible. We present here initial demonstrations of Rydberg mediated CNOT gates with fidelities based on truth table probabilities of F = 0.73, 0.72 using two different protocols. The coherence of the gate is shown by measuring coherent oscillations of the output states, with a conditional phase that is dependent on the presence or absence of a two-atom Rydberg interaction. Using superposition input states the gates were used to generate Bell states with fidelity F = 0.48 which suggests the actual gate fidelity lies between 0.48 and 0.73.

Our implementation of the CNOT gate builds on earlier demonstrations of single qubit rotations using two-photon stimulated Raman pulses [19], coherent excitation of

PACS numbers: 03.67.Lx, 03.67.Bg, 32.80.Ee, 32.80.Qk

Rydberg states [20], and Rydberg blockade [21,22]. The experimental apparatus and procedures used for excitation of Rydberg states are similar to that described in [21]. As shown there, excitation of a control atom to a Rydberg level with principal quantum number n=90 prevents subsequent excitation of a target atom in a neighboring site separated by $R=10~\mu m$. Excitation and deexcitation of the target atom corresponds to a 2π rotation of an effective spin 1/2 which therefore imparts a π phase shift to the wave function of the target atom. If the control atom blocks the target excitation then the rotation does not occur and there is no phase shift of the target wave function. The result is a C_7 controlled phase operation.

There are several possible ways to convert the Rydberg blockade operation into a full CNOT gate. A standard approach [1] shown in Fig. 1 is to perform Hadamard rotations on the target qubit before and after the controlled phase which immediately generates what we will refer to as a H- C_Z CNOT. An alternative is to implement a controlled amplitude swap (AS-CNOT), as was originally proposed in the context of rare earth doped crystals [23]. As seen in Fig. 1 (right), when the control atom is initially in state $|0\rangle$ it is excited to the Rydberg level $|r\rangle$ by pulse 1 and the blockade interaction prevents Rydberg pulses 2, 4, 6 on the target atom from having any effect. The final pulse 7 returns the control atom to the ground state. When the control atom is initially in state $|1\rangle$ pulses 1 and 7 are detuned and have no effect, while pulses 2-6 swap the amplitudes of $|0\rangle$ and $|1\rangle$. This corresponds to a standard

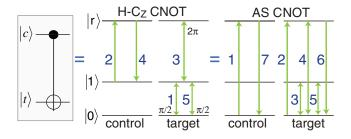


FIG. 1 (color online). CNOT gate protocols using Hadamard— C_Z (center) and controlled amplitude SWAP (right). All pulses are π pulses except where indicated otherwise.

CNOT apart from a single qubit phase that can be corrected. This approach to generating the CNOT where we have a conditional state transfer, instead of the more usual conditional phase, can be further generalized to efficiently generate many-atom entanglement [24,25].

Our experimental approach shown in Fig. 2 follows that described more fully in [21] and the associated supplementary information. Single ⁸⁷Rb atoms are localized in far off resonance traps (FORTs) created by focusing a laser propagating along +z with wavelength $\lambda = 1064$ nm, to spots with waists $(1/e^2$ intensity radius) $w = 3.0 \mu m$. The resulting traps have a potential depth of $U/k_B = 5.1$ mK. The trapped atoms have a measured temperature of $T \simeq$ 200–250 μ K. The position probability distributions for each atom are approximately Gaussian with $\sigma_{x,y}$ ~ 0.3 μ m and $\sigma_z \sim 4 \mu$ m. A bias magnetic field is applied along z, while the sites are separated by a distance of about 10 μ m along x. After optical trapping the atoms are optically pumped into $|f = 2, m_f = 0\rangle$ using π polarized light propagating along -x tuned to the $|5s_{1/2}, f = 2\rangle \rightarrow$ $|5p_{3/2}, f = 2\rangle$ and $|5s_{1/2}, f = 1\rangle \rightarrow |5p_{3/2}, f = 2\rangle$ transitions. Atom measurements are performed by collecting resonance fluorescence on a cooled CCD camera, and comparing the integrated number of counts in a region of interest with predetermined thresholds indicating the presence or absence of a single atom [21].

Laser beams for ground state rotations and Rydberg excitation are focused to near circular waists of $w \sim 10~\mu m$ (see [21] for the measured ellipticity of the beams) and propagate along +z (780 nm) and -z (480 nm). The beams can be switched to address either site as described in [21]. Ground state Rabi pulses are generated by focusing a σ_+ polarized 780 nm laser with frequency components separated by 6.8 GHz and detuned by 56 GHz to the red of the $|5s_{1/2}\rangle - |5p_{3/2}\rangle$ transition (see [19] for further details). Typical total power in the two Raman sidebands is $\sim 85~\mu W$ and we achieve π pulse times of ~ 600 ns.

Rydberg excitation uses σ_+ polarized 780 and 480 nm beams tuned for resonant excitation of the Rydberg state $|97d_{5/2}, m_j = 5/2\rangle$. A bias field of 0.37 mT is used to shift the $m_j = 3/2$ state by -6.2 MHz relative to the $m_j = 5/2$ state so that $m_j = 3/2$ is not significantly populated by the Rydberg lasers. The 780 nm beam is tuned about 1.1 GHz to the red of the $|5s_{1/2}, f = 2\rangle \rightarrow |5p_{3/2}, f = 3\rangle$ transition. Typical beam powers are 2.3 μ W at 780 nm and 12 mW at 480 nm giving Rydberg π pulse times of \sim 750 ns [26]. The target atom pulses 2–6 in Fig. 1 (right) are given by the sequence $R_r(\pi)R_g(\pi)R_r(\pi)R_g(\pi)R_r(\pi)$, where $R_{g/r}(\theta)$ are pulses of area θ between $|0\rangle \leftrightarrow |1\rangle/|0\rangle \leftrightarrow |r\rangle$.

The experimental sequence for demonstrating the CNOT is shown in Fig. 2. We start by loading one atom into each optical trap which is verified by the first atom number measurement. Both atoms are then optically pumped into $|f=2,m_f=0\rangle$ and ground state π pulses are applied to either or both of the atoms to generate any of the four computational basis states. We then turn off the optical

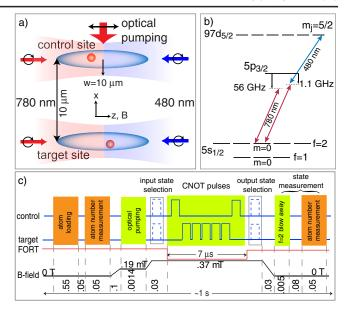


FIG. 2 (color online). (a) Experimental geometry, (b) laser excitation frequencies, and (c) CNOT sequence. See text for details.

trapping potentials, apply the CNOT pulses of Fig. 1, and restore the optical traps. Ground state π pulses are then applied to either or both atoms to select one of the four possible output states, atoms left in state $|f=2\rangle$ are removed from the traps with unbalanced radiation pressure (blow away light), and a measurement is made to determine if the selected output state is present.

The time needed to apply the CNOT pulses is about 7 μ s, while the entire cycle time is approximately 1 s. The difference is primarily due to a 0.55 s atom loading phase and the time needed to turn on and off bias magnetic fields which are used during optical pumping and Rydberg excitation. The experiments are performed in a vacuum chamber with a pressure of about 2×10^{-7} Pa. Collisions of the trapped atoms with hot background atoms result in a finite lifetime of the trapped atoms with an exponential time constant measured to be about 3 s. We therefore expect a collisional loss during the 0.3 s gap between the first and second measurements of about 10%, which is confirmed by measurements. In addition there is a \sim 5% loss probability due to turning the trapping potential off for 7 μ s. These losses occur independent of the CNOT gate operation and we therefore normalize all two-atom data reported below by a factor of $1/0.85^2$ to compensate for this loss. The reported data were obtained over a period of several months during which the two-atom loss factor varied by no more than $\pm 2\%$. We expect that future experiments with better vacuum, colder atoms, and shorter gap time will remove the need for this correction factor.

It is important to emphasize that our use of selection pulses provides a positive identification of all output states and we do not simply assume that a low photoelectron signal corresponds to an atom in $|f=2\rangle$ before application of the blow away light. This is important because of the nonzero probability of atom loss mentioned above during

each experimental sequence. For example, if we wish to verify the presence of the state $|f=2,f=1\rangle$ we apply a π selection pulse to the control atom and no selection pulse to the target atom. We then apply blow away light to both atoms and measure if there is still an atom in both sites. A positive signal for both atoms (number of photoelectron counts between the precalibrated single atom and two-atom limits) signals the presence of $|f=2,f=1\rangle$. Changing the selection pulses identifies the presence of any of the four possible states.

Following the above procedures we have obtained the CNOT truth tables shown in Fig. 3. For the H- C_Z CNOT states $|0(1)\rangle$ are $|f=1(2), m_f=0\rangle$ and for the AS-CNOT $|0(1)\rangle$ are $|f=2(1), m_f=0\rangle$. In Fig. 3(a) we show the fidelity of our state preparation, which is obtained using the sequence of Fig. 2 but without applying the CNOT pulses. The computational basis states are prepared with an average fidelity of F=0.83. The measured probability matrices for the state preparation and the CNOT gates are

$$U_{\text{prep}} = \begin{pmatrix} 0.77 & 0.04 & 0.01 & 0.0 \\ 0.04 & 0.81 & 0.0 & 0.0 \\ 0.02 & 0.0 & 0.81 & 0.08 \\ 0.0 & 0.07 & 0.04 & 0.93 \end{pmatrix},$$

and

$$\begin{split} U_{\text{CNOT}} &= \begin{pmatrix} 0.73 & 0.08 & 0.02 & 0.08 \\ 0.0 & 0.72 & 0.02 & 0.03 \\ 0.01 & 0.04 & 0.02 & 0.72 \\ 0.0 & 0.02 & 0.75 & 0.03 \\ \end{pmatrix}_{\text{AS}}, \\ U_{\text{CNOT}} &= \begin{pmatrix} 0.05 & 0.73 & 0.0 & 0.02 \\ 0.74 & 0.06 & 0.02 & 0.03 \\ 0.02 & 0.02 & 0.79 & 0.06 \\ 0.04 & 0.02 & 0.12 & 0.63 \\ \end{pmatrix}_{H\text{-}C_Z}. \end{split}$$

We believe that the finite fidelity of state preparation can be largely attributed to imperfect optical pumping, and small drifts in our preparation and analysis laser pulses. The $H\text{-}C_Z$ CNOT was obtained using $\pi/2$ pulses that were π out of phase which inverts the gate matrix relative to that seen for the AS-CNOT .

The fidelity of transferring the input states to the correct output states is $F = \frac{1}{4} \operatorname{Tr}[|U_{\mathrm{ideal}}^T|U_{\mathrm{CNOT}}] = 0.73$, 0.72 for the AS and $H\text{-}C_Z$ CNOT gates. We note that the average ratio of the "high" truth table elements to the "low" elements is about 25:1 which would imply a CNOT fidelity above 0.95. The lower value of the observed fidelity can be attributed to imperfect state preparation, errors in the applied pulses, and a small amount of blockade leakage. The calculated interaction strength [27] for atoms separated by $10.2~\mu\mathrm{m}$ along x including the effect of the bias magnetic field, is $B/2\pi = 9.3~\mathrm{MHz}$. With a Rydberg excitation Rabi frequency of $\Omega/2\pi = 0.67~\mathrm{MHz}$ this implies a residual double excitation probability due to imperfect blockade of $P_2 \simeq \Omega^2/(2B^2) = 2.6 \times 10^{-3}$. At a temperature of $200~\mu\mathrm{K}$ we expect two-atom separations along z extending

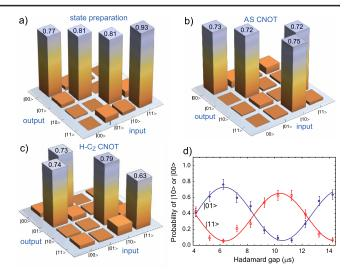


FIG. 3 (color online). Measured probabilities for (a) state preparation, (b) AS-CNOT, (c) H- C_Z CNOT and (d) output states of the H- C_Z CNOT under variation of the relative phase of the $\pi/2$ pulses. The reported matrices are based on an average of at least 100 data points for each matrix element and the error bars are ± 1 standard deviation.

out to $\Delta z \sim 10~\mu m$ to occur with $\sim 10\%$ probability. Averaging over the thermal distribution of atomic separations implies a double excitation probability of $\bar{P}_2 \sim 0.1$. Pulse area and blockade errors imply a nonzero amplitude for either atom to be in a Rydberg state at the end of the gate. In such cases the Rydberg atom is photoionized when the optical trapping potentials are restored which results in atom loss. This is evident in that the average probability sum from each column of Fig. 3 is 0.90 for the state preparation but only 0.82, 0.84 for the CNOT gates.

The intrinsic coherence of the H- C_Z CNOT gate is seen in Fig. 3(d) where the output probabilities are shown with a varying gap between pulses 4 and 5 in Fig. 1 for input states $|ct\rangle=|01\rangle$ and $|11\rangle$. Varying the gap time changes the relative phase since our ground state Raman beams are two-photon detuned from the $|1,0\rangle-|2,0\rangle$ transition, to account for the Raman light induced ac Stark shift [19]. The coherent oscillations of the output state curves are π out of phase for the control atom in state $|0\rangle$ or $|1\rangle$, corresponding to the *conditional* π phase shift from Rydberg blockade.

The importance of the CNOT gate stems in part from its ability to deterministically create entangled states [28]. To investigate this we used $\pi/2$ pulses on the control atom to prepare the input states $|ct\rangle = \frac{1}{\sqrt{2}}(|0\rangle + i|1\rangle)|0\rangle$ and $|ct\rangle = \frac{1}{\sqrt{2}}(|0\rangle + i|1\rangle)|1\rangle$. Applying the CNOT to these states creates two of the Bell states $|B_1\rangle = \frac{1}{\sqrt{2}}(|00\rangle + |11\rangle)$ and $|B_2\rangle = \frac{1}{\sqrt{2}}(|01\rangle + |10\rangle)$. The measured probabilities for these output states are shown in Fig. 4.

In order to verify entanglement of the Bell states we measured the parity signal $P = P_{00} + P_{11} - P_{01} - P_{10}$ after applying delayed $\pi/2$ analysis pulses to both atoms

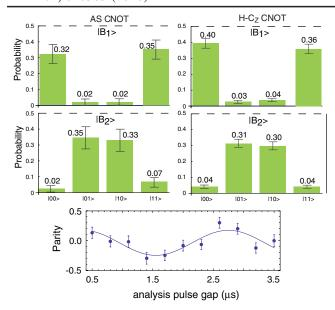


FIG. 4 (color online). Measured probabilities for preparation of Bell states $|B_1\rangle$, $|B_2\rangle$ using AS-CNOT (left) and H- C_Z CNOT (right). The parity oscillation data were obtained from $|B_1\rangle$ with the H- C_Z CNOT.

with a variable phase ϕ [28]. A short calculation shows that the parity signal varies as $P = 2\text{Re}(C_2)$ – $2|C_1|\cos(2\phi + \xi)$ where C_2 is the coherence between states $|01\rangle$ and $|10\rangle$, and $C_1 = |C_1|e^{i\xi}$ is the coherence between states $|00\rangle$ and $|11\rangle$. A curve fit yields $Re(C_2) =$ -0.02, and $|C_1| = 0.10$. The fidelity of entanglement of the Bell state $|B_1\rangle$ can be quantified by [29] $F = \frac{1}{2}(P_{00} + P_{00})$ P_{11}) + $|C_1|$. States with $0.5 < F \le 1$ are entangled. The data in Fig. 4 yield $F = 0.48 \pm 0.06$ which is just under the threshold of F = 0.5 for entanglement. The trace of the density matrix for the state $|B_1\rangle$ in Fig. 4 is $Tr[\rho] = 0.83$ due to atom loss as discussed above. Dividing by $Tr[\rho]$ to correct for atom loss implies that the atom pairs which remain after the gate are entangled with fidelity F = 0.58. This form of a posteriori entanglement [30] is useful for further quantum processing since it could in principle be converted into genuine heralded entanglement by running the gate on two pairs of atoms followed by entanglement swapping [31]. A complementary method resulting in entanglement of the surviving atom pairs with F = 0.75 has independently been demonstrated by Wilk, et al. [32].

In conclusion, we have presented the first realization of a CNOT gate between two individually addressed neutral atoms. Coherent oscillations of the output state demonstrate the effect of the conditional phase from the two-atom Rydberg interaction, and we have used the gate to generate, on demand, states near the threshold of entanglement. Correcting for atom losses we have entanglement with F=0.58 between pairs of atoms remaining after the gate. Our results are obtained with atoms at $T\sim 200~\mu\text{K}$, which confirms that cooling to the motional ground state is not required for the blockade gate. Additional cooling will, however, improve the spatial localization of the atoms and

we anticipate that better cooling, as well as other improvements, will lead to higher gate fidelities in the future. The gate is performed with atoms that are separated by more than 8 μ m. The use of more tightly confining optical traps and more tightly focused optical beams will allow these experiments to be performed with interatomic spacings as small as a few microns which implies the feasibility of scaling these results to multiparticle entanglement of tens of atoms.

This work was supported by NSF grant PHY-0653408 and ARO/IARPA under contract W911NF-05-1-0492.

- *Present address: National Institute of Standards and Technology, Boulder, CO 80305, USA.
- [1] M. A. Nielsen and I. L. Chuang, *Quantum Computation* and *Quantum Information* (Cambridge University Press, Cambridge, England, 2000).
- [2] C. Monroe et al., Phys. Rev. Lett. **75**, 4714 (1995).
- [3] F. Schmidt-Kaler et al., Nature (London) 422, 408 (2003).
- [4] T. Yamamoto et al., Nature (London) 425, 941 (2003).
- [5] J. H. Plantenberg et al., Nature (London) 447, 836 (2007).
- [6] J. L. O'Brien et al., Nature (London) 426, 264 (2003).
- [7] T.B. Pittman et al., Phys. Rev. A 68, 032316 (2003).
- [8] G. K. Brennen et al., Phys. Rev. Lett. 82, 1060 (1999).
- [9] D. Jaksch et al., Phys. Rev. Lett. 82, 1975 (1999).
- [10] T. Pellizzari et al., Phys. Rev. Lett. **75**, 3788 (1995).
- [11] L. You and M.S. Chapman, Phys. Rev. A **62**, 052302 (2000).
- [12] J. Mompart et al., Phys. Rev. Lett. 90, 147901 (2003).
- [13] D. Jaksch et al., Phys. Rev. Lett. 85, 2208 (2000).
- [14] O. Mandel et al., Nature (London) 425, 937 (2003).
- [15] M. Anderlini et al., Nature (London) 448, 452 (2007).
- [16] M. Saffman and K. Mølmer, Phys. Rev. A 78, 012336 (2008).
- [17] M. Saffman and T.G. Walker, Phys. Rev. A 72, 022347 (2005).
- [18] I. E. Protsenko et al., Phys. Rev. A 65, 052301 (2002).
- [19] D. D. Yavuz et al., Phys. Rev. Lett. 96, 063001 (2006).
- [20] T. A. Johnson et al., Phys. Rev. Lett. 100, 113003 (2008).
- [21] E. Urban et al., Nature Phys. 5, 110 (2009).
- [22] A. Gaëtan et al., Nature Phys. 5, 115 (2009).
- [23] N. Ohlsson, R. K. Mohan, and S. Kröll, Opt. Commun. **201**, 71 (2002).
- [24] M. Saffman and K. Mølmer, Phys. Rev. Lett. 102, 240502 (2009).
- [25] M. Müller et al., Phys. Rev. Lett. 102, 170502 (2009).
- [26] The parameters specified in the text are for the AS-CNOT. For the H- C_Z CNOT we used a site separation of 8.7 μ m, $w \sim 5 \mu$ m, one-photon detuning of the Raman laser of 100 GHz and detuning of the Rydberg lasers from the $5p_{3/2}$ state of 2.1 GHz.
- [27] T. G. Walker and M. Saffman, Phys. Rev. A 77, 032723 (2008).
- [28] Q. A. Turchette et al., Phys. Rev. Lett. 81, 3631 (1998).
- [29] C. A. Sackett et al., Nature (London) 404, 256 (2000).
- [30] S. J. van Enk, N. Lütkenhaus, and H. J. Kimble, Phys. Rev. A **75**, 052318 (2007).
- [31] M. Żukowski et al., Phys. Rev. Lett. 71, 4287 (1993).
- [32] T. Wilk et al., Phys. Rev. Lett. 104, 010502, (2010).