Multifield polygonal bounces

Victor Guada,^{1,*} Alessio Maiezza,^{2,†} and Miha Nemevšek^{1,‡} ¹Jožef Stefan Institute, Jamova 39, Ljubljana, Slovenia ²Ruđer Bošković Institute, Bijenička cesta 54, Zagreb, Croatia

(Received 28 January 2019; published 29 March 2019)

We propose a new approach for computing tunneling rates in quantum or thermal field theory with multiple scalar fields. It is based on exact analytical solutions of piecewise linear potentials with many segments that describes any given potential to arbitrary precision. The method is first developed for the single field case in three and four space-time dimensions and demonstrated on examples of classical potentials as well as the calculation of quantum fluctuations. A systematic expansion of the potential beyond the linear order is considered, taking into account higher order corrections, which paves the way for multiple scalar fields. We thereby provide a fast semianalytical tool for evaluating the bounce action for theories with an extended scalar sector.

DOI: 10.1103/PhysRevD.99.056020

I. INTRODUCTION

The stability of the vacuum and phase transitions in the early Universe are subjects of deep interest in particle physics and cosmology. The nonperturbative problem of the tunneling among two vacua was developed in seminal works [1–4] for single scalar field theories. The problem of evaluating the lifetime of such metastable states was solved by computing the action of a semiclassical instanton solution, called the bounce, interpolating between the two minima. The form of the bounce was proven to have O(D) invariance under general conditions [5] for D > 2 in flat space-time.

While finding the bounce in four dimensions is needed to assess the stability of the vacuum, an analogous calculation becomes important at finite temperature. The bounce action in D = 3 dimensions sets the probability of bubble nucleation [6] and controls the quality of the contingent phase transitions. Moreover, the shape of the field solution, e.g., the size and thickness of the bubble, is directly related to the power spectrum of gravitational waves [7,8] (see Ref. [9] for a recent analysis).

Computing the bounce action involves solving a nonlinear second order differential equation with a friction term dependent on *D*. Finding an analytical solution in a closed

victor.guada@ijs.si

form is in general impossible for an arbitrary potential. However, an approximation can be found in the thin-wall regime [2], and examples of exactly soluble potentials include the binomial, logarithmic [10], and quartic one [11]. In most occasions, the calculation of the bounce is thus performed numerically. For renormalizable single field potentials, one can use rescaling to define a single parametric problem and solve it by the usual shooting method [12,13]. Moreover, it is possible to derive an absolute lower bound on the bounce action [14–18] and to provide estimates based on a tunneling potential [19] as well as machine learning techniques [20,21].

A remarkably simple example of a soluble bounce is the linear potential. This is the basis for our discussion that builds on the work of Duncan and Jensen (DJ) [22] in which two linear segments are combined into a triangular potential barrier. The shooting is transformed into an algebraic problem that is solved analytically in D = 4. This approximation was studied in Ref. [23] for single field and Ref. [24] for multifield potentials. Another combination of two segments, one with a linear and other with a quartic potential was considered in [25]. The analytical continuation of the triangular solution from Euclidean to Minkowski space was developed in Ref. [26].

Finding the Euclidean action becomes harder when an arbitrary number of fields is considered. As shown recently [27], the bounce still keeps the O(D) invariance, see also [28]. Nevertheless, finding the path in field space and computing the bounce with multifield potentials is significantly more challenging. The main difficulty with the usual shooting approach is finding the fine-tuned initial field value in the multidimensional field space, especially close to the thin wall limit, and integrating the system of coupled differential field equations.

alessio.maiezza@irb.hr

^{*}miha.nemevsek@ijs.si

Published by the American Physical Society under the terms of the Creative Commons Attribution 4.0 International license. Further distribution of this work must maintain attribution to the author(s) and the published article's title, journal citation, and DOI. Funded by SCOAP³.

There exist numerous approaches to the problem of multifield tunneling. These include an improved action method that converts the saddle point into a minimum [29], numerical functional minimization [30], path deformation and shooting [31,32], frictionless dimensional continuation [33,34], semianalytical techniques [35], multiple shooting [36], tunneling potential [37], and numerically solving coupled partial differential equations with variable coefficients [38].

In this work, we propose a new approach to obtain the bounce solution that is based on a generalization of the DJ calculation, namely gluing an arbitrary number of linear segments into a polygonal potential and solving the resulting system for any D and any number of fields. By increasing the number of segments, one can approximate any potential that admits a bounce solution, with an arbitrary precision, and thereby obtain the relevant action. The polygonal method enables one to work out bounces within nonanalytic potentials, even when the usual approaches may have issues with stability.

In Sec. II, we review the basics of vacuum tunneling, introduce the polygonal method, and construct the single field bounce solution. We discuss how this approach is employed in Sec. III, where the relative convergence is evaluated on selected problems and contact is made with the existing tools. In Sec. IV, we show how these bounce solutions are used in the calculation of the decay rate prefactor from one-loop quantum fluctuations. In Sec. V, we extend the method beyond the linear approximation and pave the way for Sec. VI, where the multifield case is developed. We conclude with an outlook in Sec. VII and leave details to the Appendixes: dimensions other than D = 3, 4 are covered in Appendix A, the two segment calculation is expanded in Appendix B, and further details on root finding can be found in Appendix C.

II. SINGLE FIELD POLYGONAL BOUNCES

A. Bounce redux

Let us recall the basic features of vacuum transitions in field theory. We consider a single real scalar field φ in *D* dimensions, subject to an arbitrary potential $V(\varphi)$ with nondegenerate minima, shown on the left of Fig. 1.

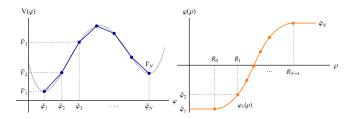


FIG. 1. Left: Linearly offset quartic potential in gray and the polygonal approximation with N = 7 in blue. Right: The bounce field configuration corresponding to the potential on the left, computed with the polygonal bounce approximation.

The probability of tunneling from one ground state to another is proportional to the Euclidean action S_D . We assume the *D*-dimensional solution to be O(D) symmetric [5] for any number of fields [27]

$$S_D = \frac{2\pi^{\frac{D}{2}}}{\Gamma(\frac{D}{2})} \int_0^\infty \rho^{D-1} \mathrm{d}\rho \left(\frac{1}{2} \sum_i \dot{\varphi}_i^2 + V(\varphi_i)\right), \quad (1)$$

where $\rho^2 = t^2 + \sum x_i^2$ is the Euclidean radius that sets the size of the bubble.

The bounce is an instanton solution of the Euler-Lagrange equation that interpolates between the minima of V and therefore obeys the appropriate boundary conditions

$$\begin{split} \ddot{\varphi}_i + \frac{D-1}{\rho} \dot{\varphi}_i &= d_i V, \\ \varphi_i(0) &= \varphi_{i0}, \qquad \varphi_i(\infty) = \tilde{\varphi}_{iN}, \qquad \dot{\varphi}_i(0, \infty) = 0, \quad (2) \end{split}$$

where $d_i V$ is the derivative of V with respect to φ_i . The field starts at φ_{i0} with zero velocity and rolls down to a stop in the false vacuum $\tilde{\varphi}_{iN}$ at $\rho = \infty$.

The usual shooting procedure involves numerically integrating the bounce (2) and varying φ_{i0} until the boundary conditions are met. In this procedure, care should be taken when numerically evaluating $\rho \rightarrow 0$ or ∞ . Conversely, notions of zero and infinity are not relevant for polygonal bounces below.

B. Polygonal bounces

In this work, we introduce the polygonal bounce (PB) by generalizing the approach of Ref. [22]. Instead of the generic potential with two minima, let $V(\varphi)$ be approximated by a polygonal piecewise linear approximation, as shown in Fig. 1.

Let us first develop the idea for the single field case, dropping the field index *i* and introducing the segment index for the field values $\tilde{\varphi}_s, s = 1, ..., N$, such that the two minima reside at $\tilde{\varphi}_{1,N}$. The values of the potential are $\tilde{V}_s = V(\tilde{\varphi}_s)$, and the linear segments are

$$V_{s}(\varphi) = \underbrace{\left(\frac{\tilde{V}_{s+1} - \tilde{V}_{s}}{\tilde{\varphi}_{s+1} - \tilde{\varphi}_{s}}\right)}_{8a_{s}}(\varphi - \tilde{\varphi}_{s}) + \tilde{V}_{s} - \tilde{V}_{N}.$$
 (3)

For linear V_s , the exact solution of (2) on the section s is

$$\varphi_s(\rho) = v_s + \frac{4}{D}a_s\rho^2 + \frac{2}{D-2}\frac{b_s}{\rho^{D-2}},$$
 (4)

with D > 2. Two dimensions require minor modifications derived in Appendix A. Because we are dealing with a finite number of segments, the solution either:

(a) starts from φ_0 at $\rho = 0$ with $\dot{\varphi}_1 = 0$, which gives

$$v_1 = \varphi_0, \qquad b_1 = 0,$$
 (5)

(b) waits at $\tilde{\varphi}_1$ until $\rho = R_0$, which translates into

$$v_1 = \tilde{\varphi}_1 - \frac{4}{D-2}a_1R_0^2, \qquad b_1 = \frac{4}{D}a_1R_0^D.$$
 (6)

Regardless of the initial condition, the field in the final section φ_{N-1} stops in the second minimum $\tilde{\varphi}_N$ at some final radius R_{N-1} such that

$$v_{N-1} = \tilde{\varphi}_N - \frac{4}{D-2} a_{N-1} R_{N-1}^2, \qquad (7)$$

$$b_{N-1} = \frac{4}{D} a_{N-1} R^D_{N-1}, \tag{8}$$

where $a_0 = a_N = 0$, because the first derivatives are zero in the minima. Thus, there is no issue with the $\rho \rightarrow 0$ limit; in case a, the singularity of the friction term is regulated by $b_1 = 0$, while in the case b, there is no singularity to start with, and R_0 is nonzero. Similarly, the role of $\rho \rightarrow \infty$ is taken over by the final radius R_{N-1} that is finite and numerically under control; see Appendix C for details.

The total Euclidean action of the bounce is then a sum of linear parts

$$S_D = \mathcal{T}_D + \mathcal{V}_D,\tag{9}$$

with the integrated kinetic and potential pieces

$$\mathcal{T}_{>2} = \frac{2\pi^{\frac{D}{2}}}{\Gamma(\frac{D}{2})} \sum_{s=0}^{N-1} \left[\rho^2 \left(\frac{32a_s^2 \rho^D}{D^2(D+2)} - \frac{8}{D} a_s b_s - \frac{2b_s^2}{\rho^D(D-2)} \right) \right]_{R_{s-1}}^{R_s}, \quad (10)$$

$$\mathcal{V}_{>2} = \frac{2\pi^{\frac{D}{2}}}{\Gamma(\frac{D}{2})} \sum_{s=0}^{N-1} \left[\frac{\rho^{D}}{D} \left(8a_{s}(v_{s} - \tilde{\varphi}_{s}) + \tilde{V}_{s} - \tilde{V}_{N} \right) + \rho^{2} \left(\frac{32a_{s}^{2}\rho^{D}}{D(D+2)} + \frac{8a_{s}b_{s}}{D-2} \right) \right]_{R_{s-1}}^{R_{s}},$$
(11)

which is valid for both instances, a and b, with the understanding that $R_{-1} = 0$ and in case a $R_0 = 0$. To determine the action above, the field segments $\varphi_s(\rho)$ of the bounce need to be computed. To this end, a segmentation of $\{\tilde{\varphi}_s\}$ is set up, such that, given the $V(\tilde{\varphi}_s)$, the a_s parameters are fixed by (3). We shall return to the choice of segmentation procedure in Sec. III A below. What remains to be calculated are the v_s , b_s , and the unknown radii R_s , s = 0, ..., N - 1.

We now demonstrate that solving the PB is a single variable problem; i.e., once the initial radius is known, the entire solution is determined. The free parameters are fixed by matching conditions required to glue neighboring linear bounces into a single smooth solution, as in Fig. 1. There are three conditions, two for the field value $\varphi_s(R_s) = \tilde{\varphi}_{s+1} = \varphi_{s+1}(R_s)$ to match onto the initial segmentation at R_s and another one for the derivative $\dot{\varphi}_s(R_s) = \dot{\varphi}_{s+1}(R_s)$,

$$v_s + \frac{4}{D}a_s R_s^2 + \frac{2}{D-2}\frac{b_s}{R_s^{D-2}} = \tilde{\varphi}_{s+1}, \qquad (12)$$

$$v_{s+1} + \frac{4}{D}a_{s+1}R_s^2 + \frac{2}{D-2}\frac{b_{s+1}}{R_s^{D-2}} = \tilde{\varphi}_{s+1}, \qquad (13)$$

$$\frac{4}{D}(a_{s+1}-a_s)R_s^D+b_s-b_{s+1}=0.$$
 (14)

These three conditions per segment precisely determine the unknown v_s , b_s , and R_s . Therefore, one can increase the number of sections at will without introducing additional free parameters.

The two-segment N = 3 problem can be solved analytically in some instances, as shown in Appendix B. With more segmentation points, one can transform the system into a single variable problem that can be solved numerically. For some particular D, further simplifications are possible.

Let us derive the recursion relations for $R_s(v_s, b_s)$ such that they can be computed numerically. We first derive v_s and b_s by subtracting (12) from (13) and using (14):

$$v_s = v_1 - \frac{4}{D-2} \sum_{\sigma=1}^{s-1} (a_{\sigma+1} - a_{\sigma}) R_{\sigma}^2, \qquad (15)$$

$$b_s = b_1 + \frac{4}{D} \sum_{\sigma=1}^{s-1} (a_{\sigma+1} - a_{\sigma}) R_{\sigma}^D.$$
(16)

The individual radii can be solved directly from (12),

$$a_s R_s^D - \frac{D}{4} \delta_s R_s^{D-2} + \frac{D}{2(D-2)} b_s = 0, \qquad (17)$$

with $\delta_s = \tilde{\varphi}_{s+1} - v_s$. The resulting equation (17) is a fewnomial with simple closed form solutions

$$D = 3: \ 2R_s = \frac{1}{\sqrt{a_s}} \left(\frac{\delta_s}{\xi} + \xi \right), \tag{18}$$

$$\xi^3 = \sqrt{36a_s b_s^2 - \delta_s^3} - 6\sqrt{a_s} b_s, \tag{19}$$

$$D = 4: 2R_s^2 = \frac{1}{a_s} \left(\delta_s + \sqrt{\delta_s^2 - 4a_s b_s} \right).$$
(20)

The radii corresponding to D = 2, 6, 8 can be found in Eqs. (A7)–(A9). This concludes the analytical setup of the PB construction.

1. Derrick's theorem for piecewise actions

A well-known result due to Derrick [39] is the relation between the integrated kinetic and potential parts in (10) and (11).

We will use this theorem to find the PB solution and to test the goodness of the approximation, so let us recall its essential point. For the action to remain minimal upon rescaling the argument of the solution to $\varphi(\rho/\lambda)$, the following identity has to hold:

$$S_D^{(\lambda)} = \lambda^{D-2} \mathcal{T} + \lambda^D \mathcal{V}, \frac{dS_D^{(\lambda)}}{d\lambda}\Big|_{\lambda=1} = 0 \Rightarrow \qquad (21)$$

$$(D-2)\mathcal{T} + D\mathcal{V} = 0. \tag{22}$$

For piecewise actions, such as the PB under consideration, the above identity is modified because (9) becomes a sum of finite integration intervals. While rescaling $\rho \rightarrow \rho/\lambda$ has no effect on integration limits in the continuous limit, rescaling the finite intervals $R_s \rightarrow R_s/\lambda$ in (9) introduces a manifest λ dependence. As a result,

$$S_{D,PB}^{(\lambda)} = \sum_{s} (\lambda^{D-2} \mathcal{T}_{s}^{(\lambda)} + \lambda^{D} \mathcal{V}_{s}^{(\lambda)}), \qquad (23)$$

$$\mathcal{T}_{s}^{(\lambda)} \propto \int_{\frac{R_{s}}{\lambda}}^{\frac{R_{s}}{\lambda}} \rho^{D-1} \mathrm{d}\rho \dot{\varphi}_{s}^{2}, \qquad (24)$$

and similarly for $\mathcal{V}_s^{(\lambda)}$. Imposing the vanishing derivative of the polygonal $S_{D,PB}^{(\lambda)}$ over λ , one obtains a complicated finite version of the identity in (21), modifying the relation between $\mathcal{T}_s^{(\lambda)}$ and $\mathcal{V}_s^{(\lambda)}$. However, with a sufficiently large number of segments, the relation (21) with $\mathcal{T} \to \sum_s \mathcal{T}_s^{(\lambda)}$ and $\mathcal{V} \to \sum_s \mathcal{V}_s^{(\lambda)}$ is quickly recovered.

At the same time, one can use the continuous version of (21) with the input potential (not the polygonal approximation) to verify the goodness of the polygonal solution. This is shown on the right side of Fig. 11 in Appendix C, where about a permille level is achieved with N = 400 segments.

III. EVALUATING POLYGONAL BOUNCES

A. Implementation

1. Overview

. Let us turn to the implementation of the PB method. In the work of Ref. [22], the bounce equations were cast into an algebraic system and solved in a closed form. The approach followed here instead is to recursively compute the bounce parameters and solve a single boundary condition equation.

The boundary equation is obtained by combining (7) with (15) and setting s = N - 1, which leads to

$$\sum_{\sigma=0}^{N-1} (a_{\sigma+1} - a_{\sigma}) R_{\sigma}^{D} = 0,$$
 (25)

valid for all *D*. Because the R_s are already solved for, the final condition for v_{N-1} holds automatically. Alternatively, one can use the relation in (21) with the polygonal potential and look for the solution of

$$\lambda = \sqrt{\frac{(2-D)T}{D\mathcal{V}}} = 1.$$
 (26)

In order to solve the boundary equation, either (25) or (26), one has to find the initial radius R_s from which the subsequent v_s , b_s , R_s are computed recursively until the boundary condition is satisfied. This is the algebraic analog of the shooting method used to solve (2) directly.

Adding more segmentation points improves the accuracy of the approximation but does not exponentially increase the computational burden, timing scales linearly with N.

2. Segmentation

To set up the polygonal potential approximation, one chooses a set of field values $\{\tilde{\varphi}_s\}$ that interpolate between the positions between which the tunneling happens, as exemplified in Fig. 1. Throughout this work, we assume the original potential $V(\varphi)$ to be nonpathological in the sense that it admits at least one bounce solution between these two values.¹

To describe an arbitrary potential, enough segments should be taken to capture all the nonlinearities with desired precision. In addition, the action converges faster if the segmentation is tailored to a specific potential, i.e., if the density of points increases close to the extrema. This geometrical insight is a particular feature of the polygonal approach and allows for intuitive understanding of the problem prior to the actual calculation of the bounce.

For a sufficiently large N, the specific choice of coverage is not relevant; the naive uniform distribution reproduces any reasonable potential when $N \rightarrow \infty$ and converges smoothly to the final value. In this limit, the resolution of $\Delta \tilde{\varphi}_s$ is small enough such that φ_0 always falls above $\tilde{\varphi}_1$ and only case a persists. This is to be expected because such

¹The polygonal approach can also be applied to unbounded potentials with a local minimum at $\tilde{\varphi}_N$. In such an instance, case b does not exist, since the field cannot wait at the true minimum. Instead, the choice of the exit point, i.e., $\tilde{\varphi}_1$, must be deep enough for the field, starting from φ_0 , to roll down to the false minimum.

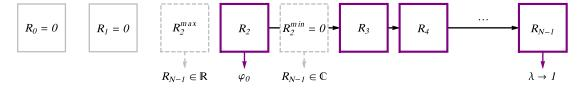


FIG. 2. Schematic overview of finding the PB. The segment with the solution (in this example s = 2 and $R_{in} = R_2$) can be found by evaluating the PB on the boundaries of $R_2^{\min} = 0$ and R_2^{\max} and checking that the imaginary part of the final radius R_{N-1} becomes nonzero. Finally, the solution of R_2 is found such that the scaling parameter $\lambda \to 1$.

a limit is equivalent to the original problem in (2) where $R_0 \rightarrow 0$ and only φ_0 matters.

3. Computing the initial bounce radius

With a given segmentation at hand one has to find the initial radius R_{in} that solves the boundary equation. Actually, the task can be simplified by *a priori* isolating the field segment on which the solution exists.

One can see from the right panel of Fig. 1 that the list of Euclidean radii $\{R_s\}$, must be real, positive, and growing (the true minimum is on the left by convention). On the other hand, Eq. (25) contains a number of nested roots and becomes progressively nonlinear as N grows and generically admits complex solutions for the radii.

Let us demonstrate that the final radius R_{N-1} becomes imaginary as R_{in} is varied across the true solution. This can be understood by noticing that the discriminant $\delta_{N-1}^2 - 4a_{N-1}b_{N-1}$ in (20) vanishes due to the boundary conditions in (7), likewise for D = 3. Thus, when one expands the discriminant around the true solution, only the linear term remains, which will flip the sign of the discriminant and thereby the imaginary part of the final radius appears, as seen in the left panel of Fig. 11 and shown schematically in Fig. 2.

Furthermore, note that in both cases a and b one only needs to solve for $R_{\rm in}$, from which the initial field value φ_0 can be determined. In case b, this is merely the position of the minimum $\varphi_0 = \tilde{\varphi}_1$, while in case a, it is obtained from $R_{\rm in}$ and (12),

$$\varphi_0 = \tilde{\varphi}_{\text{in}+1} - \frac{4}{D} a_{\text{in}} R_{\text{in}}^2.$$
(27)

From here, one can infer the interval for $R_{in} \in [0, R_{in}^{max}]$ by setting φ_0 to the lower and upper boundary of the segment in (27). The way to find the segment with the solution *a priori* is therefore to evaluate the final radius from these two limiting R_{in} and to check if it becomes imaginary, as illustrated in Fig. 2.

Once the segment containing the solution has been found, one can proceed to solve the polygonal bounce by solving either (25) or (26). Another approach is to take advantage of the fact that the bounce solution depends solely on R_{in} . This is a dimensional parameter, which can therefore be rescaled by the optimal amount computed from (26), which essentially aims to minimize the action. For example, one may begin with R_{in}^{max} ; compute the corresponding λ , which in general will be different from 1; and proceed by iteration from $R_{in} = \lambda R_{in}^{max}$. This procedure converges in a few iterations to a permille level. Alternatively, one can solve (26) with standard root finding algorithms.

By increasing the number of segments, the initial radius (e.g., R_0 in case b) decreases until $R_{in} = 0$, when the domain of the solution disappears and one has to switch to the next segment. This agrees with (2), as does the fact that the final radius R_{N-1} grows steadily to infinity when $N \rightarrow \infty$; see Fig. 12.

B. Examples, convergence, and comparisons

1. Linearly displaced quadratic potential

The linearly displaced quadratic potential is the benchmark potential to test the PB method. It is defined as in the work of Coleman [2],

$$V(\varphi) = \frac{\lambda}{8}(\varphi^2 - v^2)^2 + \varepsilon \left(\frac{\varphi - v}{2v}\right), \qquad (28)$$

and shown in the left panel of Fig. 1. For convenient numerical evaluation, we set $\lambda = 0.25$, v = 1; other points in parameter space can be obtained by rescaling [13]. For such a choice of parameters, varying ε from 0.01 to 0.08 covers all the regions of interest, starting from the thin wall regime of small ε , going to well-separated minima until the second minimum disappears.

We now apply the PB method to the potential in (28), employing the homogeneous segmentation for simplicity. The first results are the φ_0 and R_0 that attempt to solve (25). The solution for R_0 varies with N; therefore, we show the behavior of $R_0^{(N)}/R_0^{(3)}$ in Fig. 3, where $R_0^{(N)}$ is the initial radius corresponding to some fixed N. For any choice of ε , the R_0 decreases with N and eventually drops to zero, as seen in Fig. 3. At this point, one has to switch from b to a.²

²This is true in general when N is sufficiently large. The reverse transition from a) to b) is also possible when N is small enough and a particular segmentation is chosen. This happens for $\varepsilon = 0.07$ in D = 4 shown on the right panel of Fig. 3.

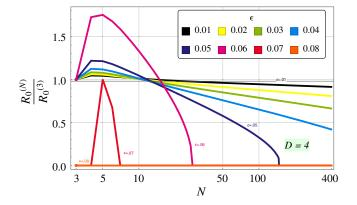


FIG. 3. The initial radius $R_0^{(N)}$ of case b and D = 4 for the uniform segmentation with N points, normalized to the minimal N = 3 setup. Similar behavior appears for D = 3. Different lines correspond to the range of ε which controls the separation between the minima in (28); see the text for details.

The smaller ε is, the closer one goes toward the thin wall regime, where the field needs to wait close to the minimum. This means R_0 remains sizeable for higher values of N and one needs to introduce many segments for R_0 to reach zero, as clear from Fig. 3. On the other hand, the transition from b to a happens faster when ε increases. Finally, when ε is large enough, the transition eventually disappears, and we are left with case a right from the start at N = 3.

The number of dimensions also has an impact on the transition from b to a, as seen in Fig. 3. Keeping ε fixed, the transition in D = 4 occurs for higher N with respect to D = 3. This is expected because the damping term in (2) is proportional to D and thus becomes more important in higher dimensions.

The final step after obtaining R_0 or φ_0 is to compute the main object of interest: the Euclidean action S_D in (9) that sets the bubble nucleation rate. Figure 4 shows the main point of this work: the convergence of $S_D^{(N)}$, the action for N segments with D = 4 (the results are basically the same for D = 3). The $S_D^{(N)}$ is normalized to the large N = 400 value in order to ease the comparison between different ε .

In the limit of $\varepsilon \simeq 0$, one ends up in the thin wall regime, and therefore N = 3 has to produce the correct result of Ref. [22], in agreement with the inset of Fig. 4. With increasing ε , the potential in (28) will eventually lose the second minimum. For any potential close to this threshold, the resolution of the homogeneous segmentation has to be precise enough to describe the local maximum; otherwise, the solution cannot exist *a priori*. This is precisely what happens in Fig. 4 for $\varepsilon = 0.08$; the N = 4 segmentation is too rough to possess an intermediate maximum. In general, the approximation worsens for $4 \le N < O(10)$, which is an artifact of the assumed uniform segmentation. Conversely, for higher N, the action starts to converge rapidly, and the rate is faster in case b for smaller ε , where the shooting method instead becomes increasingly unstable.

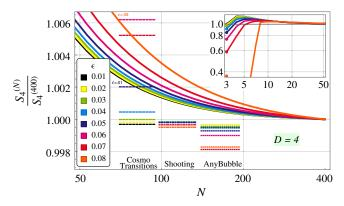


FIG. 4. The bounce action $S_D^{(N)}$ normalized to the maximal N = 400 uniform segmentation with D = 4. The solid lines show the PB method for different ε that defines the input potential. The inset shows the same, for a smaller number of segments. The dotted lines show the comparison to other methods and tools; see the text for details.

The initial approximations with small N, shown in the inset, are already quite close to the end result and are valid at about 10% level. It is clear that the N = 3 segmentation always *underestimates* the action and this simple approximation becomes progressively better as ε decreases. On the other hand, as N increases, the method starts to *overestimate* the bounce and converges to the final result from above. Even for moderate N = 10, the accuracy of the estimation is below 10% and goes below the permille level when N = 200. The convergence is slightly faster for N = 3; moreover, the rate of convergence can be improved by choosing an appropriate segmentation.

To compare the PB method to existing methods, we show the results of other approaches in Fig. 4. The other three calculations are the usual shooting method of Eq. (2) and the out-of-the-box results from the COSMOTRANSITIONS [32] and ANYBUBBLE [36] packages. Note that in these examples all the methods agree within a few permille level.

2. Biquartic potential

The biquartic potential is another example of a simple but nontrivial exact solution [25] that glues two quartic field functions. Since the biquartic bounce is computed analytically, it can serve as an additional test of the polygonal method.

The biquartic potential is parametrized by ε_{ϕ^4} representing the gap in the potential difference, which varies from the thin to thick wall regime, as shown in Fig. 5. The presence of the cusp creates issues for standard approaches based on the shooting method, due to the nondifferentiable potential. On the other hand, the polygonal method turns out to be quite robust, and the solution can always be found. Nevertheless, for smooth convergence, it is convenient to employ a biuniform segmentation on both sides of the cusp.

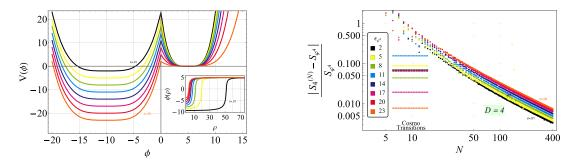


FIG. 5. Left: The biquartic potential with the bounce field solution in the inset. Right: The PB action normalized to the exact value (see the text for details).

The resulting bounce action is shown on the right of Fig. 5 and goes below percent level accuracy with O(100) field segments. The dashed lines also provide the comparison to COSMOTRANSITIONS.³

3. Other potentials and additional minima

We also tested the PB approach on the potential in (28), corrected with the logarithmic field dependence. With such a deformed potential, the calculation proceeds exactly as before, and the polygonal approximation works as expected.

The method was successfully applied on examples with further intermediate local minima. Such a situation may arise when more fields are involved and a particular path in field space is chosen. The prototype of N = 5 with two triangles and a single additional minimum can be considered as the minimal setup illustrating such situations. As long as the bounce exists, i.e., if the intermediate minimum is not too deep, Eq. (25) gives a consistent real solution.

IV. QUANTUM FLUCTUATIONS WITH POLYGONAL BOUNCES

The simplicity of the semiclassical polygonal solution can be exploited also for computing the quantum corrections, i.e., the prefactor of the decay rate, originally derived in Ref. [3]. A number of studies on the prefactor proposed different numerical methods in D = 3 [40,41] and D = 4[42,43], and recent progress has been made on precision calculations in presence of gauge interactions [44], scale invariant instantons, and extended gauge theories [45]. On the other hand, not many explicit analytical results on the prefactor are available, with a notable exception of the thin wall limit [46]. The total decay rate at one loop is

$$\Gamma = \left(\frac{S_4}{2\pi}\right)^2 \left| \frac{\det'(-\partial^2 + V''(\varphi(\rho)))}{\det(-\partial^2 + V''(\varphi_-))} \right|^{-1/2} e^{-S_4 - \delta_4}, \quad (29)$$

where S_4 is the semiclassical action computed from the bounce solution $\varphi(\rho)$ and det' is the determinant of the fluctuation operator, i.e., the product of its eigenvalues, with zeros removed. Finally, δ_4 is the perturbative one-loop counterterm of the action that absorbs the renormalization infinities.

In computing the determinant, we follow the work of Dunne [43], where the fluctuation operator O, i.e., the second variation of the action, is decomposed in a multipole expansion due to the O(4) symmetry,

$$\mathcal{O}_{l} = -\frac{d^{2}}{d\rho^{2}} - \frac{3}{\rho}\frac{d}{d\rho} + \frac{l(l+1)}{\rho^{2}} + V''(\rho) + 1, \quad (30)$$

$$V''(\rho) = -3\varphi(\rho) + \frac{3\alpha}{2}\varphi^2(\rho), \qquad (31)$$

where $V''(\rho)$ is the rewritten form of (28) with the removed asymptotic value of 1, such that for the fluctuations around the true vacuum $V''(\tilde{\varphi}_1) = 0$.

Instead of computing all the eigenfunctions $\psi_l(\rho)$ of \mathcal{O}_l and summing the corresponding eigenvalues, it is convenient to use the Gel'fand-Yaglom theorem [47] that relates the ratio of determinants to the value of the ratio of eigenfunctions evaluated at infinite Euclidean time

$$\frac{\det \mathcal{O}_l}{\det \mathcal{O}_l^{\text{free}}} = \mathcal{R}_l(\rho = \infty)^{(l+1)^2}, \quad \mathcal{R}_l(\rho) = \frac{\psi_l(\rho)}{\psi_l^{\text{free}}(\rho)}.$$
 (32)

The calculation of the prefactor splits in two parts: the low-*l* region up to an arbitrary $l \leq L \simeq \mathcal{O}(10)$ and the high*l* region, going to infinity. In the low-*l* part, the ratio of determinants \mathcal{R}_l is computed by solving the partial differential equation for \mathcal{R}_l because the solutions ψ_l^{free} for the fluctuations around the true vacuum are known Bessel functions $\psi_l^{\text{free}} = I_{l+1}(\rho)/\rho$.

³We were unable to recover the value of the action by using COSMOTRANSITIONS out of the box. Instead, we extrapolated the field bounce solution to manually compute the action shown on Fig. 5. Still, this procedure failed for lower values of ε_{q^4} closer to the thin wall regime. Moreover, computing the bounce using ANYBUBBLE was not possible for any value of ε_{q^4} .

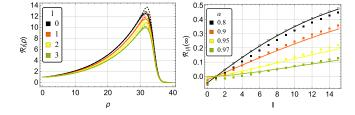


FIG. 6. The ratio of determinants \mathcal{R}_l for a given multipole. Left: The ρ dependence of \mathcal{R}_l is shown for the shooting method in solid lines and the PB method with N = 3 (N = 50) is shown with dotted(dashed) lines. Right: The ratio at $\rho \to \infty$ with solid (empty) squares denoting the N = 3 (N = 50) PB approximation, while the solid line connects the results from the shooting procedure.

The bounce solution $\varphi(\rho)$ determines the shape of $V''(\rho)$, and in the low-*l* regime, the contribution to the decay rate is finite and proportional to the sum of the log of all the ratios of determinants:

$$-\ln\Gamma_{\rm lo} = \frac{1}{2} \sum_{l=0}^{L} (l+1)^2 \ln |\mathcal{R}_l(\infty)|.$$
(33)

On the other hand, when $l > L \gg 1$, one can solve for the \mathcal{R}_l using the Wentzel-Kramers-Brillouin approximation [43], which is regularized with the proper counterterms in δ_4 (with optional higher orders [48] for faster convergence). This high-*l* part of the rate, i.e., $-\ln\Gamma_{\rm hi}$, is

$$-\frac{(L+1)(L+2)}{8}\mathcal{I}_1 + \frac{\ln L}{16}\mathcal{I}_2 - \frac{\mathcal{I}_2 + \mathcal{I}_3}{16}, \quad (34)$$

with the three relevant integrals given by

$$\mathcal{I}_1 = \int_0^\infty \mathrm{d}\rho \rho V''(\rho), \qquad (35)$$

$$\mathcal{I}_{2} = \int_{0}^{\infty} \mathrm{d}\rho \rho^{3} V''(V'' + 2), \qquad (36)$$

$$\mathcal{I}_{3} = \int_{0}^{\infty} \mathrm{d}\rho \rho^{3} V''(V''+2) \ln \frac{\rho}{2}. \tag{37}$$

These integrals are straightforward to compute analytically, and the total prefactor contribution is the sum of the lowand high-l pieces.

The crucial component in computing \mathcal{R}_l is of course the semiclassical bounce solution. In Fig. 6, we show the resulting \mathcal{R}_l using the precise numerical shooting solutions and the PB approximation with the minimal N = 3 and the more precise N = 50.

The values at infinity $\mathcal{R}_l(\infty)$ agree with the expectation of a single negative eigenvalue for l = 0, four-fold degenerate zero for l = 1, and the rest of $l \ge 2$ being positive. This is true for the precise shooting procedure; however, the N = 3 PB bounce produces a number of negative

TABLE I. The total prefactor contribution at one loop, computed using the numerical shooting procedure and compared with the polygonal method with N = 3, 10, 50, and 100 segmentation points. The rate is normalized to $(1 - \alpha)^3$ and agrees with the analytical thin wall limit result [46] that gives $9/32(1 - 2\pi/(9\sqrt{3})) \sim 0.17$.

α	Shooting	N = 3	N = 10	N = 50	N = 100
0.8	0.36	0.30	0.31	0.31	0.30
0.9	0.30	0.24	0.27	0.27	0.28
0.95	0.24	0.20	0.22	0.23	0.23
0.97	0.22	0.18	0.20	0.21	0.21

eigenvalues, while for N = 50, the correct spectrum is recovered. This happens because the semiclassical solution is not approximating the exact potential with sufficient precision; the proof for one negative and multiple zero eigenvalues [49] (and the entire calculation of the fluctuations) relies on the fact that the semiclassical action is extremized. Nevertheless, blithely summing the absolute values of $\mathcal{R}_l(\infty)$ gives a rather precise (and very simple) estimate of the decay rate prefactor, as seen in Table I.

The crude N = 3 approximation fails when $\alpha \ll 1$; however, it works well in the thin wall limit when $\alpha \rightarrow 1$ and all of the approaches coincide, as shown on the right panel of Fig. 6.

V. EXTENDING POLYGONAL BOUNCES

In this section, we develop a general procedure of including nonlinear corrections to the PB. This is done by setting up a systematic procedure based on the Taylor expansion of the potential and then building the new bounce solution perturbatively on the PB ansatz.

Higher order corrections describe nonlinear features that are not there in the leading approximation, for example around the extrema of V where the linear part of the potential vanishes. Although the PB solution is formally exact when $N \rightarrow \infty$, the nonlinear corrections may enhance the convergence of the action, depending on the type of the potential and the order to which we correct.

A. Generalities

Consider the complete bounce solution expanded around the PB, $\varphi = \varphi_{PB} + \xi$, such that the correction to the potential is evaluated on the PB background and the bounce equation becomes

$$\ddot{\varphi} + \frac{D-1}{\rho}\dot{\varphi} = 8(a+\alpha) + \delta dV(\varphi_{PB}(\rho)), \quad (38)$$

$$\ddot{\xi} + \frac{D-1}{\rho}\dot{\xi} = 8\alpha + \delta dV(\rho), \tag{39}$$

$$\delta dV = dV(\varphi_{PB}(\rho)) - 8(a+\alpha), \tag{40}$$

where α is an arbitrary linear part. The bounce correction ξ is then given by

$$\xi = \nu + \frac{2}{D - 2} \frac{\beta}{\rho^{D - 2}} + \frac{4}{D} \alpha \rho^2 + \mathcal{I}(\rho), \qquad (41)$$

$$\mathcal{I}(\rho) = \int_{\rho_0}^{\rho} dy y^{1-D} \int_{\rho_1}^{y} dx x^{D-1} \delta dV(x).$$
(42)

Evaluating the above integral \mathcal{I} for an arbitrary δdV and computing the unknown parameters of ξ is involved and basically equivalent to the numerical integration of (2). However, a systematic expansion of the potential and linearization simplify this approach considerably.

B. Perturbation

On a given segment, the potential can be expanded in Taylor series around $\tilde{\varphi}_s$,

$$\tilde{V}_s - \tilde{V}_N + \partial \tilde{V}_s(\varphi_s - \tilde{\varphi}_s) + \frac{\partial^2 \tilde{V}_s}{2}(\varphi_s - \tilde{\varphi}_s)^2 + \dots, \quad (43)$$

where the constants ∂V_s , $\partial^2 V_s$,... are determined by matching the values and (higher) derivatives of *V*. When *N* increases, the segmentation becomes arbitrarily dense, and thus the terms beyond the linear one in (43) become progressively negligible.

To illustrate this point, we expand V to second order,

$$\partial \tilde{V}_s = 8(a_s + \alpha_s), \qquad 8\alpha_s = 8a_s - d\tilde{V}_{s+1}, \quad (44)$$

$$\partial^2 \tilde{V}_s = \frac{d\tilde{V}_{s+1} - \partial\tilde{V}_s}{\tilde{\varphi}_{s+1} - \tilde{\varphi}_s} = \frac{d\tilde{V}_{s+1} - 8(a_s + \alpha_s)}{\tilde{\varphi}_{s+1} - \tilde{\varphi}_s}, \quad (45)$$

where $d\tilde{V}_s$ stands for the derivative of the original potential evaluated at $\tilde{\varphi}_s$. This is the additional information required from the original potential in order to get to the next-toleading order. The α_s coefficients are thereby fixed, and the inclusion of the quadratic correction improves the fit of the potential near the extrema, as seen from Fig. 7. Moreover,

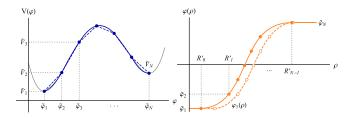


FIG. 7. Left: The linearly offset quartic potential in gray, the linear polygonal approximation with N = 7 in dashed blue, and the second order quadratic correction in solid blue. Right: The field solution in the PB approximation in dashed and the second order improved solution in solid orange.

with a large N, one has $\alpha_s \ll a_s$ as is clear from (44), which is consistent with the assumption of perturbativity.

With this approximation of the potential, the nonhomogeneous part of the correction is

$$\mathcal{I}_{s} = \int_{\rho_{0}}^{\rho} \mathrm{d}y y^{1-D} \int_{\rho_{1}}^{y} \mathrm{d}x x^{D-1} \partial^{2} \tilde{V}_{s}(\varphi_{PBs} - \tilde{\varphi}_{s}), \quad (46)$$

which can be evaluated for D = 3, 4,

$$\mathcal{I}_{s}^{D=3} = \partial^{2} \tilde{V}_{s} \left(\frac{v_{s} - \tilde{\varphi}_{s}}{6} \rho^{2} + b_{s} \rho + \frac{a_{s}}{15} \rho^{4} \right), \quad (47)$$

$$\mathcal{I}_s^{D=4} = \partial^2 \tilde{V}_s \left(\frac{v_s - \tilde{\varphi}_s}{8} \rho^2 + \frac{b_s}{2} \ln \rho + \frac{a_s}{24} \rho^4 \right), \quad (48)$$

where the arbitrary integration constants ρ_0 , ρ_1 were chosen to simplify the expression for \mathcal{I}_s without loss of generality because they can be absorbed in ν_s , β_s . The remaining task is to compute the unknown coefficients ν_s , β_s and the new matching radii by requiring the solution to be continuous and differentiable as in the PB case.

Given that φ_{PB} and its matching radii are already close to the actual solution, the new radii have to be close to the previous ones:

$$R_s \to R_s (1+r_s), \qquad r_s \ll 1. \tag{49}$$

Following the same procedure as in the PB construction above, we set up the modified initial, final, and matching conditions for the correction ξ . These conditions are then perturbatively linearized in r_s to get the recursion relations for the parameters

$$\nu_{s} = \nu_{1} - \sum_{\sigma=1}^{s-1} \left(\frac{2}{D-2} \frac{\beta_{\sigma+1} - \beta_{\sigma}}{R_{\sigma}^{D-2}} + \frac{4}{D} (\alpha_{\sigma+1} - \alpha_{\sigma}) R_{\sigma}^{2} + \mathcal{I}_{\sigma+1} - \mathcal{I}_{\sigma} \right), \quad (50)$$

$$\beta_{s} = \beta_{1} + \sum_{\sigma=1}^{s-1} \left(\frac{4}{D} \left(\alpha_{\sigma+1} - \alpha_{\sigma} \right) + 4r_{\sigma} \left(a_{\sigma+1} - a_{\sigma} \right) + \frac{\dot{\mathcal{I}}_{\sigma+1} \dot{\mathcal{I}}_{\sigma}}{2R_{\sigma}} \right) R_{\sigma}^{D}, \qquad (51)$$

and similarly a linear equation for the radius correction at each segment is

$$r_{s} = \frac{\beta_{s} + \frac{D-2}{2}(\nu_{s} + \mathcal{I}_{s} + \frac{4}{D}\alpha_{s}R_{s}^{2})R_{s}^{D-2}}{(D-2)(b_{s} - \frac{4}{D}\alpha_{s}R_{s}^{D})}.$$
 (52)

Following the same logic as in the PB case above, we compute the initial radius correction r_{in} by solving the linear equation that satisfies the final matching condition. Being a linear equation, this additional step does not

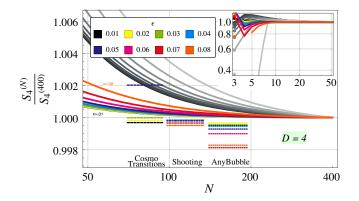


FIG. 8. The bounce action of the improved bounce calculation including the second order correction. The lower colored lines correspond to the corrected action, while the upper gray ones show the leading PB for comparison.

require significant computing time but improves the accuracy of the action and speeds up convergence.

C. Improved action

To understand the effect of second order corrections, we reconsider the usual displaced quartic potential and show the improved action in Fig. 8. The correction significantly improves the approximation of the action by nearly an order of magnitude improvement for any given N and ε . In other words, to achieve the same level of accuracy, one needs to consider half as many segments.

Because the polygonal bounce perturbation requires only solving a linear equation, the computational cost of computing the bounce solution with a given accuracy is reduced significantly. Moreover, the final result of the bounce field configuration is again given in the form of segmented analytical functions, which allows for further manipulation.

VI. MULTIFIELD POLYGONAL BOUNCES

Computing the false vacuum decay rate with multiple scalar fields faces a number of technical difficulties. These are related to the fact that the Euclidean action is not a minimum but a saddle point. In terms of the bounce solution, one has to look for the (fine-tuned) initial condition in the higher-dimensional field space and then integrate the coupled system of differential equations, usually numerically.

Existing approaches to this problem [29–38] address these challenges in various ways. However, the methods where the shooting and path deformation are decoupled in general exhibit oscillatory (and therefore slower) path convergence. Furthermore, multifield shooting approaches scale nonlinearly with the number fields, and most have difficulties with thin wall regimes. Moreover, most methods provide purely numerical output of the bounce field configuration, as well as the Euclidean action.

The PB solution overcomes a number of these shortcomings and provides a framework with the following features:

- (a) The multifield PB field solution remains as simple as in the single field case in (4). It is therefore fast to evaluate numerically and is retained upon iteration. The final result has a closed analytical form, which allows for further manipulation.
- (b) The solution is built iteratively, where a single iteration takes into account the curvature in field space by explicitly solving the ρ dependence and simultaneously deforms the path. This eliminates the oscillatory behavior, and the solution converges quickly, within O(1) iterations; see Fig. 10.
- (c) The method works very well in the thin wall limit, which is usually problematic due to severe fine-tuning. This feature is directly inherited from the single field case and is due to the fact that we are solving for the Euclidean time ρ variable and not in φ space. Of course, the method works equally well (see again Fig. 10) in the thick wall regime; moreover, it is applicable to cuspy and unstable potentials as well as paths with multiple minima.
- (d) Finding the path in field space boils down to a coupled system of ordinary linear equations that scales linearly with the number of fields and number of segments. The procedure converges very close to the final path even with a few O(1) segments. One can switch to more segments in the final step only to ensure sufficient precision in the longitudinal direction, depending on the desired precision of the action.
- (e) It works for any space-time dimensions D > 2 [with D = 2 in the Appendix A]; in particular, it is simple to consider D = 3, 4, which are most relevant for physical applications.

A. Constructing multifield polygonal bounces

Let us describe the generalization of the PB approach to an arbitrary number of scalar fields. The starting point is a single field PB solution $\bar{\varphi}_{is}$ where *i* is the field index $i = 1, ..., n_f$ and s = 1, ..., N is the segment point. The ansatz is obtained from a selection of initial points in the multifield space $\tilde{\varphi}_{is}$, for instance by segmenting a straight line connecting the two minima, as in the left panel of Fig. 9, and computing the corresponding longitudinal PB, seen in the right panel of Fig. 9.

We then consider an expansion around the initial estimate, such that $\varphi_{is}(\rho) = \overline{\varphi}_{is} + \zeta_{is}$. This produces a set of coupled bounce equations for each field direction,

$$\underbrace{\ddot{\varphi}_{is} + \frac{D-1}{\rho}_{8\bar{a}_{is}}}_{8\bar{a}_{is}} + \underbrace{\ddot{\zeta}_{is} + \frac{D-1}{\rho}_{8a_{is}}}_{8a_{is}} = \frac{dV}{d\varphi_i}(\bar{\varphi} + \zeta). \quad (53)$$

The idea here is to look for a solution of the field expansion ζ , which is of the polygonal type,

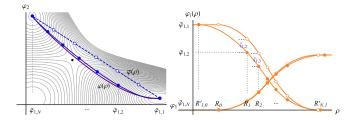


FIG. 9. The PB solution for two fields in D = 4 with N = 7 segment points. Left: Path in field space with the initial straight line ansatz $\bar{\varphi}$ with empty circles and the first iteration of the PB solution in solid blue and full circles; the result from shooting is shown in purple. Right: Iterations of the evolution in Euclidean time for $\varphi_1(\rho)$.

$$\zeta_{is} = v_{is} + \frac{2}{D-2} \frac{b_{is}}{\rho^{D-2}} + \frac{4}{D} a_{is} \rho^2, \tag{54}$$

where a_{is} corresponds to the leading constant expansion of the gradient of the potential around some deformed path, defined by $\tilde{\varphi}_{is} + \tilde{\zeta}_{is}$. This is the main difference in contrast to the single field case; the position in field space is not fixed *a priori*, and one has to allow for the segmentation to move in field space.

The gradient parameters a_{is} can be linearized in terms of the displacement $\tilde{\zeta}_{is}$ with a symmetric average,

$$8a_{is} \simeq \frac{dV}{d\varphi_i} (\tilde{\varphi}_{is} + \tilde{\zeta}_{is}) - 8\bar{a}_{is}, \tag{55}$$

$$\frac{dV}{d\varphi_i} \simeq \frac{d_i \tilde{V}_s + d_i \tilde{V}_{s+1} + d_{ij}^2 \tilde{V}_s \tilde{\zeta}_{js} + d_{ij}^2 \tilde{V}_{s+1} \tilde{\zeta}_{js+1}}{2}.$$
 (56)

It is crucial that the gradient in (56) is expanded beyond the constant leading order up to $\mathcal{O}(\tilde{\zeta})$ that includes the second derivative of the potential. This is needed to properly describe curved paths in field space.

B. Matching

To fix the remaining parameters of the ζ solution in (54), the field has to match onto the deformed path. We choose to match to $\tilde{\zeta}$ at the fixed radii R_s , computed from the initial longitudinal polygonal ansatz. This can be done for all the R_s , except for the initial R_{i0} and final ones R_{iN-1} , which are free parameters for each field direction *i*.

The field values of the ansatz $\bar{\varphi}_{is}$ are continuous from one section to another, while the derivatives may not be. The matching of derivatives at R_s then gives the recursion relation for b_{is} ,

$$b_{is} = b_{i1} + \sum_{\sigma=1}^{s-1} \frac{4}{D} (a_{i\sigma+1} - a_{i\sigma}) R_{\sigma}^{D} + \frac{1}{2} (\dot{\phi}_{i\sigma+1} - \dot{\phi}_{i\sigma}) R_{\sigma}^{D-1},$$
(57)

and field continuity, together with (57), provides the recursion relation for v_{is} ,

$$v_{is} = v_{i1} - \sum_{\sigma=1}^{s-1} \frac{4}{D-2} (a_{i\sigma+1} - a_{i\sigma}) R_{\sigma}^{2} - \frac{1}{D-2} (\dot{\bar{\varphi}}_{i\sigma+1} - \dot{\bar{\varphi}}_{i\sigma}) R_{\sigma}.$$
 (58)

C. Initial/final conditions

In case a, the initial end point is free to move; however, the solution starts at $\rho = R_{i0} = 0$ with a vanishing derivative, and therefore

$$v_{i1} = \tilde{\zeta}_{i1}, \qquad b_{i1} = 0.$$
 (59)

In case b, the initial end point does not move, and we have $\varphi_{i1}(R_{i0}) \simeq \overline{\varphi}_{i1} + \overline{\varphi}_{i1}R_0r_{i0} + \zeta_{i1} = \widetilde{\varphi}_{i1}$ that implies $\zeta_{i1}(R_0) = \widetilde{\zeta}_{i1} = 0$ because $\overline{\varphi}_{i1}(R_0) = 0$. Here, we expanded the initial and final radii $R_{i0} = R_0(1 + r_{i0})$ and $R_{iN-1} = R_{N-1}(1 + r_{iN-1})$ to leading order in $r_{i0,N-1}$, in order to maintain a linear system. As for the derivatives,

$$\dot{\varphi}_{i1}(R_{i0}) \simeq \dot{\bar{\varphi}}_{i1} + \ddot{\bar{\varphi}}_{i1}R_0r_{i0} + \dot{\zeta}_{i1} = 8\bar{a}_{i1}R_0r_{i0} + \dot{\zeta}_{i1} = 0,$$
(60)

where $\dot{\bar{\varphi}}_{i1} = 0$ and $\ddot{\bar{\varphi}}_{i1} = 8\bar{a}_{i1}$ follows from (53).

In summary, we have the following conditions:

$$\zeta_{i1}(R_0) = \zeta_{iN-1}(R_{N-1}) = 0, \tag{61}$$

$$\dot{\zeta}_{i1}(R_0) = -8\bar{a}_{i1}R_0r_{i0},\tag{62}$$

$$\dot{\zeta}_{iN-1}(R_{N-1}) = -8\bar{a}_{iN-1}R_{N-1}r_{iN-1}.$$
(63)

The final task is to solve this linear system. The initial conditions are solved in terms of v_{i1} and b_{i1} ,

$$v_{i1} = -\frac{4}{D-2}(a_{i1} + 2\bar{a}_{i1}r_{i0})R_0^2, \tag{64}$$

$$b_{i1} = \frac{4}{D} (a_{i1} + D\bar{a}_{i1}r_{i0})R_0^D, \tag{65}$$

which determines ζ_{i1} that has to be fixed to $\tilde{\zeta}_{i2}$ at R_1 . The recursion relations (57) and (58) then provide the polygonal ansatz for ζ_{is} , to be fixed onto $\tilde{\zeta}_{is+1}$,

$$\zeta_{is}(R_s) = \tilde{\zeta}_{is+1}.$$
 (66)

This continues until the final segment where the end point does not move anymore $\tilde{\zeta}_{iN} = 0$, in agreement with (61).

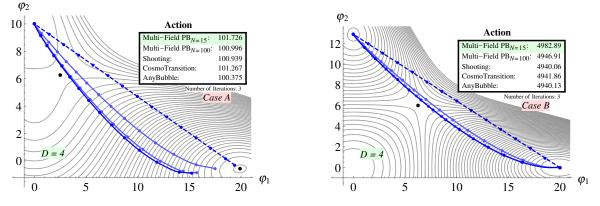


FIG. 10. Multifield polygonal solution in D = 4 with N = 15 segmentation points. The starting ansatz is the straight dashed line connecting the two minima, shown as black dots, together with the saddle point. The solid lines are subsequent iterations that converge to the final path that solves the bounce equations. Insets show the action compared to other approaches. Left: The case a setup with the initial end point, which is free to move. Right: The case b potential of the thin wall type with fixed end points in the minima.

The final equation to be solved is then the $\dot{\zeta}_{iN-1}$ condition in (63).

By construction, Eq. (54) keeps the same polygonal form in ρ ; therefore, it is simple to iterate and converges once the path in field space does not change anymore, i.e., $\tilde{\zeta}_{is} \simeq 0$.

D. Examples and path convergence

Let us consider a simple two field potential,

$$V(\varphi_i) = \sum_{i=1}^{2} \left(-\mu_i^2 \varphi_i^2 + \lambda_i^2 \varphi_i^4 \right) + \lambda_{12} \varphi_1^2 \varphi_2^2 + \tilde{\mu}^3 \varphi_2, \quad (67)$$

that has multiple solutions for spontaneous symmetry breaking vacuum expectation values $\langle \varphi_i \rangle = v_i$. The metastable minima are in general of different depths with $V(v_1) \neq V(v_2)$, which allows for the local false vacuum to decay into the global minimum by traversing the field space along the bounce solution.

To illustrate the multifield PB method, we choose two exemplary points in the parameter space to cover both nontrivial cases: a and b. Specifically, we take $\mu_1^2 = 80$, $\mu_2^2 = 100$, $\lambda_1 = 0.1$, $\lambda_2 = 0.3$, $\lambda_{12} = 2$, and $\tilde{\mu}^3 = 800$ for case a and $\tilde{\mu} = 0$ for case b. The solution in field space is shown in Fig. 10, with the initial ansatz taken to be a straight line with N = 15 that connects the two minima. Remarkably, the PB solution converges to the correct value very quickly, with O(1) iterations, as seen from Fig. 10.

It is clear from the insets of Fig. 10 that the PB action is quite precise even with N = 15 and reaches roughly permille precision with N = 100. The main requirement for improving the precision of the action is to increase the number of segments to get an accurate description of the longitudinal ρ dependence. The shape of the path in field space is less important and does not change much when N increases. All of the results above are similar for D = 3.

Again, the convergence of the action can be improved by taking into account also the ρ dependence of the PB ansatz,

similar to the single field extension defined above. It is also possible to solve the multifield bounce equation by solving for ζ dynamically and gluing the corresponding Bessel functions. This is a somewhat tedious task that requires local field rotations and is beyond the scope of the current work, but a similar seminumerical approach was done in D = 3 by Ref. [35].

Finally, the path converges to the final one without oscillations, in contrast to Ref. [32], where the ρ dependence of transverse field directions was dropped, effectively neglecting the kinetic term. Since we use an explicit solution in (54), the dynamical term of the curved path is taken into account. This happens also in Ref. [35], where the field construction is slightly more involved, requiring local rotations and evaluation of Bessel functions.

VII. CONCLUSIONS AND OUTLOOK

An efficient and fast approach for calculating the false vacuum tunneling rate is developed for arbitrary potentials with any number of fields up to the desired precision. The method is based on the simple, well-known exact solution [22] that is extended to any number of segments, spacetime dimensions, and number of scalar fields.

Usually, the simple single field problem of finding the bounce is solved by shooting—numerically integrating the bounce equation and looking for the correct initial condition. Here, instead, the differential equations are solved exactly and are glued into a single continuously differentiable field. The boundary conditions can be solved exactly, and the field solution is computed recursively. The remaining initial/final conditions are highly nonlinear but can be solved by iterative use of Derrick's theorem or numerical root finding.

In contrast to numerical integration, the PB solution is given by segmented polynomials. This allows for simple analytical manipulation, such as including corrections of higher orders in the potential expansion, the prefactor calculation of the quantum or thermal fluctuations, expanding to more fields and reducing the computational cost. Because the one field solution depends on a single dimensional parameter, which is the initial radius defined on some initial segment, the fine-tuning of initial conditions is avoided. This is advantageous especially in the thin wall regime, where the usual shooting procedure struggles.

The method was applied to a number of single field examples, from the simplest displaced quartic potential to more involved cases, such as the biquartic potential. The resulting bounce action converges quickly with $N \gtrsim \mathcal{O}(10)$ and reaches a permille level precision as seen in Fig. 4, where the comparison with existing tools is made. The semiclassical bounce solution was also employed in the calculation of the one-loop quantum corrections, i.e., the prefactor of the decay rate.

The simplest polygonal potential can serve as an ansatz to be perturbatively deformed in order to describe the remaining nonlinearities. These are generically important close to the extrema, and their inclusion improves the convergence of the bounce action, as seen from Fig. 8.

The ability of perturbative expansion allows for the generalization to the multifield case. The main challenge with respect to the single field case is finding the path in field space. The PB approach solves it by starting from an initial polygonal ansatz that is iteratively deformed by solving the bounce equations at the leading order. Path deformation is solved by a linear system and converges very quickly without oscillations such that the action is recovered to arbitrary precision within a few iterations.

In summary, we find that the PB method is a robust, precise, and reliable way to compute the semiclassical tunneling rate for any given potential. This approach describes the false vacuum decay in flat space-time; however, the solution can also be used in curved space-time within a small gravitational field approximation [50,51]. The PB solution and its extension can thus provide a tool with an analytical insight in characterizing the meta-stable vacua of theories with multiple scalar fields [52–57], describing bubble nucleation in the early universe as well as computing the related spectrum of gravitational waves.

ACKNOWLEDGMENTS

We would like to thank Borut Bajc for valuable discussions and suggestions. The work of V. G. was supported by the Slovenian Research Agency's young researcher program under Grant No. PR-07582. A. M. was partially supported by the H2020 CSA Twinning Project No. 692194, "RBI-T-WINNING." M. N. was supported by the Slovenian Research Agency under the research core funding Grant No. P1-0035 and in part by the research Grant No. J1-8137. M. N. acknowledges the support of the COST actions CA15108, "Connecting insights in fundamental physics," and CA16201, "Unraveling new physics at the LHC through the precision frontier."

APPENDIX A: ON D = 2, 6, 8 DIMENSIONS

Here, we complete the treatment of the polygonal bounce construction for dimensions other than D = 3, 4, starting with the special instance of D = 2. The field solution is

$$\varphi_s(\rho) = v_s + 2a_s\rho^2 - b_s\ln\rho^2. \tag{A1}$$

The b_1 expression in (6) remains the same, while v_1 is obtained from (6) by replacing

$$\frac{4}{D-2} R_s^{2 \longrightarrow 2} 2 R_s^2 (1 - \ln R_s^2).$$
 (A2)

Likewise, the expression for the final condition of b_{N-1} in (7) remains the same, and the same replacement of (A2) should be used to obtain v_{N-1} . The resulting action is

$$S_{2} = \pi R_{0}^{2} (\tilde{V}_{1} - \tilde{V}_{N}) + 2\pi \sum_{s=1}^{N-1} [6a_{s}^{2}\rho^{4} + b_{s}^{2}\ln(\rho^{2}) + \frac{\rho^{2}}{2} (8a_{s}(v_{s} - \tilde{\varphi}_{s}) + \tilde{V}_{s} - \tilde{V}_{N} - 8a_{s}b_{s}\ln(\rho^{2}))]_{R_{s-1}}^{R_{s}}.$$
(A3)

The matching conditions for D = 2 are slightly different,

$$v_s + 2a_s R_s^2 - b_s \ln R_s^2 = \tilde{\varphi}_{s+1},$$
 (A4)

$$v_{s+1} + 2a_{s+1}R_s^2 - b_{s+1}\ln R_s^2 = \tilde{\varphi}_{s+1},$$
 (A5)

$$2(a_{s+1} - a_s)R_s^2 + b_s - b_{s+1} = 0,$$
 (A6)

and the recursion relations in (15) are modified by applying the replacement of (A2) to v_s . The radii in two dimensions are solved by

$$R_s^2 = -\frac{b_s}{2a_s} W\left(-2\frac{a_s}{b_s} \exp\left(\frac{v_s - \tilde{\varphi}_{s+1}}{b_s}\right)\right), \quad (A7)$$

where W(z) is the product log function that returns the solution of w to the equation $z = we^{w}$ for a given z.

The polygonal bounce setup for D = 6, 8 closely follows the procedure outlined in Sec. II above, apart from the solution of the radii fewnomial in (17). Indeed, the two closed form solutions for D = 6, 8 are

$$D = 6: 2R_s^2 = \frac{\delta_s}{a_s} + \left(\frac{\delta_s}{a_s}\right)^2 \frac{1}{\zeta} + \zeta,$$

$$\zeta^3 = \sqrt{3}\sqrt{3\left(\frac{b_s}{a_s}\right)^2 - 2\left(\frac{\delta_s}{a_s}\right)^3 \frac{b_s}{a_s}} + \left(\frac{\delta_s}{a_s}\right)^3 - 3\frac{b_s}{a_s}, \quad (A8)$$

S

$$D = 8: 2R_s^2 = \frac{b_s}{a_s} - \chi_1$$

- $\sqrt{2\left(\frac{\delta_s}{a_s}\right)^2 - \frac{2\delta_s^3}{a_s^3\chi_1} - \frac{\sqrt[3]{2}}{3}\frac{4b_s + \sqrt[3]{2}a_s\chi_0^2}{a_s\chi_0}},$
 $\chi_1^2 = \left(\frac{\delta_s}{a_s}\right)^2 + \frac{4\sqrt[3]{2}}{3}\frac{b_s}{a_s\chi_0} + \frac{\sqrt[3]{4}}{3}\chi_0,$
 $\chi_0^3 = \sqrt{81\left(\frac{\delta_s}{a_s}\right)^4 \left(\frac{b_s}{a_s}\right)^2 - 32\left(\frac{b_s}{a_s}\right)^3} + 9\left(\frac{\delta_s}{a_s}\right)^2 \frac{b_s}{a_s}.$ (A9)

APPENDIX B: N = 3 IN D DIMENSIONS

1. Single field

The simplicity of having only three points allows for some further progress. In particular, the shooting in φ_0 for case a can be carried out analytically for any *D*:

(a) Here, $b_1 = 0$, and R_1 is easy to solve from (12), while R_2 follows from (25):

$$R_1^2 = \frac{D}{4} \left(\frac{\tilde{\varphi}_2 - \varphi_0}{a_1} \right), \qquad R_2^2 = R_1^2 \left(\frac{a_2 - a_1}{a_2} \right)^{\frac{2}{D}}.$$
 (B1)

The recursion for v_s in (15) and the final condition for v_2 (7) for N = 3 give

$$v_{2} = \varphi_{0} - \frac{4}{D-2} (a_{2} - a_{1}) R_{1}^{2}$$

= $\tilde{\varphi}_{3} - \frac{4}{D-2} a_{2} R_{2}^{2}$, (B2)

$$\varphi_0 = \frac{\tilde{\varphi}_3 + c\tilde{\varphi}_2}{1+c},\tag{B3}$$

$$c = \frac{D}{D-2} \frac{a_2 - a_1}{a_1} \left(1 - \left(\frac{a_2}{a_2 - a_1} \right)^{\frac{D-2}{D}} \right).$$
(B4)

For case a to be consistent, the final solution should obey $\varphi_0 > \tilde{\varphi}_1$.

(b) Plugging the initial/final conditions of (6) and (7) into (25), (12), and (15) gives

$$a_2(R_2^D - R_1^D) + a_1(R_1^D - R_0^D) = 0,$$
 (B5)

$$R_1^2 + \frac{2}{D-2}R_1^{2-D}R_0^D - \frac{D}{D-2}R_0^2 = \frac{\tilde{\varphi}_2 - \tilde{\varphi}_1}{a_1}, \quad (B6)$$

$$\frac{4}{D-2}(a_2(R_2^2-R_1^2)+a_1(R_1^2-R_0^2))=\tilde{\varphi}_3-\tilde{\varphi}_1.$$
 (B7)

This system can be reduced to a single nonlinear equation that can be solved numerically for any D. However, D = 4 is special; here, a simple closed form solution can be obtained. The above equations can be rewritten as

$$(R_1^2 - R_0^2)^2 = R_1^2 \left(\frac{\tilde{\varphi}_2 - \tilde{\varphi}_1}{a_1}\right) = R_1^2 \Delta_2^2, \quad (B8)$$

$$(R_2^2 - R_1^2)^2 = R_1^2 \left(\frac{\tilde{\varphi}_3 - \tilde{\varphi}_2}{-a_2}\right) = R_1^2 \Delta_3^2, \quad (B9)$$

$$a_1(R_0^4 - R_1^4) = a_2(R_2^4 - R_1^4).$$
 (B10)

Expressing $R_0^2 = R_1(R_1 - \Delta_2)$ and $R_2^2 = R_1(R_1 + \Delta_3)$ and plugging $R_{0,2}$ into (B10) gives

$$R_{1} = \frac{1}{2} \frac{a_{1} \Delta_{2}^{2} - a_{2} \Delta_{3}^{2}}{a_{1} \Delta_{2} + a_{2} \Delta_{3}}$$

= $\frac{1}{2} \frac{\tilde{\varphi}_{3} - \tilde{\varphi}_{1}}{\sqrt{a_{1}(\tilde{\varphi}_{2} - \tilde{\varphi}_{1})} - \sqrt{-a_{2}(\tilde{\varphi}_{3} - \tilde{\varphi}_{2})}} > 0.$ (B11)

2. Multifields

The minimal multifield case with N = 3 can be carried out analytically up to a single n_f^2 linear system. The initial conditions in (61) and (62) with recursion relations (57) and (58) give

$$v_{i2} = -\frac{4}{D-2} ((a_{i1} + 2\bar{a}_{i1}r_{i0})R_0^2 + (a_{i2} - a_{i1})R_1^2) -\frac{1}{D-2} (\dot{\bar{\phi}}_{i2} - \dot{\bar{\phi}}_{i1})R_1,$$
(B12)

$$b_{i2} = \frac{4}{D} \left((a_{i1} + D\bar{a}_{i1}r_{i0})R_0^D + (a_{i2} - a_{i1})R_1^D \right) + \frac{1}{2} (\dot{\bar{\varphi}}_{i2} - \dot{\bar{\varphi}}_{i1})R_1^{D-1}.$$
(B13)

This leaves us with three equations for r_{i0} , r_{i2} , and $\bar{\zeta}_{i2}$:

$$r_{i0} = \left(\frac{D-2}{8}R_1^{D-2}\tilde{\zeta}_{i2} - a_{i1}\left(\frac{D-2}{2D}R_1^D\right) - \frac{R_0^2R_1^{D-2}}{2} + DR_0^D\right) \Big| \bar{a}_{i1}(R_0^D - R_0^2R_1^{D-2}), \quad (B14)$$

$$v_{i2} + \frac{2}{D-2} \frac{b_{i2}}{R_2^{D-2}} + \frac{4}{D} a_{i2} R_2^2 = 0,$$
 (B15)

$$r_{i2} = \frac{1}{\bar{a}_{i2}} \left(\frac{b_{i2}}{4R_2^D} - \frac{a_{i2}}{D} \right).$$
(B16)

Inserting r_{i0} from (B14) into (B15) gives a linear system for $\tilde{\zeta}_{i2}$ that can be solved using the explicit form of $a_{i1,2}(\tilde{\zeta}_{i2})$ given in (55). Once $\tilde{\zeta}_{i2}$ is given, r_{i2} follows from (B16), which concludes the calculation of ζ .

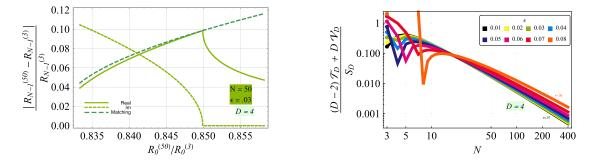


FIG. 11. Left: The final radius dependence on R_0 for N = 50 and $\varepsilon = 0.03$, showing the real and imaginary parts, as well as the corresponding value obtained from R_{N-1} in the matching condition in (25). Right: The continuous version of Derrick's theorem (21) with \mathcal{T} computed with the PB and \mathcal{V} from the input potential in (28). The normalized quantity acts as a test of convergence and goodness of approximation.

Remarkably, this simple estimate already gives a rather good approximation for the path in field space, and the main inaccuracy in the bounce action is due to the poor estimate of the ρ dependence.

APPENDIX C: Real radii and root finding

1. Real radii

The radii solutions in Eqs. (A7)–(A9), as well as those in (18) and (20) above, allow for a number of branches. The ones chosen above are such that the resulting R_s are real and positive. Moreover, the slope of the potential a_s has to be appropriately factorized in the expressions above in order to maintain the reality of R_s during the transition through the maximum of V when a_s flips the sign. This choice of signs also ensures that the radii of segments below the initial φ_0 automatically remain 0, i.e., $R_s = 0$ for $\tilde{\varphi}_s < \varphi_0$.

2. Root finding

The starting point for root finding is to determine the real domains of the initial parameters φ_0 and R_0 for the a and b cases, respectively. This defines the region of parameter space where a consistent solution can be searched for. To illustrate this point, we show the behavior of the final radius

with respect to R_0 and φ_0 in Fig. 11. It is curious that the solution to the matching equation in (25) lies precisely on the edge of the real domain.

In order to implement the root searching numerically, one has to define a starting estimate for R_0 or φ_0 . It turns out that for case a the more stable option is to choose the initial estimate for φ_0 close to the false vacuum $\varphi_0 \simeq \tilde{\varphi}_1$, while in the case b, the N = 3 result gives a fairly reliable starting point. Moreover, the behavior of case b's root finding convergence is in general more stable with respect to case a.

The behavior of φ_0 that solves the polygonal bounce in case a is shown on the left of Fig. 12, where the field is normalized to the position of the false minimum in $\tilde{\varphi}_1$. Notice that as ε decreases the solution gets closer to $\tilde{\varphi}_1$ and eventually crosses over to case b. The smaller N approximation typically underestimates the final value and oscillates toward the limiting value, which is an artifact of the segmentation.

Note also that for $\varepsilon = 0.05(0.04)$ the solution for case a does not exist until $N \gtrsim 10(70)$ when the segmentation becomes refined enough for the method to work, which is precisely when R_0 becomes nonzero in Fig. 3. Another particularity related to the segmentation happens with $\varepsilon = 0.07$ in D = 4 where we start in case a for N = 3, 4, switch to case b, and return back to a at N = 8.

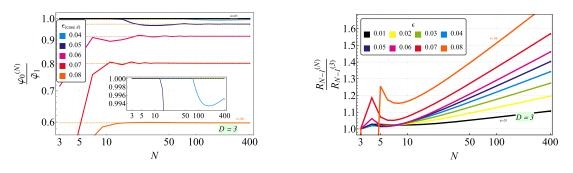


FIG. 12. Left: The initial field value φ_0 normalized to the position of the false minimum in $\tilde{\varphi}_1$. Right: The final radius R_{N-1} , normalized to the N = 3 approximation.

The right panel of Fig. 12 shows the extent of the nontrivial part of the bounce field solution in the ρ dimension, i.e., the final radius R_{N-1} , normalized to the N = 3 approximation. Above this radius, the bounce solution remains constant as in Fig. 1. As we expect to get back to (2) in the continuous limit, the R_{N-1} should go to infinity when N increases, which is evident from the right panel of Fig. 12.

As discussed above, the R_{N-1} is a finite and numerically well defined quantity that regulates the infinity of ρ . In particular, the extent to which the final radius grows is surprisingly small. Even for a large number of points $N \sim 400$ where the bounce action is already quite precise, the final radius is merely about 50% larger than the initial estimate from N = 3.

- I. Y. Kobzarev, L. B. Okun, and M. B. Voloshin, Yad. Fiz. 20, 1229 (1974) [Sov. J. Nucl. Phys. 20, 644 (1975)].
- [2] S. R. Coleman, Phys. Rev. D 15, 2929 (1977); 16, 1248 (1977).
- [3] C. G. Callan, Jr. and S. R. Coleman, Phys. Rev. D 16, 1762 (1977).
- [4] S. R. Coleman, Aspects of Symmetry Selected Erice Lectures (Cambridge University Press, Cambridge, England, 1985).
- [5] S. R. Coleman, V. Glaser, and A. Martin, Commun. Math. Phys. 58, 211 (1978).
- [6] A. D. Linde, Phys. Lett. 100B, 37 (1981); Nucl. Phys. B216, 421 (1983); 223, 544(E) (1983).
- [7] E. Witten, Phys. Rev. D 30, 272 (1984).
- [8] C. J. Hogan, Mon. Not. R. Astron. Soc. 218, 629 (1986).
- [9] D. Cutting, M. Hindmarsh, and D. J. Weir, Phys. Rev. D 97, 123513 (2018).
- [10] A. Aravind, B. S. DiNunno, D. Lorshbough, and S. Paban, Phys. Rev. D 91, 025026 (2015).
- [11] K. M. Lee and E. J. Weinberg, Nucl. Phys. **B267**, 181 (1986).
- [12] F.C. Adams, Phys. Rev. D 48, 2800 (1993).
- [13] U. Sarid, Phys. Rev. D 58, 085017 (1998).
- [14] A. W. Wipf, Helv. Phys. Acta 58, 531 (1985); J. Phys. A 18, 2521 (1985).
- [15] I. Dasgupta, Phys. Lett. B 394, 116 (1997).
- [16] A. Aravind, D. Lorshbough, and S. Paban, Phys. Rev. D 89, 103535 (2014).
- [17] R. Sato and M. Takimoto, Phys. Rev. Lett. 120, 091802 (2018).
- [18] A. R. Brown, Phys. Rev. D 97, 105002 (2018).
- [19] J. R. Espinosa, J. Cosmol. Astropart. Phys. 07 (2018) 036.
- [20] R. Jinno, arXiv:1805.12153.
- [21] M. L. Piscopo, M. Spannowsky, and P. Waite, arXiv: 1902.05563.
- [22] M. J. Duncan and L. G. Jensen, Phys. Lett. B 291, 109 (1992).
- [23] K. Dutta, C. Hector, T. Konstandin, P. M. Vaudrevange, and A. Westphal, Phys. Rev. D 86, 123517 (2012).
- [24] A. Masoumi, K. D. Olum, and J. M. Wachter, J. Cosmol. Astropart. Phys. 10 (2017) 022.
- [25] K. Dutta, C. Hector, P. M. Vaudrevange, and A. Westphal, Phys. Lett. B 708, 309 (2012).
- [26] G. Pastras, J. High Energy Phys. 08 (2013) 075.
- [27] K. Blum, M. Honda, R. Sato, M. Takimoto, and K. Tobioka, J. High Energy Phys. 05 (2017) 109; 06 (2017) 060(E).
- [28] A. W. Wipf, Nucl. Phys. **B269**, 24 (1986).
- [29] A. Kusenko, Phys. Lett. B 358, 51 (1995); A. Kusenko, P. Langacker, and G. Segre, Phys. Rev. D 54, 5824 (1996).

- [30] P. John, Phys. Lett. B 452, 221 (1999).
- [31] J. M. Cline, G. D. Moore, and G. Servant, Phys. Rev. D 60, 105035 (1999).
- [32] C. L. Wainwright, Comput. Phys. Commun. **183**, 2006 (2012).
- [33] T. Konstandin and S. J. Huber, J. Cosmol. Astropart. Phys. 06 (2006) 021.
- [34] J. h. Park, J. Cosmol. Astropart. Phys. 02 (2011) 023.
- [35] S. Akula, C. Balázs, and G. A. White, Eur. Phys. J. C 76, 681 (2016).
- [36] A. Masoumi, K.D. Olum, and B. Shlaer, J. Cosmol. Astropart. Phys. 01 (2017) 051.
- [37] J. R. Espinosa and T. Konstandin, J. Cosmol. Astropart. Phys. 01 (2019) 051.
- [38] P. Athron, C. Balázs, M. Bardsley, A. Fowlie, D. Harries, and G. White, arXiv:1901.03714.
- [39] G. H. Derrick, J. Math. Phys. (N.Y.) 5, 1252 (1964).
- [40] A. Strumia and N. Tetradis, Nucl. Phys. B542, 719 (1999).
- [41] G. Munster and S. Rotsch, Eur. Phys. J. C 12, 161 (2000).
- [42] J. Baacke and G. Lavrelashvili, Phys. Rev. D 69, 025009 (2004).
- [43] G. V. Dunne and H. Min, Phys. Rev. D 72, 125004 (2005).
- [44] A. Andreassen, D. Farhi, W. Frost, and M. D. Schwartz, Phys. Rev. D 95, 085011 (2017).
- [45] S. Chigusa, T. Moroi, and Y. Shoji, Phys. Rev. D 97, 116012 (2018).
- [46] R. V. Konoplich and S. G. Rubin, Yad. Fiz. 42, 1282 (1985);
 R. V. Konoplich, Teor. Mat. Fiz. 73, 379 (1987) [Theor. Math. Phys. 73, 1286 (1987)].
- [47] I. M. Gelfand and A. M. Yaglom, J. Math. Phys. (N.Y.) 1, 48 (1960).
- [48] J. Hur and H. Min, Phys. Rev. D 77, 125033 (2008).
- [49] S. R. Coleman, Nucl. Phys. **B298**, 178 (1988).
- [50] S. R. Coleman and F. De Luccia, Phys. Rev. D 21, 3305 (1980).
- [51] G. Isidori, V. S. Rychkov, A. Strumia, and N. Tetradis, Phys. Rev. D 77, 025034 (2008); A. Salvio, A. Strumia, N. Tetradis, and A. Urbano, J. High Energy Phys. 09 (2016) 054.
- [52] M. Claudson, L. J. Hall, and I. Hinchliffe, Nucl. Phys. B228, 501 (1983).
- [53] J. M. Moreno, M. Quiros, and M. Seco, Nucl. Phys. B526, 489 (1998).

- [54] S. J. Huber, T. Konstandin, T. Prokopec, and M. G. Schmidt, Nucl. Phys. B757, 172 (2006).
- [55] M. C. Johnson and M. Larfors, Phys. Rev. D 78, 083534 (2008).
- [56] B. Greene, D. Kagan, A. Masoumi, D. Mehta, E.J. Weinberg, and X. Xiao, Phys. Rev. D 88, 026005 (2013).
- [57] M. Dine and S. Paban, J. High Energy Phys. 10 (2015) 088.