Thermal quasiparticle random-phase approximation with Skyrme interactions and supernova neutral-current neutrino-nucleus reactions

Alan A. Dzhioev, ^{1,*} A. I. Vdovin, ^{1,†} G. Martínez-Pinedo, ^{2,3,‡} J. Wambach, ^{2,3,‡} and Ch. Stoyanov ^{4,‡} Isogoliubov Laboratory of Theoretical Physics, JINR, 141980, Dubna, Russia ²Institut für Kernphysik, Technische Universität Darmstadt, 64289 Darmstadt, Germany ³GSI Helmholtzzentrum für Schwerionenforschung, Planckstr. 1, 64291 Darmstadt, Germany ⁴Institute for Nuclear Research and Nuclear Energy, 1784 Sofia, Bulgaria (Received 25 February 2016; published 19 July 2016)

The thermal quasiparticle random-phase approximation is combined with the Skyrme energy density functional method (Skyrme-TQRPA) to study the response of a hot nucleus to an external perturbation. For the sample nuclei 56 Fe and 82 Ge, the Skyrme-TQRPA is applied to analyze thermal effects on the strength function of charge-neutral Gamow–Teller transitions, which dominate neutrino-nucleus reactions at $E_{\nu} \lesssim 20$ MeV. For the relevant supernova temperatures we calculate the cross sections for inelastic neutrino scattering. We also apply the method to examine the rate of neutrino-antineutrino pair emission by hot nuclei. The cross sections and rates are compared with those obtained earlier from the TQRPA calculations based on the phenomenological quasiparticle-phonon model Hamiltonian. For inelastic neutrino scattering on 56 Fe we also compare the Skyrme-TQRPA results to those obtained earlier from a hybrid approach that combines shell-model and RPA calculations.

DOI: 10.1103/PhysRevC.94.015805

I. INTRODUCTION

The significant role played by processes involving neutrinos in core-collapse supernovae is well known [1,2]. During the collapse, neutrinos carry away energy helping to maintain a low entropy. As a result, nucleons reside primarily in nuclei. At densities of $\rho\gtrsim 10^{11}~{\rm g/cm^3}$, neutrino interactions with matter become important, leading to neutrino trapping and thermalization. Moreover, neutrino energy deposition plays an important role in modeling supernova explosions. Obviously, reliable supernova simulations require a detailed neutrino transport and should in principle include all potentially important neutrino reactions with supernova matter.

Inelastic neutrino scattering on nuclei is a process which contributes to establishing equilibrium between neutrinos and matter. Up to moderate neutrino energies ($E_{\nu} \lesssim 20$ MeV), the scattering is dominated by charge-neutral Gamow-Teller (GT₀) transitions and therefore the GT₀ strength distribution is of special importance. At high supernova temperatures, one can expect the thermal population of nuclear excited states. The Gamow-Teller transitions from nuclear excited states remove the reaction threshold and dominate the cross section at low neutrino energies [3]. Moreover, in the supernova environment GT₀ transitions determine the decay of thermally excited nuclei by neutrino-antineutrino pair emission. The astrophysical importance of this process was first realized by Pontecorvo [4], who noticed that the emission of $\nu\bar{\nu}$ pairs by excited nuclei may be a powerful mechanism for energy loss by stars.

Sampaio *et al.* have studied thermal effects on inelastic neutrino scattering on nuclei in supernova environment [5]. The study was performed on a representative set of iron-group nuclei ($A \sim 60$), using results from large-scale shell-model calculations (LSSM) of the allowed GT₀ transitions. It was shown that finite temperature increases the low-energy ($E_{\nu} \lesssim 10$ MeV) cross section significantly and this effects is most pronounced for even-even nuclei (e.g., 56 Fe). In Ref. [6], the calculations were extended to higher neutrino energies within a hybrid approach that derives forbidden multipole contributions from RPA calculations.

Although contemporary shell-model calculations are capable of describing GT₀ distributions rather well, an explicit calculation of the cross section at finite temperature ($T \gtrsim 1 \text{ MeV}$) is computationally unfeasible due to too many thermally populated states. To overcome this problem, Refs. [5,6] apply the Brink hypothesis, which states that strength distributions for excited states are the same as for the nuclear ground state, but shifted by excitation energy. However, the validity of the Brink hypothesis for the GT strength function is not obvious and its violation is confirmed by the shell-model Monte Carlo studies at finite temperature [7] and most recently by the shell-model calculations [8]. It should also be mentioned that present computer capabilities allow large-scale shell-model calculation only for nuclei with $A \leq 65$, whereas neutrino reactions with heavier mass and neutron-rich nuclei also may play an important role in core-collapse supernovae.

For the response of hot nuclei to an external perturbation in Ref. [9], a so-called thermal quasiparticle random-phase approximation (TQRPA) was proposed in the framework of a statistical approach. The method is based on the thermofield dynamics (TFD) formalism [10–12] and enables the computation of a temperature-dependent strength function without assumption of the Brink hypothesis. In Refs. [13–15], the TQRPA was applied to compute cross sections and rates for neutral-current neutrino-nucleus reactions at the relevant

^{*}dzhioev@theor.jinr.ru

[†]vdovin@theor.jinr.ru

[‡]gabriel.martinez@physik.tu-darmstadt.de

[§]jochen.wambach@physik.tu-darmstadt.de

stoyanov@inrne.bas.bg

supernova temperatures. It was shown that, although the TQRPA reveals the same thermal effects as reported in Refs. [5,6], the observed thermal enhancement of the cross sections turns out to be several times larger. It was found that this discrepancy stems from two main reasons: (i) Within the TQRPA, temperature rise shifts the GT_0 centroid to lower energies and makes possible low-energy GT_0 transitions which are Pauli blocked at T=0. These effects are not present in calculations based on the Brink hypothesis. (ii) Unlike the approach of Refs. [5,6], the principle of detailed balance is not violated within the TQRPA and it results in a larger strength for downward GT_0 transitions from excited states. It is clear that both these factors should favor neutrino inelastic scattering.

In Refs. [13-15], the TQRPA calculations were based on a Hamiltonian containing a Woods-Saxon potential supplemented by a pairing interaction and a schematic residual particle-hole interaction of a separable form. This Hamiltonian is usually referred to as the Hamiltonian of the quasiparticlephonon model (QPM) [16]. The parameters of the Hamiltonian are adjusted locally, i.e., to properties of a nucleus under consideration. In this paper, we extend our studies and perform self-consistent calculations for neutral-current neutrino-nucleus reaction combining the TQRPA approach with the Skyrme energy density functional. The calculations are performed within the finite-rank separable approach, which expands the Skyrme residual interaction into a sum of separable terms in a systematic manner [17,18]. The factorization considerably reduces the computational effort of the TQRPA while maintaining high accuracy. This allows one to perform systematic studies over a wide range of nuclei including those far from stability.

The paper is organized as follows: In Sec. II, we briefly outline how to compute the thermal strength function within the TFD formalism. The method of separability of the Skyrme residual interaction and the TQRPA approach are summarized in Sec. II. The results of the numerical calculations are presented and discussed in Sec. III for the sample nuclei ⁵⁶Fe and ⁸²Ge. The results are compared with those obtained earlier from the TQRPA calculations based on the QPM Hamiltonian. For ⁵⁶Fe we also compare the results to those obtained earlier from the hybrid approach [6], which combines shell-model and RPA calculations. In Sec. IV, we draw conclusions and give an outlook for future studies. The derivation of the TQRPA equations for the finite-rank separable Skyrme interaction is given in the Appendix.

II. FORMALISM

A. Thermal strength function

To apply a statistical approach to compute cross sections and rates for neutrino reactions in hot nuclei, we introduce the thermal strength function for the transition operator \mathcal{T} :

$$S_{\mathcal{T}}(E,T) = \sum_{i,f} S_{if}(T)\delta(E - E_f + E_i)\frac{z_i}{Z},\tag{1}$$

where $z_i = \exp(-E_i/T)$, $Z(T) = \sum_i z_i$ is the partition function, $S_{if}(T) = |\langle f|T|i\rangle|^2$ is the transition strength, and E_i , E_f denote the initial and final nuclear energies. The strength

function $S_T(E,T)$ is determined for both positive and negative transition energies and it obeys the principle of detailed balance,

$$S_{\mathcal{T}}(-E,T) = S_{\mathcal{T}}(E,T) \exp\left(-\frac{E}{T}\right).$$
 (2)

This relation links the probabilities to transfer and gain energy from a hot nucleus.

To compute the thermal strength function within the TFD formalism, we need to know the eigenstates and eigenvalues of the so-called thermal Hamiltonian \mathcal{H} . The latter is defined as the difference between the physical nuclear Hamiltonian $H(a^{\dagger},a)$ and an auxiliary Hamiltonian $\widetilde{H}\equiv H(\widetilde{a}^{\dagger},\widetilde{a})$ which is acting in an independent Hilbert space,

$$\mathcal{H} = H - \widetilde{H}. \tag{3}$$

By construction, the thermal Hamiltonian has both positiveand negative-energy eigenstates, $\mathcal{H}|n\rangle = E_n|n\rangle$ and $\mathcal{H}|\widetilde{n}\rangle = -E_n|\widetilde{n}\rangle$. The zero-energy eigenstate $|0(T)\rangle$ of the thermal Hamiltonian, which satisfies the thermal state condition

$$A|0(T)\rangle = \sigma_A \, e^{\mathcal{H}/2T} \widetilde{A}^{\dagger} |0(T)\rangle, \tag{4}$$

is called the thermal vacuum. It describes the equilibrium properties of the hot system. This means that the thermal average for any operator is given by the expectation value $\langle 0(T)|A|0(T)\rangle$. In Eq. (4), \widetilde{A} is a tilde partner of the physical operator A, and σ_A is a phase factor. The correspondence between physical operators and their tilde-partners is given by the tilde-conjugation rules [10–12].

Given the eigenstates of the thermal Hamiltonian, the thermal strength function can be written as

$$S_{\mathcal{T}}(E,T) = \sum_{n} \{ S_n(\mathcal{T}) \delta(E_n - E) + \widetilde{S}_n(\mathcal{T}) \delta(E_n + E) \}, \quad (5)$$

where $S_n(\mathcal{T})$ and $\widetilde{S}_n(\mathcal{T})$ are the transition strengths

$$S_n(\mathcal{T}) = |\langle n|\mathcal{T}|0(T)\rangle|^2,$$

$$\widetilde{S}_n(\mathcal{T}) = |\langle \widetilde{n}|\mathcal{T}|0(T)\rangle|^2.$$
(6)

The transition strengths from the thermal vacuum to tildeconjugated eigenstates (i.e., $|n\rangle$ and $|\widetilde{n}\rangle$) of the thermal Hamiltonian are connected by the relation

$$\widetilde{S}_n(T) = S_n(T) \exp\left(-\frac{E_n}{T}\right),$$
(7)

which yields the principle of detailed balance (2).

Obviously, in most practical cases one cannot diagonalize \mathcal{H} exactly. In the present study we apply the thermal quasiparticle random-phase approximation (TQRPA) and diagonalize the thermal Hamiltonian in terms of thermal phonon operators. Below we briefly outline the method, while the details can be found in Ref. [9] and in the Appendix.

B. Thermal quasiparticle random-phase approximation with finite-rank separable approximation for the Skyrme interaction

Applying the TQRPA to obtain the thermal GT₀ strength function, we suppose that the nuclear proton and neutron Hartree–Fock (HF) states are already produced when using

the Skyrme energy density functional. In particular, it means that we ignore the influence of temperature on the nuclear mean field. Following Ref. [19], this stability of the mean field with respect to temperature is expected for T considerably smaller than the energy difference between major shells $(\hbar\omega_0 = 41A^{-1/3})$. Thus, the model Hamiltonian has the form

$$H = H_{\rm mf} + H_{\rm pair} + H_{\rm ph}, \tag{8}$$

and it contains a spherical Skyrme-HF mean field for nucleons, the pairing interaction and the residual particle-hole interaction defined in terms of second derivatives of the Skyrme energy density functional with respect to the one-body density [20]. The particle-hole interaction can be written in the language of Landau–Migdal theory of Fermi systems. Keeping only l=0 terms in $H_{\rm ph}$, the spin part of the residual interaction reads

$$H_{\rm nh}^S = N_0^{-1} [G_0 \sigma_1 \cdot \sigma_2 + G_0' \sigma_1 \cdot \sigma_2 \tau_1 \cdot \tau_2] \delta(\mathbf{r}_1 - \mathbf{r}_2), \quad (9)$$

where σ and τ are the nucleon spin and isospin operators, and $N_0 = 2k_F m^*/\pi^2\hbar^2$ with k_F and m^* denoting the Fermi momentum and nucleon effective mass, respectively. The expressions for the Landau parameters G_0 , G_0' in terms of the Skyrme force parameters can be found in Ref. [21]. Because of the density dependence of the Skyrme interaction, the Landau parameters are functions of the coordinate ${\bf r}$.

Following the method presented in Refs. [17,18], we apply an N-point integration Gauss formula and reduce $H_{\rm ph}^S$ to a finite-rank separable form

$$H_{\rm ph}^{S} = -\frac{1}{2} \sum_{k=1}^{N} \sum_{LJM} \sum_{\substack{\tau = n, p \\ \rho = \pm 1}} \left(\kappa_0^{(k)} + \rho \kappa_1^{(k)} \right) S_{LJM}^{(k)\dagger}(\tau) S_{LJM}^{(k)}(\rho \tau). \tag{10}$$

Here, the summation is performed over the proton $(\tau = p)$ and neutron $(\tau = n)$ indices, and changing the sign of isotopic index $\tau \leftrightarrow -\tau$ means changing $p \leftrightarrow n$. The isoscalar and isovector interaction strengths, $\kappa_0^{(k)}$ and $\kappa_1^{(k)}$, are expressed via the Landau parameters [17,18]. The spin-multipole operators entering $H_{\rm ph}^S$ are given by $H_{\rm ph}^S$

$$S_{LJM}^{(k)\dagger}(\tau) = \hat{J}^{-1} \sum_{j_1,j_2}^{\tau} g_{j_1,j_2}^{(LJk)} [a_{j_1}^{\dagger} a_{\overline{j_2}}]_M^J, \tag{11}$$

where $\hat{J} = \sqrt{2J+1}$ and $g_{j_1j_2}^{(LJk)}$ denotes the reduced single-particle matrix element,

$$g_{j_1 j_2}^{(LJk)} = u_{j_1}(r_k)u_{j_2}(r_k)i^L \langle j_1 | [Y_L \times \sigma]_J^M | j_2 \rangle.$$
 (12)

The radial wave functions $u_j(r_k)$ are related to the Hartree–Fock single-particle wave functions [17,18], while r_k are abscissas used in the N-point integration Gauss formula. In Eq. (11), \sum^{τ} implies a summation over neutron or proton single-particle states only.

Following the TFD prescription for the response functions of a hot nucleus we have to double the original nuclear

degrees of freedom by introducing creation and annihilation operators acting in the auxiliary (tilde) Hilbert space and then diagonalize the respective thermal Hamiltonian. Within the TQRPA, the thermal Hamiltonian is diagonalized in two steps. First, we introduce thermal quasiparticles that diagonalize the mean field and pairing parts of \mathcal{H}

$$\mathcal{H}_{\mathrm{mf}} + \mathcal{H}_{\mathrm{pair}} \simeq \sum_{\tau=n,p} \sum_{jm}^{\tau} \varepsilon_{jm}(T) (\beta_{jm}^{\dagger} \beta_{jm} - \widetilde{\beta}_{jm}^{\dagger} \widetilde{\beta}_{jm}).$$
 (13)

Then, to account for the residual particle-interaction we diagonalize the thermal Hamiltonian in terms of thermal phonon creation and annihilation operators:

$$\mathcal{H} \simeq \sum_{IMi} \omega_{Ji}(T) (Q_{JMi}^{\dagger} Q_{JMi} - \widetilde{Q}_{JMi}^{\dagger} \widetilde{Q}_{JMi}). \tag{14}$$

Their vacuum is the thermal vacuum in the TQRPA approximation. The energy and the structure of thermal phonons are obtained by the solution of TQRPA equations. An explicit form of the TQRPA equations for the finite-rank separable Skyrme forces is given in the Appendix, where we also discuss thermal effects on the structure and energy of the thermal phonons. Here we just note that the phonon spectrum at finite temperature contains low- and negative-energy states which describe transitions between nuclear excited states. It should be stressed that, in the zero-temperature limit, the TQRPA method reduces into the standard QRPA.

Once the energy and the structure of $J^{\pi}=1^+$ thermal phonons are determined, one can evaluate the GT_0 transition strengths from the thermal vacuum to one-phonon states

$$S_{i}(GT_{0}) = |\langle Q_{1+i} || \sigma t_{0} || 0(T) \rangle|^{2},$$

$$\widetilde{S}_{i}(GT_{0}) = |\langle \widetilde{Q}_{1+i} || \sigma t_{0} || 0(T) \rangle|^{2}.$$
(15)

Substituting, S_i and \widetilde{S}_i into Eq. (5) we get the thermal GT_0 strength function within the TQRPA.

III. RESULTS

In this section we employ the theoretical framework described above to study thermal effects on the neutral-current neutrino reactions for the two sample nuclei, ⁵⁶Fe and ⁸²Ge. The iron isotope is among the most abundant nuclei at the early stages of the core collapse, while the neutron-rich germanium isotope can be considered as the average nucleus at later stages [22].

In order to estimate the sensitivity of our results with respect to the choice of Skyrme forces, the calculations are performed by using three various Skyrme parametrizations, SLy4, SGII, and SkM*. SLy4 [23] is one of the most successful Skyrme forces and has been extensively used in recent years. The force SGII [21] has been successfully applied to study spin-isospin excitations in spherical and deformed nuclei. The SkM* force [24] is an example of the first-generation Skyrme parametrizations. In what follows we compare the results of TQRPA calculations with the Skyrme functionals with those performed within the QPM Hamiltonian [14,15]. To distinguish between the two approaches, we refer to them as QPM-TQRPA and Skyrme-TQRPA.

¹In Eq. (11) and hereinafter, $\begin{bmatrix} \end{bmatrix}_M^J$ denotes the coupling of two single-particle angular momenta j_1 , j_2 to the angular momentum J. The bar over index j implies time inversion.

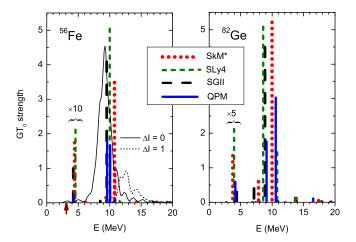


FIG. 1. The ground-state GT_0 strength distributions for ⁵⁶Fe and ⁸²Ge. The Skyrme-QRPA calculations are performed with the SkM*, SLy4, and SGII energy density functionals. The GT_0 strength calculated in Ref. [14] with the QPM Hamiltonian are also shown. Note that, for a clearer presentation, the low-energy peaks in ⁵⁶Fe and ⁸²Ge are scaled, i.e., the values displayed are obtained by multiplying the actual values by the indicated factor. The shell-model GT_0 strength (scaled by a factor of 3.5) from Ref. [5] is shown for ⁵⁶Fe. The shell-model strength is split into the two isospin components: $\Delta I = 0$ (full line) and $\Delta I = 1$ (dashed line). The arrow indicates the experimental energy of the first 1⁺ state in ⁵⁶Fe $[E_{\rm expt}(1_1^+) = 3.12 \ {\rm MeV}]$. This energy corresponds to the threshold for inelastic neutrino scattering from the ground state of ⁵⁶Fe.

Let us also make a short remark concerning the choice of the pairing interaction. Within the BCS approach the phase transition in nuclei from the superfluid to normal state occurs at critical temperatures ($T_{\rm cr} \approx 0.5\Delta$, where Δ is a pairing gap) [25]. Therefore, the inclusion of particle-particle residual interactions does not affect the strength function for temperatures $T > T_{cr}$. However, to compare our results with the shell-model calculations, pairing correlations are taken into account at zero temperature. As in Refs. [14,15] we employ in the present study a BCS Hamiltonian with a constant pairing strength. The neutron and proton pairing strength parameters are fixed to reproduce the odd-even mass difference. At T=0the resulting proton and neutron energy gaps are $\Delta_{p(n)}$ = 1.57 (1.36) MeV for ⁵⁶Fe and $\Delta_{p(n)} = 1.22$ (0) MeV for ⁸²Ge. Thus, the critical temperature when the pairing phase transition occurs in the iron isotope is $T_{\rm cr} \approx 0.8$ MeV and $T_{\rm cr} \approx 0.6$ MeV for the germanium isotope.

A. GT₀ strength functions at zero and finite temperature

Before considering neutral-current neutrino reaction with hot nuclei, let us first analyze the thermal effects on the GT_0 strength functions in 56 Fe and 82 Ge. In Ref. [14] such an analysis was performed by applying the QPM-TQRPA. Here we repeat the same calculations by using the Skyrme-TQRPA and compare the results of two approaches.

In Fig. 1 we display the ground-state GT_0 strength distributions for 56 Fe and 82 Ge obtained within the QRPA with the various Skyrme forces. For comparison, the strength

TABLE I. Total GT_0 strength, $S(GT_0)$, calculated with different residual forces. In parentheses, the unperturbed ($H_{ph}=0$) values are shown

	SGII	SkM*	SLy4	QPM
⁵⁶ Fe	4.3 (5.1)	4.9 (5.5)	5.4 (5.5)	3.6 (5.0)
⁸² Ge	5.1 (5.9)	6.3 (7.1)	7.2 (7.3)	5.2 (7.0)

distributions obtained in Ref. [14] with the QPM Hamiltonian are also plotted. Here, we would like to remind the reader that, in Ref. [14], the strength parameters of the residual interaction in ⁵⁶Fe were fit to reproduce the experimental energy centroids of the GT₋ and GT₊ resonances [26,27], while for ⁸²Ge the strength parameters were estimated following the parametrizations given in Refs. [28,29].

As seen in Fig. 1 all the three Skyrme forces produce very similar GT_0 strength distributions. Namely, a major part of the strength concentrates in a resonance peak around 10 MeV and there is some smaller strength at low energies. According to the present Skyrme-QRPA calculations, the resonance peak in 56 Fe is a superposition of the neutron and proton spin-flip transitions $1f_{7/2} \rightarrow 1f_{5/2}$, while the low-energy peak is formed by the $2p_{3/2} \rightarrow 2p_{1/2}$ neutron transition. In 82 Ge, the neutrons fully occupy the $2p_{3/2,1/2}$, $1f_{7/2,5/2}$, and $1g_{9/2}$ orbits. Therefore, the principal contribution to the GT_0 resonance comes from the proton $1f_{7/2} \rightarrow 1f_{5/2}$ and the neutron $1g_{9/2} \rightarrow 1g_{7/2}$ transitions, whereas the low-energy strength results from the proton $2p_{3/2} \rightarrow 2p_{1/2}$ transition.

In Table I we give the summed GT_0 strengths, $S(GT_0) = \sum S_i(GT_0)$, calculated by using the different Skyrme functionals with and without taking into account the residual interaction. As can be seen from the table, the particle-hole correlations reduce the total GT_0 strength. This collective effect is most significant for the SGII Skyrme functional. Note also that SGII predicts the smallest low-energy GT_0 peak as compared to SkM* and SLy4.

Referring to Fig. 1, the results of QPM-QRPA calculations are in a good agreement with the Skyrme-QRPA calculations in the sense that the most part of the GT₀ strength is concentrated around 10 MeV and there is a small peak around 4 MeV. We note, however, that in both nuclei the phenomenological Woods-Saxon mean field and residual interaction yield a two-peak structure of the GT₀ resonance, while the selfconsistent calculations with Skyrme forces predict a one-peak structure. Moreover, as seen from Table I, the QPM-QRPA gives a significant (about 25%) reduction of the total GT₀ strength due to particle-hole correlations. In ⁵⁶Fe this reduction leads to a somewhat lower value of $S(GT_0)$ as compared with the Skyrme-QRPA values. Furthermore, in ⁵⁶Fe the particle-hole correlations induced by the phenomenological residual interaction strongly suppress the low-energy peak of the GT₀ distribution.

In the left panel of Fig. 1, the QRPA distribution is compared with the LSSM calculations for 56 Fe [5]. One notices that the gross structure of the QRPA and LSSM distributions agrees well with each other. In particular, SGII very accurately reproduces the shell-model position of the GT_0 resonance. However,

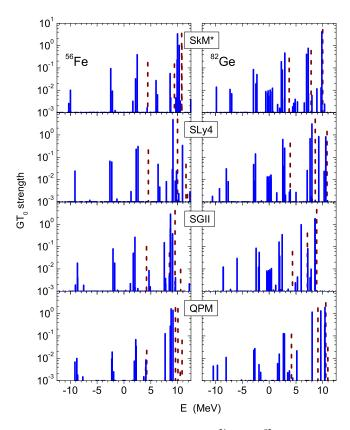


FIG. 2. The GT_0 strength function for 56 Fe and 82 Ge calculated at T=0 (dashed peaks) and T=1.72 MeV (solid peaks).

since the QRPA fails to recover all nuclear correlations needed to correctly describe the fragmentation of the strength, the fine structure of the GT_0 distributions in the vicinity of the resonance is not reproduced in our calculations. Note also that the QRPA calculations systematically predict the energy of the lowest excited state in 56 Fe to be higher than the experimental value. In this respect the shell-model calculations are clearly advantageous.

Let us now compare the results of Refs. [13,14] where thermal effects on the GT_0 strength functions were studied within the QPM-TQRPA approach with the present self-consistent scheme based on the Skyrme interaction, i.e., with the Skyrme-TQRPA. In Fig. 2, the ground-state GT_0 strength functions in 56 Fe and 82 Ge are compared with those obtained at a finite temperature of T=1.72 MeV. This temperature roughly corresponds to the neutrino thermalization stage of the core collapse. Note that, to make the thermal effects more pronounced, the strength functions are displayed on a logarithmic scale.

Since the TQRPA calculations do not employ the Brink hypothesis, we observe an evolution of the GT_0 strength function with temperature and this result is valid regardless of the effective interaction. For the upward (E>0) transitions the main effect is a shift of the GT_0 strength towards lower energies. This shift is due to two reasons: First, the resonance energy is lowered because of the vanishing of pairing correlations and a thermal weakening of the residual interaction. The latter occurs due to the thermal occupation factors that

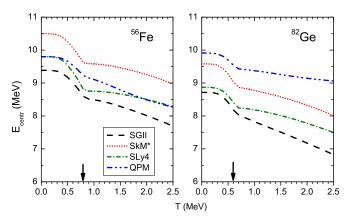


FIG. 3. The energy centroid for the upward GT_0 strength functions in 56 Fe and 82 Ge as a function of temperature. The arrows indicate the critical temperature $T_{\rm cr}$ when the pairing collapses.

appear in the TQRPA matrix elements [see Eq. (A11) in the Appendix]. Since there is no neutron pairing correlation in 82 Ge, the resonance lowering is more pronounced in the iron isotope. Second, the thermal smearing of the Fermi surfaces makes possible low-energy particle-particle and hole-hole transitions which are Pauli blocked at T=0. Such thermally unblocked transitions enhance the low-energy component of the GT_0 strength and make it more fragmented.

To examine qualitatively the thermal effects on the upward GT_0 strength, we introduce the energy-centroid, E_{centr} , as the ratio of the first and the zeroth moments of the positive-energy strength function. In Fig. 3, the energy-centroids are shown as functions of temperature. One can see that all Skyme forces give generally similar results for the temperature dependence of E_{centr} . Namely, up to T_{cr} the temperature dependence of the energy-centroid resembles that of the pairing gap, which at low temperatures has a temperature-independent plateau and then decreases with T [25]. After T_{cr} , the decrease of E_{centr} becomes gradual and results from the weakening of the residual interaction and the thermal unblocking of low-energy GT₀ transitions. Depending on the effective interactions, when the temperature rises to T = 2.5 MeV, the total downward shift of E_{centr} varies from 1.5 to 1.8 MeV in ⁵⁶Fe and from 1.0 to 1.8 MeV in ⁸²Ge. Note also that, among the Skyrme forces we use, the SkM* parametrization predicts the highest value for E_{centr} , while the SGII force predicts the lowest value for E_{centr} .

As is evident from Fig. 2, finite temperature also affects the strength function for downward (E < 0) GT $_0$ transitions. In accordance with detailed balance (2), the temperature rise exponentially increases the strength of negative-energy transitions. This relates to thermally populated nuclear states which decay to states at lower energies. In particular, the strength observed at $E \approx -9$ MeV is attributed to the deexcitation of the GT $_0$ resonance. It is also clear that thermal effects on the upward GT $_0$ strength should affect the downward strength as well. Following Ref. [14], we study this effect by calculating the running sums for the GT $_0$ downward strength either by using the Brink hypothesis or not. The former are obtained from the QRPA ground-state strength function by a multiplication with the Boltzmann factor $\exp(-E/T)$.

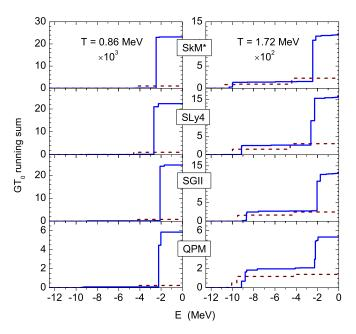


FIG. 4. Comparison of the running sums for the GT_0 downward strength in 56 Fe obtained by using and without using the Brink hypothesis (dashed and solid lines, respectively). Note that the values are scaled by a factor of 10^3 (T=0.86 MeV) and 10^2 (T=1.72 MeV).

Since our general findings for 56 Fe and 82 Ge are similar, we consider the results for 56 Fe. The running sums are shown in Fig. 4 for T=0.86 MeV and T=1.72 MeV. Within both the QPM-TQRPA and the Skyrme-TQRPA models, ignoring the Brink hypothesis leads to a considerable enhancement of the total downward strength. Moreover, regardless of the effective forces this enhancement is mainly caused by the thermal effects on the low-energy strength function. This is most pronounced at low temperatures (T=0.86 MeV). However, at higher temperatures (T=1.72 MeV) the lowering of GT_0 resonance energy also contributes to the downward strength enhancement.

Referring to the figure, the total downward strengths obtained with the Skyrme-TQRPA considerably exceed those obtained with the QPM-TQRPA calculations: at $T=0.86~{\rm MeV}$ the difference is about a factor of four, while at $T=1.72~{\rm MeV}$ the difference is about a factor of three. As evident from Figs. 2 and 4, this discrepancy comes from the facts that the Skyrme-TQRPA models predict larger strengths for low-energy ${\rm GT}_0$ transitions.

B. Inelastic neutrino scattering

In this section we calculate inelastic neutrino scattering cross sections for the sample nuclei and compare the results with those obtained within the QPM-TQRPA model [14] and those of Ref. [6], where the hybrid model has been employed. As was mentioned in the introduction, the hybrid model takes into account the GT_0 distributions from the LSSM, while other multipole contributions are derived from the RPA calculation. At energies $E_{\nu} < 20$ MeV, forbidden contributions are at least an order of magnitude smaller than the GT contributions.

Considering only GT₀ transitions, the cross section for neutrino scattering from a hot nucleus reads

$$\sigma(E_{\nu}, T) = \frac{G_F^2}{\pi} (g_A^{\text{eff}})^2 \sum_{i, f} (E_{\nu'})^2 |\langle f \| \sigma t_0 \| i \rangle|^2 \frac{z_i}{Z}$$
$$= \sigma_{\text{down}}(E_{\nu}, T) + \sigma_{\text{up}}(E_{\nu}, T). \tag{16}$$

Here, G_F is the Fermi coupling constant, g_A^{eff} is the effective axial coupling constant which simulates the observed quenching of the GT strength at energies $E_x \lesssim 15-20$ MeV, and $E_{\nu'} = E_{\nu} - (E_f - E_i)$ is the energy of outgoing neutrino. The down-scattering component of the cross section, $\sigma_{\text{down}}(E_{\nu}, T)$, includes only upward transitions ($E_f > E_i$), while downward transitions $(E_i > E_f)$ are included into the up-scattering term $\sigma_{\rm up}(E_{\nu},T)$. We recall that the hybrid approach of Ref. [6] explicitly incorporates the Brink hypothesis, which assumes that upward GT₀ transitions from excited states have the same strength distribution as those from the nuclear ground state. Under this assumption the down-scattering cross section becomes temperature independent. However, this is likely not the case because the vanishing of pairing correlations and thermal smearing of the Fermi surface should affect the distribution centroid and move it down in energy. In the above discussion, this effect was clearly demonstrated within the TORPA. In Ref. [6], the finite-temperature effects are included only into the up-scattering cross section by inverting the shell-model GT₀ distributions for the lowest excited states.

By expressing the cross section (16) through the thermal strength function

$$\sigma(E_{\nu},T) = \frac{G_F^2}{\pi} \left(g_A^{\text{eff}}\right)^2 \int (E - E_{\nu})^2 S_{\text{GT}}(E,T) dE \qquad (17)$$

and then applying the TQRPA, we get

$$\sigma(E_{\nu}, T) = \frac{G_F^2}{\pi} \left(g_A^{\text{eff}} \right)^2 \left\{ \sum_i (E_{\nu} - \omega_i)^2 S_i + \sum_i (E_{\nu} + \omega_i)^2 S_i \exp\left(-\frac{\omega_i}{T} \right) \right\}.$$
(18)

Here, the first term corresponds to the down-scattering contribution and it implies summation over 1^+ thermal-phonon states with positive energy $\omega_i < E_{\nu}$. The second, up-scattering term, accounts for GT_0 transitions to negative-energy states. In contrast to the hybrid model, in the TQRPA both the downand up-scattering terms are temperature dependent.

In Fig. 5 we display the ground-state cross sections as functions of the incident neutrino energy E_{ν} . For both nuclei, the Skyrme-QRPA results are compared with the cross sections calculated by using the QPM Hamiltonian [14]. For ⁵⁶Fe the comparison is also made with the shell-model cross section [5]. To make the comparison with the shell-model calculations more transparent, we use the same reduction of the axial-weak coupling constant from its free-nucleon value $g_A = -1.2599$ [30] to the effective value $g_A^{\rm eff} = 0.74g_A$. Referring to the figure, the cross sections exhibit a sharp

Referring to the figure, the cross sections exhibit a sharp increase within the first few MeV above threshold. For neutrino energies $E_{\nu} > 10$, where the excitation of the GT₀ resonance is possible, the increase becomes more gradual. Even if the

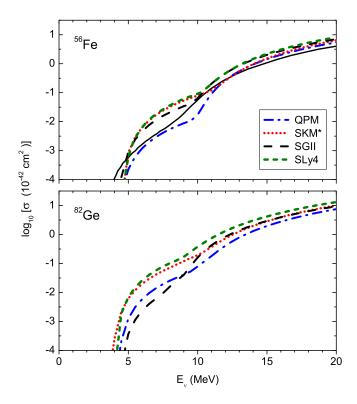


FIG. 5. Inelastic neutral-current neutrino scattering cross sections from the ground states of ⁵⁶Fe and ⁸²Ge. The cross sections are calculated within the Skyrme-QRPA (SkM*, SGII, Sly4) as well as the QPM-QRPA [14]. For ⁵⁶Fe, the results of shell-model calculations [5] are shown by the solid line.

general trend of the Skyrme-QRPA cross sections as a function of the neutrino energy is in agreement with the QPM and the shell-model results, the absolute values differ by up to an order of magnitude. The disagreement is most pronounced at low neutrino energies, $E_{\nu} \lesssim 10$ MeV, where the cross sections are very sensitive to the details of the GT₀ strength distribution. In 56 Fe, at low energies (5 $\lesssim E_{\nu} \lesssim 10$ MeV) all Skyrme-QRPA cross sections are considerably above the values obtained in the QPM-QRPA and LSSM calculations. The reason for this systematic effect is that, in the iron isotope, the Skyrme-based calculations predict a larger strength of low-energy GT₀ transitions than the other two approaches (see Fig. 1). For the same reason the low-energy cross sections for ⁸²Ge calculated with the SkM* and SLy4 forces are larger than those obtained with the SGII and phenomenological spin-spin forces. With increasing neutrino energy the spread in the cross sections is reduced and for $E_{\nu} > 15$ MeV all Skyrme calculations give very similar cross sections. Note, however, that for $E_{\nu} > 15$ MeV neutrinos the Skyrme-QRPA model predicts cross sections slightly above the values of other two models. It is clear that this discrepancy reflects the differences in the total GT_0 strength and in the energy centroid.

In Fig. 6, the neutrino-scattering cross sections are shown for T=0.86 and 1.72 MeV together with the results from the QPM-TQRPA model [14]. For 56 Fe, the TQRPA results are compared with those obtained within the hybrid model [6]. As seen from the plots, all models predict that there is no

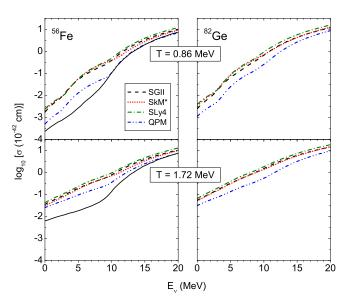


FIG. 6. Inelastic neutrino scattering cross sections for 56 Fe and 82 Ge at T=0.86 and 1.72 MeV, calculated within the TQRPA. For 56 Fe, the cross sections obtained within the hybrid model [6] are shown by the solid line.

gap in the cross section at $T \neq 0$. This is caused by the fact that deexcitation of thermally excited states may contribute to the cross section at all neutrino energies. The contribution of thermally populated states increases with temperature and enhances the low-energy cross section. With increasing neutrino energies, thermal effects on the cross section become less important.

In Ref. [14], it was shown that the TQRPA predicts a more significant thermal enhancement of the low-energy cross section as compared with the hybrid approach. Recall that, within the TQRPA both the down- and up-scattering contributions to the cross section [see Eq. (16)] increases with temperature, while in the hybrid model, due to employing the Brink hypothesis, only the up-scattering term is temperature dependent and contributes to the thermal enhancement of the cross section. As seen from Fig. 6, the TQRPA calculations with Skyrme forces allow for even a greater thermal enhancement of the cross section than those obtained with the QPM Hamiltonian. From the analysis in the previous section, we conclude that the reason for this is a larger strength of thermally unblocked low-energy GT₀ transitions within the Skyrme-TQRPA. It is important to note that different Skyrme functionals give very similar finite-temperature cross sections.

Keeping track of neutrino energies is a crucial ingredient of supernova simulations. For inelastic neutrino scattering, the energy change depends on the incident energy and temperature. In Fig. 7, we show the normalized spectra of outgoing neutrinos scattered off ⁵⁶Fe at the same temperatures as in Fig. 6 and at two initial neutrino energies, $E_{\nu} = 5$, 15 MeV. In the figure, the energy distributions calculated within the TQRPA are compared with those of the hybrid model [6]. Note that the TQRPA spectra are folded by the Breit–Wigner function with a width of 1 MeV.

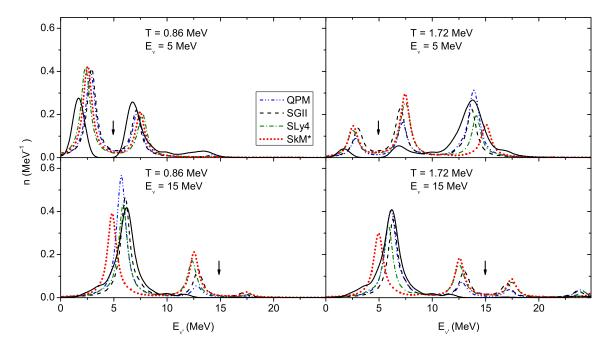


FIG. 7. Normalized spectra of outgoing neutrinos for 56 Fe at T=0.86, 1.72 MeV and two initial neutrino energies $E_{\nu}=5$, 15 MeV. In all plots the energy of the incoming neutrino is indicated by an arrow. A comparison is made between the TQRPA results and those obtained in Ref. [6] within the hybrid model. The latter are shown by the solid lines.

As seen from Fig. 7, for $E_{\nu} = 5$ MeV, the fraction of up-scattering neutrinos $(E_{\nu'} > E_{\nu})$ gets significantly enhanced with increasing temperature due to the population of excited states. However, the spectra of up-scattered neutrinos calculated within the TORPA and the hybrid model can differ essentially. At T = 1.72 MeV, the hybrid model predicts that the cross section is dominated by the deexcitation of the GT₀ resonance, giving rise to a high-energy peak in the spectrum around $E_{\nu'} \approx 14$ MeV. In the TQRPA, a temperature rise increases the strength of low-energy downward transitions. The low-energy peak in the spectrum at $E_{\nu'} \approx 7.5$ MeV corresponds to such transitions, and it is more pronounced in the TQRPA spectra. Note, however, that even within the TQRPA calculations, the relative fraction of low- and high-energy up-scattered neutrinos differ: the ratio $n(E_{\nu'} \approx$ 7.5 MeV)/ $n(E_{\nu'} \approx 15$ MeV) is the lowest (≈ 0.5) in the QPM-TQRPA and is the highest (\approx 1.9) in the spectrum obtained with the SkM* functional. For the hybrid-model calculations this ratio is about 0.18.

For high-energy incoming neutrinos the up-scattering process becomes essentially irrelevant and for $E_{\nu}=15$ MeV the cross section is dominated by the excitation of the GT₀ resonance, as evidenced by low-energy peaks in the spectra around $E_{\nu'}=5$ MeV. However, the high-energy peaks in the spectra around $E_{\nu'}=12.5$ MeV show that, within the TQRPA, a notable fraction of neutrinos is down-scattered due to thermally unblocked low-energy transitions. No such transitions appear within the hybrid model because of the application of the Brink hypothesis. Like for the $E_{\nu}=5$ MeV case, the ratio of low-energy down-scattered neutrinos to high-energy down-scattered neutrinos varies between different TQRPA calculation. It is highest for the QPM-TQRPA, while the SkM* functional predicts the lowest ratio.

C. Neutrino pair emission

Now we apply the formalism described in Sec. II to compute the rate for nuclear deexcitation by neutrino-antineutrino pair emission:

$$(A,Z)^* \to (A,N) + \nu_k + \overline{\nu}_k. \tag{19}$$

Here, the index k = e, μ , τ corresponds to three neutrino flavors that can be produced in the decay. Considering only GT_0 transitions, the emission rate is given by [3,31]

$$\Lambda = 3\lambda_0 \sum_{i,f} E_{\nu\overline{\nu}}^5 |\langle i \| \sigma t_0 \| f \rangle|^2 \frac{z_i}{Z}, \tag{20}$$

where $E_{\nu\overline{\nu}}=E_i-E_f$ is the energy of the emitted $\nu\overline{\nu}$ pair, $\lambda_0=G_F^2g_A^2/(60\pi^3\hbar^7c^6)\approx 1.72\times 10^{-4}~{\rm s}^{-1}\,{\rm MeV}^{-5}$, and the factor of three accounts for the three possible neutrino flavors.

Like for the neutrino-scattering case, we express the emission rate through the thermal strength function. Applying the TQRPA, we obtain

$$\Lambda = 3\lambda_0 \int_0^\infty E^5 S_{GT}(-E, T) dE$$

$$= 3\lambda_0 \int_0^\infty E^5 S_{GT}(E, T) \exp\left(-\frac{E}{T}\right) dE$$

$$= 3\lambda_0 \sum_i \omega_i^5 S_i \exp\left(-\frac{\omega_i}{T}\right) = \sum_i \Lambda_i. \tag{21}$$

In the emission rate, the Boltzmann factor suppresses the contribution from the high-energy tail of the strength function, while the phase factor E^5 suppresses the contribution from lower energies. We also introduce the ratio $\lambda_i = \Lambda_i/\Lambda$, which gives the normalized spectra for the emitted $\nu\overline{\nu}$ pairs.

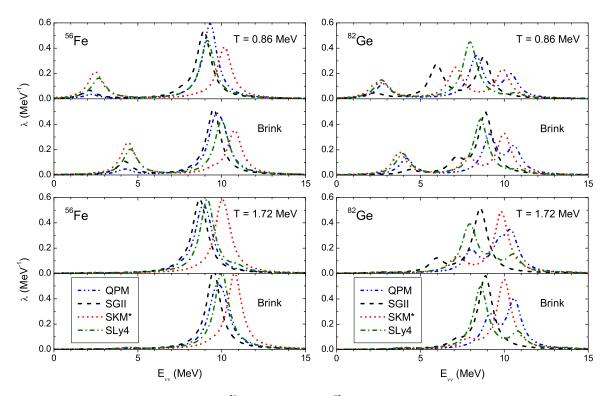


FIG. 8. Normalized spectra of $\nu\overline{\nu}$ pairs emitted by ⁵⁶Fe (left panels) and ⁸²Ge (right panels) at two different temperatures, T=0.86 MeV and T=1.72 MeV. For each temperature we show the spectra obtained by using and without using the Brink hypothesis (lower and upper panels on each plot, respectively).

In Fig. 8 we show the normalized spectra of emitted neutrino-antineutrino pairs by 56 Fe and 82 Ge at two different temperatures, T=0.86 and 1.72 MeV. The spectra are computed in the QPM-TQRPA and in the Skyrme-TQRPA with different Skyrme functionals. Note that, for a clearer presentation, the spectra are folded by the Breit-Wigner function with a width of 1 MeV. We also show the spectra obtained by applying the Brink hypothesis. In the latter case we approximate the GT_0 thermal strength function in Eq. (21) by the QRPA ground-state GT_0 strength distribution.

Although the details of the spectra vary between different calculations, some essential features are the same. Namely, at T = 0.86 MeV the spectrum is dominated by two peaks. The peaks around 2.5 MeV originate from thermally unblocked low-energy transitions, while the main peaks around 9 MeV correspond to neutrino pairs emitted due to decay of the thermally excited GT_0 resonance. At T = 1.72 MeV, the low-energy pairs disappear from the spectrum and neutrino emission is strongly dominated by the deexcitation of the GT₀ resonance. It is interesting that neutrino spectra calculated with and without application of the Brink hypothesis look similar, but in the latter case they are shifted to lower energies. As seen from the figure, the shift is more pronounced for the low-energy part of the spectrum. Note also that, in ⁸²Ge, the spectrum obtained without applying the Brink hypothesis is somewhat broader than that obtained by using the Brink

In Fig. 9 we display the energy centroid $\langle E_{\nu\overline{\nu}} \rangle$ for the spectrum of emitted neutrino pairs as a function of temperature.

As is evident from the figure, regardless of the effective forces we use, $\langle E_{\nu\overline{\nu}}\rangle$ rises rapidly with temperature until $T\approx 1.0$ MeV. At higher temperatures, the energy centroid becomes nearly temperature independent and its value is determined by the energy of the GT $_0$ resonance. The value of $\langle E_{\nu\overline{\nu}}\rangle$ obtained with the different Skyrme functionals varies over the energy interval between 8 and 10 MeV. For both nuclei, the SkM* force gives the largest values, while SGII predicts the smallest one.

In Fig. 10 we illustrate the temperature dependence of the emission rates for ⁵⁶Fe and ⁸²Ge computed by using the Skyrme-TQRPA thermal strength functions. For comparison, we also show the results from Ref. [15] obtained within the

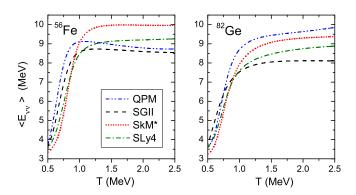


FIG. 9. The energy centroid for the spectrum of emitted neutrinos as a function of temperature.

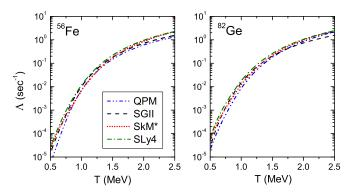


FIG. 10. Neutrino-antineutrino pair emission rates for 56 Fe and 82 Ge as functions of temperature.

QPM-TQRPA calculations. As expected, the emission rate demonstrates a strong thermal enhancement and from the above discussion it is clear that the main reason for that is the thermal population and the subsequent decay of the GT_0 resonance. The emission rates calculated with various residual forces differ by up to a factor five and the difference is most significant at low temperatures.

IV. CONCLUSION

Cross sections and rates for neutral-current neutrinonucleus reactions have been calculated at supernova conditions for the two representative nuclei ⁵⁶Fe and ⁸²Ge. The thermal effects were treated within the thermal quasiparticle randomphase approximation combined with Skyrme energy density functional theory.

The calculations with three different Skyrme functionals show the same thermal effects on the GT_0 strength function as those found in a previous study based on the QPM-TQRPA model. In particular, increasing the temperature shifts the GT_0 centroid to lower energies and makes possible low-energy GT_0 transitions. However, the Skyrme-based calculations predict larger strengths of thermally unblocked low-energy transitions than those obtained within the QPM-TQRPA. Moreover, since the detailed balance principle is fulfilled in the TQRPA, this difference leads to larger strengths for negative-energy GT_0 transitions.

The present calculations reveal the same thermal effects on the inelastic neutrino-nucleus scattering cross section as the QPM-TQRPA model and the hybrid-model calculations. Namely, the reaction thresholds are removed at finite temperature and the cross sections for low-energy neutrinos are significantly enhanced. However, due to a larger strength of thermally unblocked low- and negative-energy transitions, the low-energy cross-sections calculated with the Skyrme forces are larger than those obtained within the other approaches. It is interesting to note that different Skyrme forces predict finite-temperature cross sections which do not differ significantly.

Considering neutrino-pair emission, it was found that, at low temperatures, the spectrum of emitted neutrinos is quite sensitive to details of the GT_0 strength distribution. Moreover, the spectrum calculated without assuming the Brink hypothesis is shifted to somewhat lower energies. It

has been demonstrated that temperature increase leads to a considerable enhancement of the emission rate due to thermal population of the GT_0 resonance. For the temperatures considered, the absolute spread in the emission rates computed with different TQRPA models is less than an order of magnitude.

The present study can be considered as a first step toward a reliable description of supernova neutrino-nucleus processes in a self-consistent microscopic approach. Based on the TFD formalism, the method allows us to evaluate the cross sections and rates in a thermodynamically consistent way, i.e., without assuming the Brink hypothesis and without violation the detailed-balance principle. The approach is not restricted by iron-group nuclei and can be applied for more massive neutron-rich nuclei where the shell-model diagonalization approach is not feasible. Further improvements and extensions of the current version of the model will be made along the lines discussed below.

In our RPA calculations we explore a Landau–Migdal form of the residual interaction which does not include the spin-orbit term. Consequently, our calculations are not, strictly speaking, fully self-consistent. The spin-orbit term of the residual interaction has been shown to be very small in the case of charge-exchange GT excitations [32]. Nevertheless, to explicitly estimate the effect of the two-body spin-orbit residual interaction on the charge-neutral GT mode, fully self-consistent Skyrme-RPA calculations are needed.

In the present study we consider Skyrme parametrizations that do not include the tensor force. However, the tensor force may play an important role in both ground-state and excited-state properties [33] and, therefore, needs to be taken into account. For charge-exchange GT excitations, the effects of tensor correlations have been analyzed in Ref. [34] by using self-consistent Hartree-Fock + RPA calculations with the Skyrme interaction SIII. It was found that tensor correlations are quite strong in that case and lead to a lowering of the main GT peak by about 2 MeV in 90Zr and 208Pb, which is accompanied by a shift of a sizable fraction of the energy weighted sum rule to the energy region above 30 MeV. If the same effects are present for charge-neutral GT excitations, the inclusion of tensor forces would effect the low-energy cross sections as well as the energy distribution of scattered and emitted neutrinos.

Our present calculations are limited by the RPA level and do not include many-body correlations, which are responsible for the detailed fragmentation of the thermal strength function. The fragmentation is important at low neutrino energies when cross sections and rates are sensitive to the details of GT₀ strength distribution. Moreover, due the mixing of RPA states with more complex (e.g., 2p-2h) configurations, some part of the GT₀ strength may be shifted to higher energies, as was found for the charge-exchange GT strength [35]. This effect should be important for the neutrino pair production. Since the phase factor E^5 in Eq. (21) favors the contribution from higher energies, the upward shift of the GT₀ strength can result in more energetic neutrinos emitted at $T \gtrsim 1 \,\text{MeV}$ than is shown in Figs. 8 and 9. In cold nuclei, the inclusion of higher-order correlations beyond the RPA level was considered within the QPM [16] by coupling of one-phonon states with two-phonon

configurations. By exploiting a separable approximation for the Skyrme interaction one could consider phonon coupling at finite temperature within a self-consistent theory. This is planned for future work.

ACKNOWLEDGMENT

This work was supported by the Heisenberg-Landau Program.

APPENDIX

Within the TQRPA, thermal phonons are defined as a linear superposition of creation and annihilation operators of thermal quasiparticle pairs,

$$Q_{JMi}^{\dagger} = \frac{1}{2} \sum_{\tau=n,p} \sum_{j_{1}j_{2}}^{\tau} \left\{ \psi_{j_{1}j_{2}}^{Ji} \left[\beta_{j_{1}}^{\dagger} \beta_{j_{2}}^{\dagger} \right]_{M}^{J} + \widetilde{\psi}_{j_{1}j_{2}}^{Ji} \left[\widetilde{\beta}_{\overline{j_{1}}}^{\dagger} \widetilde{\beta}_{\overline{j_{2}}}^{\dagger} \right]_{M}^{J} + i \eta_{j_{1}j_{2}}^{Ji} \left[\beta_{j_{1}}^{\dagger} \widetilde{\beta}_{\overline{j_{2}}}^{\dagger} \right]_{M}^{J} + i \widetilde{\eta}_{j_{1}j_{2}}^{Ji} \left[\beta_{j_{1}}^{\dagger} \widetilde{\beta}_{j_{2}}^{\dagger} \right]_{M}^{J} + \phi_{j_{1}j_{2}}^{Ji} \left[\beta_{\overline{j_{1}}} \widetilde{\beta}_{\overline{j_{2}}} \right]_{M}^{J} + i \widetilde{\xi}_{j_{1}j_{1}}^{Ji} \left[\beta_{j_{1}} \widetilde{\beta}_{j_{2}} \right]_{M}^{J} + i \widetilde{\xi}_{j_{1}j_{1}}^{Ji} \left[\beta_{j_{1}} \widetilde{\beta}_{j_{2}} \right]_{M}^{J} \right\}. \tag{A1}$$

To clarify the physical meaning of different terms in Eq. (A1), we note that the creation of a negative energy tilde thermal quasiparticle corresponds to the annihilation of a thermally excited Bogoliubov quasiparticle or, which is the same, to the creation of a quasihole state (see Ref. [36] for more details). Therefore, at finite temperature, single-particle transitions involve excitations of three types: (1) two-quasiparticle excitations described by the operator $\beta_{j_1}^{\dagger}\beta_{j_2}^{\dagger}$ and having energy $\varepsilon_{j_1j_2}^{(-)}=\varepsilon_{j_1}-\varepsilon_{j_2}$, and (3) two-quasihole excitations described by the operator $\beta_{j_1}^{\dagger}\widetilde{\beta}_{j_2}^{\dagger}$ and having energy $\varepsilon_{j_1j_2}^{(-)}=\varepsilon_{j_1}-\varepsilon_{j_2}$, and (3) two-quasihole excitations described by the operator $\widetilde{\beta}_{j_1}^{\dagger}\widetilde{\beta}_{j_2}^{\dagger}$ and having energy $-\varepsilon_{j_1j_2}^{(+)}$. The last two types are possible only at $T \neq 0$. Therefore, due to single-particle transitions involving the annihilation of thermally excited Bogoliubov quasiparticles, the spectrum of thermal phonons contains negative- and low-energy states that do not exist at zero temperature. These "new" phonon states can be interpreted as thermally unblocked transitions between nuclear excited states.

In what follows we consider phonons of unnatural parity $\pi = -(-1)^J$. They are generated by the $L = J \pm 1$ components of the residual interaction (10). To find the energy and the structure of the thermal phonons we apply the equation-of-motion method

$$\langle |\delta Q, [\mathcal{H}, Q^{\dagger}]] | \rangle = \omega(T) \langle |[\delta Q, Q^{\dagger}]| \rangle \tag{A2}$$

under two additional constraints: (a) the phonon operators obey Bose commutation relations, and (b) the phonon vacuum obeys the thermal-state condition (4). The first constraint leads to the normalization condition for the phonon amplitudes:

$$\frac{1}{2} \sum_{\tau=n,p} \sum_{j_1,j_2}^{\tau} \left(\psi_{j_1j_2}^{Ji} \psi_{j_1j_2}^{Ji'} + \widetilde{\psi}_{j_1j_2}^{Ji} \widetilde{\psi}_{j_1j_2}^{Ji'} + \eta_{j_1j_2}^{Ji} \eta_{j_1j_2}^{Ji'} + \widetilde{\eta}_{j_1j_2}^{Ji} \widetilde{\eta}_{j_1j_2}^{Ji'} - \phi_{j_1j_2}^{Ji} \phi_{j_1j_2}^{Ji'} - \widetilde{\phi}_{j_1j_2}^{Ji} \widetilde{\phi}_{j_1j_2}^{Ji'} - \xi_{j_1j_2}^{Ji} \xi_{j_1j_2}^{\lambda i'} - \widetilde{\xi}_{j_1j_2}^{Ji} \widetilde{\xi}_{j_1j_2}^{Ji'} \right) = \delta_{ii'}, \quad (A3)$$

while the last assumption yields the following relations between amplitudes:

$$\begin{pmatrix} \widetilde{\psi} \\ \widetilde{\phi} \end{pmatrix}_{j_1 j_2}^{Ji} = \frac{y_{j_1} y_{j_2} - e^{-\omega_{Ji}/2T} x_{j_1} x_{j_2}}{e^{-\omega_{Ji}/2T} y_{j_1} y_{j_2} - x_{j_1} x_{j_2}} \begin{pmatrix} \phi \\ \psi \end{pmatrix}_{j_2 j_3}^{Ji}, \quad \begin{pmatrix} \widetilde{\eta} \\ \widetilde{\xi} \end{pmatrix}_{j_1 j_2}^{Ji} = \frac{y_{j_1} x_{j_2} - e^{-\omega_{Ji}/2T} x_{j_1} y_{j_2}}{e^{-\omega_{Ji}/2T} y_{j_1} x_{j_2} - x_{j_1} y_{j_2}} \begin{pmatrix} \xi \\ \eta \end{pmatrix}_{j_1 j_2}^{Ji}. \tag{A4}$$

Here, x_j and y_j ($x_j^2 + y_j^2 = 1$) are the coefficients of the so-called thermal transformation which establishes a connection between Bogoliubov and thermal quasiparticles. Note that y_j are given by the nucleon Fermi–Dirac function and they define a number of thermally excited Bogoliubov quasiparticles in the thermal vacuum (see Ref. [36] for more details).

To derive the TQRPA equations it is convenient to introduce the following linear combinations of amplitudes:

$$\begin{pmatrix} g \\ w \end{pmatrix}_{j_1 j_2}^{Ji} = \psi_{j_1 j_2}^{Ji} \pm \phi_{j_1 j_2}^{Ji}, \quad \begin{pmatrix} \widetilde{g} \\ \widetilde{w} \end{pmatrix}_{j_1 j_2}^{Ji} = \widetilde{\psi}_{j_1 j_2}^{Ji} \pm \widetilde{\phi}_{j_1 j_2}^{Ji}, \quad \begin{pmatrix} t \\ s \end{pmatrix}_{j_1 j_2}^{Ji} = \eta_{j_1 j_2}^{Ji} \pm \xi_{j_1 j_2}^{Ji}, \quad \begin{pmatrix} \widetilde{t} \\ \widetilde{s} \end{pmatrix}_{j_1 j_2}^{Ji} = \widetilde{\eta}_{j_1 j_2}^{Ji} \pm \widetilde{\xi}_{j_1 j_2}^{Ji}.$$
 (A5)

Then, from Eq. (A4), it follows that

$$\begin{pmatrix} g \\ w \end{pmatrix}_{j_{1}j_{2}}^{Ji} = \left(x_{j_{1}} x_{j_{2}} - e^{-\omega_{Ji}/2T} y_{j_{1}} y_{j_{2}} \right) \begin{pmatrix} G \\ W \end{pmatrix}_{j_{1}j_{2}}^{Ji}, \quad \begin{pmatrix} \widetilde{g} \\ \widetilde{w} \end{pmatrix}_{j_{1}j_{2}}^{Ji} = \mp \left(y_{j_{1}} y_{j_{2}} - e^{-\omega_{Ji}/2T} x_{j_{1}} x_{j_{2}} \right) \begin{pmatrix} G \\ W \end{pmatrix}_{j_{1}j_{2}}^{Ji}, \\
\begin{pmatrix} t \\ s \end{pmatrix}_{j_{1}j_{2}}^{Ji} = \left(x_{j_{1}} y_{j_{2}} - e^{-\omega_{Ji}/2T} y_{j_{1}} x_{j_{2}} \right) \begin{pmatrix} T \\ S \end{pmatrix}_{j_{1}j_{2}}^{Ji}, \quad \begin{pmatrix} \widetilde{t} \\ \widetilde{s} \end{pmatrix}_{j_{1}j_{2}}^{Ji} = \mp \left(y_{j_{1}} x_{j_{2}} - e^{-\omega_{Ji}/2T} x_{j_{1}} y_{j_{2}} \right) \begin{pmatrix} T \\ S \end{pmatrix}_{j_{1}j_{2}}^{Ji}, \quad (A6)$$

where G, W, T, and S are normalized according to

$$\frac{1}{2} \sum_{\tau=p,n} \sum_{j_1,j_2}^{\tau} \left(G_{j_1,j_2}^{Ji} W_{j_1,j_2}^{Ji'} \left(1 - y_{j_1}^2 - y_{j_2}^2 \right) - T_{j_1,j_2}^{Ji} S_{j_1,j_2}^{Ji'} \left(y_{j_1}^2 - y_{j_2}^2 \right) \right) = \delta_{ii'} / (1 - e^{-\omega_{Ji}/T}). \tag{A7}$$

From the equation of motion (A2) we get the system of TQRPA equations for the unknown variables G, W, T, and S and phonon energies,

$$G_{j_{1}j_{2}}^{Ji} = \frac{\omega_{Ji}}{\varepsilon_{j_{1}j_{2}}^{(+)}} W_{j_{1}j_{2}}^{Ji}, \quad T_{j_{1}j_{2}}^{Ji} = \frac{\omega_{Ji}}{\varepsilon_{j_{1}j_{2}}^{(-)}} S_{j_{1}j_{2}}^{Ji},$$

$$\left[\varepsilon_{j_{1}j_{2}}^{(+)}\right]^{2} W_{j_{1}j_{2}}^{Ji} - \frac{\varepsilon_{j_{1}j_{2}}^{(+)}}{\hat{j}^{2}} \sum_{k=1}^{N} \sum_{L=J\mp 1} g_{j_{1}j_{2}}^{(LJk)} u_{j_{1}j_{2}}^{(-)} \left\{ \left(\kappa_{0}^{(k)} + \kappa_{1}^{(k)}\right) D_{LJk}^{i}(\tau) + \left(\kappa_{0}^{(k)} - \kappa_{1}^{(k)}\right) D_{LJk}^{i}(-\tau) \right\} = \omega_{Ji}^{2} W_{j_{1}j_{2}}^{Ji},$$

$$\left[\varepsilon_{j_{1}j_{2}}^{(-)}\right]^{2} S_{j_{1}j_{2}}^{Ji} - \frac{\varepsilon_{j_{1}j_{2}}^{(-)}}{\hat{j}^{2}} \sum_{k=1}^{N} \sum_{L=J\mp 1} g_{j_{1}j_{2}}^{(LJk)} v_{j_{1}j_{2}}^{(+)} \left\{ \left(\kappa_{0}^{(k)} + \kappa_{1}^{(k)}\right) D_{LJk}^{i}(\tau) + \left(\kappa_{0}^{(k)} - \kappa_{1}^{(k)}\right) D_{LJk}^{i}(-\tau) \right\} = \omega_{Ji}^{2} S_{j_{1}j_{2}}^{Ji}, \quad (A8)$$

where

$$D_{LJk}^{i}(\tau) = \sum_{j_1,j_2}^{\tau} g_{j_1,j_2}^{(LJk)} \left\{ u_{j_1,j_2}^{(-)} \left(1 - y_{j_1}^2 - y_{j_2}^2 \right) W_{j_1,j_2}^{Ji} - v_{j_1,j_2}^{(+)} \left(y_{j_1}^2 - y_{j_2}^2 \right) S_{j_1,j_2}^{Ji} \right\}.$$

In the above equations we introduced the following combinations of the Bogoliubov (u,v) coefficients: $u_{j_1j_2}^{(-)} = u_{j_1}v_{j_2} - v_{j_1}u_{j_2}$,

 $v_{j_1j_2}^{(+)} = u_{j_1}u_{j_2} + v_{j_1}v_{j_2}$.
Because of the separable form of the residual interaction, the TQRPA equations can be reduced to the set of equations for

$$\begin{pmatrix} \mathcal{M}_{J-1,J-1} - 1 & \mathcal{M}_{J-1,J+1} \\ \mathcal{M}_{J+1,J-1} & \mathcal{M}_{J+1,J+1} - 1 \end{pmatrix} \begin{pmatrix} \mathcal{D}_{J-1,J} \\ \mathcal{D}_{J+1,J} \end{pmatrix} = 0.$$
(A9)

Here $\mathcal{M}_{L,L'}$ is the $2N \times 2N$ matrix

$$\mathcal{M}_{LL'}^{kk'} = \begin{pmatrix} \left(\kappa_0^{(k')} + \kappa_1^{(k')}\right) \mathcal{X}_{LL'}^{kk'}(p) & \left(\kappa_0^{(k')} - \kappa_1^{(k')}\right) \mathcal{X}_{LL'}^{kk'}(p) \\ \left(\kappa_0^{(k')} - \kappa_1^{(k')}\right) \mathcal{X}_{LL'}^{kk'}(n) & \left(\kappa_0^{(k')} + \kappa_1^{(k')}\right) \mathcal{X}_{LL'}^{kk'}(p) \end{pmatrix}, \quad 1 \leqslant k, \quad k' \leqslant N,$$
(A10)

with the following matrix elements $\mathcal{X}_{LL'}^{kk'}(\tau)$:

$$\mathcal{X}_{LL'}^{kk'}(\tau) = \frac{1}{\hat{J}^2} \sum_{j_1,j_2}^{\tau} g_{j_1,j_2}^{(LJk)} g_{j_1,j_2}^{(L'Jk')} \left\{ \frac{\varepsilon_{j_1,j_2}^{(+)} \left[u_{j_1,j_2}^{(-)} \right]^2}{\left[\varepsilon_{j_1,j_2}^{(+)} \right]^2 - \omega^2} \left(1 - y_{j_1}^2 - y_{j_2}^2 \right) - \frac{\varepsilon_{j_1,j_2}^{(-)} \left[v_{j_1,j_2}^{(+)} \right]^2}{\left[\varepsilon_{j_1,j_2}^{(-)} \right]^2 - \omega^2} \left(y_{j_1}^2 - y_{j_2}^2 \right) \right\}.$$
(A11)

The 2N-vector \mathcal{D}_{LJ} has the components

$$\mathcal{D}_{LJk} = \begin{pmatrix} D_{LJk}(p) \\ D_{LJk}(n) \end{pmatrix}, \quad 1 \leqslant k \leqslant N.$$

Thus, the TQRPA eigenvalues ω_{Ji} are the roots of the secular equation

$$\det\begin{pmatrix} \mathcal{M}_{J-1,J-1} - 1 & \mathcal{M}_{J-1,J+1} \\ \mathcal{M}_{J+1,J-1} & \mathcal{M}_{J+1,J+1} - 1 \end{pmatrix} = 0,$$
(A12)

while the phonon amplitudes corresponding to the TQRPA eigenvalue ω_{Ii} are determined by Eqs. (A5), (A6), and (A8), taking into account the normalization condition (A7).

^[1] H.-T. Janka, K. Langanke, A. Marek, G. Martínez-Pinedo, and B. Müller, Phys. Rep. 442, 38 (2007).

^[2] K. Balasi, K. Langanke, and G. Martínez-Pinedo, Prog. Part. Nucl. Phys. 85, 33 (2015).

^[3] G. M. Fuller and B. S. Meyer, Astrophys. J. 376, 701 (1991).

^[4] B. Pontecorvo, Phys. Lett. 1, 287 (1962).

^[5] J. Sampaio, K. Langanke, G. Martínez-Pinedo, and D. Dean, Phys. Lett. B **529**, 19 (2002).

^[6] A. Juodagalvis, K. Langanke, G. Martínez-Pinedo, W. Hix, D. Dean, and J. Sampaio, Nucl. Phys. A 747, 87 (2005).

P. B. Radha, D. J. Dean, S. E. Koonin, K. Langanke, and P. Vogel, Phys. Rev. C 56, 3079 (1997).

- [8] G. W. Misch, G. M. Fuller, and B. A. Brown, Phys. Rev. C 90, 065808 (2014).
- [9] A. A. Dzhioev and A. I. Vdovin, Int. J. Mod. Phys. E 18, 1535 (2009).
- [10] Y. Takahashi and H. Umezawa, Int. J. Mod. Phys. B 10, 1755 (1996).
- [11] H. Umezawa, H. Matsumoto, and M. Tachiki, *Thermo Field Dynamics and Condensed States* (North-Holland, Amsterdam, 1982).
- [12] I. Ojima, Ann. Phys. (NY) 137, 1 (1981).
- [13] A. Dzhioev, A. Vdovin, V. Ponomarev, and J. Wambach, Phys. At. Nucl. 74, 1162 (2011).
- [14] A. A. Dzhioev, A. I. Vdovin, J. Wambach, and V. Y. Ponomarev, Phys. Rev. C 89, 035805 (2014).
- [15] A. Dzhioev and A. Vdovin, Phys. At. Nucl. 77, 1166 (2014).
- [16] V. G. Soloviev, Theory of Atomic Nuclei: Quasiparticles and Phonons (Taylor & Francis, Philadelphia, 1992).
- [17] N. Van Giai, C. Stoyanov, and V. V. Voronov, Phys. Rev. C 57, 1204 (1998).
- [18] A. P. Severyukhin, C. Stoyanov, V. V. Voronov, and N. Van Giai, Phys. Rev. C 66, 034304 (2002).
- [19] P. F. Bortignon, A. Bracco, and R. A. Broglia, *Giant Resonances*. Nuclear Structure at Finite Temperature (Harwood Academy, New York, 1998).
- [20] G. Bertsch and S. Tsai, Phys. Rep. 18, 125 (1975).
- [21] N. V. Giai and H. Sagawa, Phys. Lett. B 106, 379 (1981).
- [22] J. Cooperstein and J. Wambach, Nucl. Phys. A 420, 591 (1984).

- [23] E. Chabanat, P. Bonche, P. Haensel, J. Meyer, and R. Schaeffer, Nucl. Phys. A 635, 231 (1998).
- [24] J. Bartel, P. Quentin, M. Brack, C. Guet, and H.-B. Håkansson, Nucl. Phys. A 386, 79 (1982).
- [25] A. L. Goodman, Nucl. Phys. A 352, 30 (1981).
- [26] J. Rapaport, T. Taddeucci, T. Welch, C. Gaarde, J. Larsen, D. Horen, E. Sugarbaker, P. Koncz, C. Foster, C. Goodman, C. Goulding, and T. Masterson, Nucl. Phys. A 410, 371 (1983).
- [27] T. Rönnqvist, H. Condé, N. Olsson, E. Ramström, R. Zorro, J. Blomgren, A. Håkansson, A. Ringbom, G. Tibell, O. Jonsson, L. Nilsson, P.-U. Renberg, S. Y. van der Werf, W. Unkelbach, and F. P. Brady, Nucl. Phys. A 563, 225 (1993).
- [28] B. Castel and I. Hamamoto, Phys. Lett. B 65, 27 (1976).
- [29] D. R. Bes, R. A. Broglia, and B. Nilsson, Phys. Rep. 16, 1 (1975).
- [30] I. S. Towner, in *Symmetries and Fundamental Interactions in Nuclei*, edited by W. C. Haxton and E. M. Henley (World Scientific, Singapore, 1995), p. 183.
- [31] T. Fischer, K. Langanke, and G. Martínez-Pinedo, Phys. Rev. C 88, 065804 (2013).
- [32] S. Fracasso and G. Colò, Phys. Rev. C 76, 044307 (2007).
- [33] H. Sagawa and G. Colò, Prog. Part. Nucl. Phys. 76, 76 (2014).
- [34] C. Bai, H. Sagawa, H. Zhang, X. Zhang, G. Colò, and F. Xu, Phys. Lett. B 675, 28 (2009).
- [35] G. F. Bertsch and I. Hamamoto, Phys. Rev. C 26, 1323 (1982).
- [36] A. A. Dzhioev, A. I. Vdovin, V. Y. Ponomarev, J. Wambach, K. Langanke, and G. Martínez-Pinedo, Phys. Rev. C 81, 015804 (2010).