Constraints in modeling the quasielastic response in inclusive lepton-nucleus scattering

R. González-Jiménez[®],¹ M. B. Barbaro[®],² J. A. Caballero[®],³ T. W. Donnelly[®],⁴ N. Jachowicz[®],⁵ G. D. Megias[®],^{3,6} K. Niewczas[®],^{7,5} A. Nikolakopoulos[®],⁵ and J. M. Udías[®]¹

¹Grupo de Física Nuclear, Departamento de Estructura de la Materia, Física Térmica y Electrónica, Facultad de Ciencias Físicas, Universidad Complutense de Madrid and IPARCOS, CEI Moncloa, Madrid 28040, Spain

²Dipartimento di Fisica, Università di Torino and INFN, Sezione di Torino, 10125 Torino, Italy

³Departamento de Física Atómica, Molecular y Nuclear, Universidad de Sevilla, 41080 Sevilla, Spain

⁴Center for Theoretical Physics, Laboratory for Nuclear Science and Department of Physics, Massachusetts Institute of Technology,

Cambridge, Massachusetts 02139, USA

⁵Department of Physics and Astronomy, Ghent University, B-9000 Gent, Belgium

⁶IN2P3-CNRS, Laboratoire Leprince-Ringuet, Palaiseau 91120, France

⁷Institute of Theoretical Physics, University of Wrocław, 50-204, Wrocław, Poland

(Received 16 September 2019; published 14 January 2020)

We show that the quasielastic (QE) response calculated with the superscaling approach (SuSAv2) model, that relies on the scaling phenomenon observed in the analysis of (e, e') data and on the relativistic mean-field theory, is very similar to that from a relativistic distorted-wave impulse approximation model when only the real part of the optical potentials is employed. The coincidence between the results from these two completely independent approaches, which satisfactorily agree with the inclusive data, reinforces the reliability of the quasielastic predictions stemming from both models and sets constraints for the QE response. We also study the low-energy and momentum-transfer region of the inclusive response by confronting the results of the relativistic mean-field model with those of the Hartree-Fock continuum random-phase approximation model, which accounts for nuclear long-range correlations. Finally, we present a comparison of our results with the three data sets.

DOI: 10.1103/PhysRevC.101.015503

I. INTRODUCTION

The study of electron-nucleus scattering continues to be the main source of knowledge for the understanding of neutrinonucleus interactions. The vector part of the interaction can be inferred directly from electron scattering and the influence of the nuclear medium is identical in both processes. Consequently, the comparison with electron scattering data is a necessary test for any theoretical approach aiming at modeling the neutrino-nucleus interaction.

Many different reaction channels contribute to the leptonnucleus cross section. Looking at the primary vertex, the lepton can interact, depending on the transferred momentum and energy, via elastic scattering, collective nuclear excitations, discrete resonances, quasielastic (QE) scattering, multinucleon knockout processes, one- and two-pion production, and other processes typically encompassed in the deep-inelastic scattering (DIS) response. On top of that, the secondary interactions of the outgoing hadron(s) with the residual system may lead to very complex final states with high hadron multiplicities. The final goal of Monte Carlo (MC) neutrino event generators (NuWro [1], GENIE [2], NEUT [3], and GiBUU [4]) is to model all these reactions. A simpler case is the inclusive process, defined as the one in which only the scattered lepton is detected. In neutrino-oscillation experiments, this is the main signal in the far Cherenkov-like detectors [5]. Hence, a minimum requirement for MC generators is that, after integration over the hadron (undetected) variables, they should be able to provide "good" inclusive results.

Many investigations have been devoted to the study of the inclusive response for several decades [6,7]. This is consistent with the fact that, from a theoretical point of view, the description of inclusive processes is simpler than other scenarios where specific knowledge of the final hadron multiplicities is needed, and, consequently, one needs to account for the effects produced by the propagation of the knock-out nucleon through the nuclear medium. On the contrary, the inclusive case can be properly described by simply computing the self-energy of the propagating nucleon without the need to track the details of the secondary excitations in the final state. This can be done efficiently by using the mean-field-based models with the final nucleon described as a wave function distorted by the average potential produced by the residual nucleus. Although this formalism is entirely based on the impulse approximation, namely one-body currents and singleparticle equations, the model incorporates effective potentials that can account for effects beyond the mean field captured from the analysis of data. This is the case of the phenomenological energy-dependent complex optical potentials fitted to nucleon-nucleus scattering data. The inclusive responses, i.e., no flux lost, can be handled by simply removing the imaginary (absortive) terms in the potentials. For the quasielastic peak,

this yields results that are numerically very similar to the, formally more sound, incorporation of inelasticities represented in the full complex optical potential which is acomplished by the relativistic Green function [8–10]. Here the flux lost into inelastic channels, represented by the imaginary term of the optical potential fitted to proton-nucleus elastic scattering, is recovered by a formal summation on those inelastic channels. Other descriptions of the inclusive responses are based on the use of spectral function models plus convolution approach [11,12], the local Fermi gas approach including randomphase approximation correlations [13–15], the Green function Monte Carlo method [16], and the scaling properties fulfilled by (e, e') data [17–20].

It is important to point out that the extremely complicated many-body coupled-channels configurations contributing to the inclusive scattering cross sections make it extremely difficult to solve the problem consistently. One needs to resort to approximate models that emphasize different degrees of freedom and account for several ingredients of the process. Although these approaches build the inclusive responses from many different contributions, they can lead to similar results. In most of the cases, the various contributions to the inclusive signal can significantly overlap with each other, making it difficult to experimentally separate the different reaction channels. This is the case, for instance, for the QE and the twonucleon knockout responses. This difficulty to disentangle without ambiguity the role of each contribution explains why different models, with very different ingredients, can produce similar inclusive results. As an example, the predictions from GiBUU in Ref. [21] and those from the superscaling approach (SuSAv2) model of Ref. [22] agree to a large extent when compared to inclusive (e, e') data, while each contribution separately, e.g., the QE and two-particle-two-hole channels, show important discrepancies.

In this work we focus on QE scattering. We show the results of the SuSAv2 and different mean-field-based models at low, intermediate, and high values of the momentum transfer q. We aim at pointing out under which conditions they fail or they do a good job, explaining the reasons in each case. Finally, by comparing the results of these different approaches over a broad energy range, we are able to set constraints on the modeled QE responses.

The outline of this work is as follows. In Sec. II we illustrate the models. In Sec. III we show and discuss the scaling functions obtained with the different approaches. In Sec. IV we compare our predictions with recent (e, e') Jefferson Laboratory (JLab) data. Our conclusions are presented in Sec. V.

II. MODELS

All of the models employed here are based on the impulse approximation, namely the primary interaction is assumed to be that of the probe with a single bound nucleon that is knocked out and further propagates in the nuclear medium, experiencing final-state interactions. In what follows we will differentiate between mean-field models and SuSAv2.

In the mean-field models, the inclusive differential cross section is obtained from the exclusive one by integration over the final nucleon variables and performing a sum over the occupied shells. In the relativistic models the fixed-energy Dirac equation is solved using scalar and vector potentials, while in the Hartree-Fock (HF) continuum random-phase approximation (CRPA) approach, the single-particle Schrödinger equation with the Skyrme-based HF potential is used.

The *relativistic mean-field models* presented in this work differ only in the treatment of the knockout nucleon wave function. These are summarized as follows:

- (i) Relativistic plane-wave impulse approximation (RP-WIA): The final nucleon is described by a relativistic plane wave.
- (ii) RPWIA($p_N > k_F$): The final nucleon is a relativistic plane wave but if the nucleon has a momentum lower than a given Fermi momentum k_F , then the cross section is set to zero. This is the way of accounting for the Pauli blocking in Fermi gas-based models, where the nucleons are labeled by their momenta. In models for finite nuclear matter, however, this procedure is not consistent because nucleons have well-defined energy and angular-momentum quantum numbers but they are not momentum eigenstates, so Pauli blocking should be ensured by simply using orthogonal states. More details can be found in Ref. [23].
- (iii) Pauli-blocked RPWIA (PB-RPWIA): The final nucleon wave function is constructed as a plane wave that has been corrected for the overlap with the initial state. Thus, initial and final states are orthogonal and this removes spurious contributions to the inclusive result. More details can be found in Ref. [23].
- (iv) Relativistic mean-field (RMF): The final nucleon is a scattering solution of the same Dirac equation used to describe the bound state. Hence, orthogonality and rescattering of the nucleon in the final state are naturally included. This potential is energy independent which, eventually, results in modifications of the QE response that are too large at high energies when compared with the data. The phenomenology tells us that the interaction of the nucleon with the residual nuclear system should weaken at large energies; this would force the RMF potential to include some energy dependence, as will be done in the ED-RMF model described below.
- (v) EDAD1 and EDAI: The final nucleon travels under the effect of phenomenological relativistic optical potentials that were adjusted to reproduce elastic proton-nucleus scattering data in the range $22 < T_p < 1100$ MeV, with T_p the kinetic energy of the proton in the laboratory frame [24,25]. The energy-dependent *A*-dependent fit-1 potential (EDAD1) was fitted to reproduce scattering data on a large set of target nuclei, from carbon to lead. The energy-dependent *A*-independent potentials were fitted to proton-carbon (EDAI-C) and proton-calcium (EDAI-Ca) data only. In this work, we focus on the inclusive (e, e') cross section, where the contributions from all inelastic channels should be retained; therefore, to be

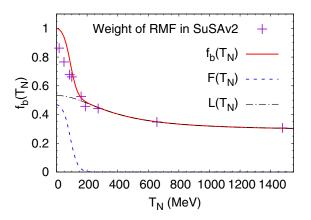


FIG. 1. Blending function in the ED-RMF model. The crosses correspond to the weight of the RMF contribution in the SuSAv2 [31], as explained in Ref. [23].

consistent with flux conservation, we take only the real part of these potentials [9,26–30]. Notice that the strength of the potential gets smaller at larger energies.

(vi) Energy-dependent RMF (ED-RMF): The potentials describing the motion of the knocked-out nucleon are the RMF scalar (S) and vector (V) potentials but multiplied by a "blending function" $f_b(T_N)$ that scales them down as the kinetic energy of the scattered nucleon increases (Fig. 1). The function $f_b(T_N)$ is inspired by the SuSAv2 analysis presented in Ref. [31] and is explained in Ref. [23]. This function is parametrized as follows: $f_b(T_N) = L(T_N) + F(T_N)$, with *L* and *F* the Lorenztian- and Fermi-like functions

given by

$$L(T_N) = \frac{0.85}{(T_N/200)^2 + 3.5} + 0.29,$$
 (1)

$$F(T_N) = \frac{0.48}{\exp[(T_N - 90)/23] + 1}.$$
 (2)

 T_N is in the laboratory frame and in MeV.

This approach is similar to the EDAD1 and EDAI discussed above in the sense that it uses real potentials that decrease with energy; however, it presents some advantages: (i) for knockout nucleons with small energies ($T_p < 100$ MeV), consequently, when the overlap between initial and final state is non-negligible, the ED-RMF potentials essentially coincide with the original RMF ones, preventing nonorthogonality issues (similar approaches were employed in Refs. [10,29]); (ii) for scattered nucleons with larger energies $(T_p > 1100 \text{ MeV})$ the potentials tend to a minimum value (following the behavior suggested by the SuSAv2 model). This avoids the problem of the optical potentials when they need to be used outside the region of the fit. The ED-RMF is explained in more detail in Ref. [23].

In Fig. 2 we show the scalar and vector potentials of the RMF, ED-RMF, EDAD1, and EDAI-C approaches, represented as functions of position r. Each panel corresponds to a different kinetic energy of the outgoing nucleon. The RMF potentials are energy independent, and the others decrease with increasing energies. In Figs. 2(a) and 2(b), corresponding to very small T_p , the ED-RMF potentials are very close to the RMF one, solving the orthogonalization problem in this energy region that is the most sensitive to it. The EDAD1 and EDAI-C, on the contrary, are considerably smaller than

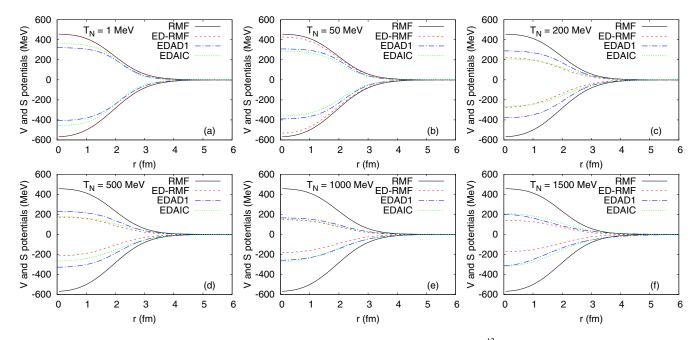


FIG. 2. Vector (positive) and scalar (negative) potentials as a function of the position in the 12 C nucleus. Each panel corresponds to a different kinetic energy of nucleon. Only the real part is represented for the EDAD1 and EDAI-C potentials.

RMF so one should be cautious with their predictions for such kinematics. Figures 2(c)-2(e) correspond to $200 < T_p < 1000$ MeV. We observe that the ED-RMF, EDAD1, and EDAI-C potentials are close to each other and continuously decrease with energy. In Fig. 2(f), $T_p = 1500$ MeV is out of the range where the EDAD1 and EDAI-C potentials were fitted. Indeed, one sees that the EDAD1 and EDAI-C potentials are slightly larger than in the previous kinematics, which should be understood as a consequence of the extrapolation method.

In the HF-CRPA model [32,33] the bound-state wave functions are obtained with a self-consistent Hartree-Fock model using an extended Skyrme force for the nucleon-nucleon interaction [34]. The same mean-field potential obtained for the initial state is used to compute the final-state nucleon wave functions, therefore including the essential features of orthogonality as discussed above. Contrary to the relativistic approaches the nuclear current is obtained from the standard nonrelativistic reduction of the single nucleon current as explained in References [35,36]. This mean-field picture, which gives an adequate description of the genuine quasielastic cross section, is then extended with collective excitations of the nucleus in the CRPA approach. Although inherently nonrelativistic, the calculations are effectively relativized according to the scheme in Ref. [37]. The HF-CRPA provides reliable results for very low momentum transfers where long-range correlations, that are not accounted for in a mean-field picture, contribute significantly to the cross section in the form of, e.g., giant resonances [38]. This consistent treatment of the interaction from very low to moderate momentum transfers is important for neutrino-oscillation analyses that need to provide an adequate description of the electroweak interaction with nuclei over a broad region of phase space.

The SuSAv2 model is based on the scaling properties shown by the (e, e') data and on RMF theory. When satisfied, the scaling property allows for the factorization of the inclusive cross section in terms of a single-nucleon elementary cross section and a scaling function, which contains all the nuclear complexity and depends on only one variable $\psi =$ $\psi(\omega, q)$ [39,40], ω and q being the energy and momentum transfer, respectively. The original SuSA model [17,41] uses only one universal scaling function extracted directly from the analysis of experimental data [42]. Although quite successful [17,41,43], its simplicity does not allow one to model the complexity of the QE response with the desired accuracy, lacking, for instance, some strength in the transverse channel. The SuSAv2 model was proposed to overcome this limitation [18]. It uses different scaling functions, extracted from RMF and RPWIA results, for the different responses. Thus, it effectively incorporates both regimes, RMF (for low and intermediate q) and RPWIA (for high q). This is achieved by using a "blending" function that introduces a linear combination of the RMF and RPWIA scaling functions. This function contains one adjustable *q*-dependent parameter that was fitted, once and for all, to reproduce ${}^{12}C(e, e')X$ data in Ref. [31].

As mentioned in the Introduction, the agreement with the (e, e') cross-section data is the result of a delicate balance among the contributions from different channels. In particular,

the SuSAv2-MEC collaboration uses three incoherent contributions to the cross section: (i) QE [18], (ii) meson-exchange currents (MEC) [44], and (iii) inelastic contributions [31]. The latter include all possible inelastic channels starting from the pion production threshold by making use of phenomenological fits of the single-nucleon inelastic structure functions. If one avoids the very low energy and momentum transfer region, then the agreement with the inclusive data for electron and neutrino reactions is remarkable [31,45].

In what follows we show that, for the QE response, the effective and *ad hoc* method of the SuSAv2 model for the transition from RMF to RPWIA by means of the blending function provides results that are very similar to those obtained with the relativistic mean-field models, solving the wave equation with the energy-dependent potentials. This coincidence between two different and completely independent models reflects that, although the phenomenology introduced in each model is quite different, both can provide a good description of the behavior of the nuclear system, leading to very similar results for the inclusive responses.

III. SCALING FUNCTIONS

In Fig. 3 we compare the scaling functions for ¹²C obtained with the relativistic mean-field models and the SuSAv2, described in Sec. II. The scaling function is defined as

$$f(\varepsilon_i, q, \omega) = k_F \frac{\left[\frac{d^2\sigma}{d\omega d\cos\theta}\right]_{e,e'}}{\sigma_{\text{Mott}}(v_L G_L + v_T G_T)},$$
(3)

where $\left[\frac{d^2\sigma}{d\omega d\cos\theta}\right]_{e,e'}$ is the inclusive cross section computed with a particular model, the denominator $(v_{L,T} \text{ and } G_{L,T} \text{ factors})$ is defined in Ref. [40], and k_F is the Fermi momentum (we use 228 MeV for carbon and 240 MeV for argon). For fixed q and ω the scaling function depends very weakly on the incoming energy ε_i , and it has been fixed to $\varepsilon_i = 3$ GeV. Comparing the scaling function, rather than the double differential cross section, allows us to remove most of the kinematic effects and focus on the differences arising from the nuclear modeling. In each panel we represent the results from one of the mean-field approaches (solid lines) and the SuSAv2 (dashed lines). For a given panel, each pair of curves (same color) corresponds to a fixed q, which grows if one moves from left to right.

We start commenting on the region of low-momentum transfer, $q \leq 300$ MeV, where Pauli blocking and distortion effects are expected to be very important. Since these effects are fully incorporated in the RMF model, its results will be considered as the reference. The RPWIA scaling function is clearly too large, RPWIA($p_N > k_F$) seems to provide the right strength but the position of the distribution is clearly off, and PB-RPWIA is close to RMF due to the orthogonalization procedure, but it misses the effect of the distortion. The ED-RMF is by construction essentially identical to RMF. The EDAD1 and EDAI-C results provide results close to the RMF ones. This shows that, although the initial and final states are not orthogonal, the overlap is not as large as with plane waves. Finally, at very low q one observes important differences between the SuSAv2 and the RMF models. Despite the fact

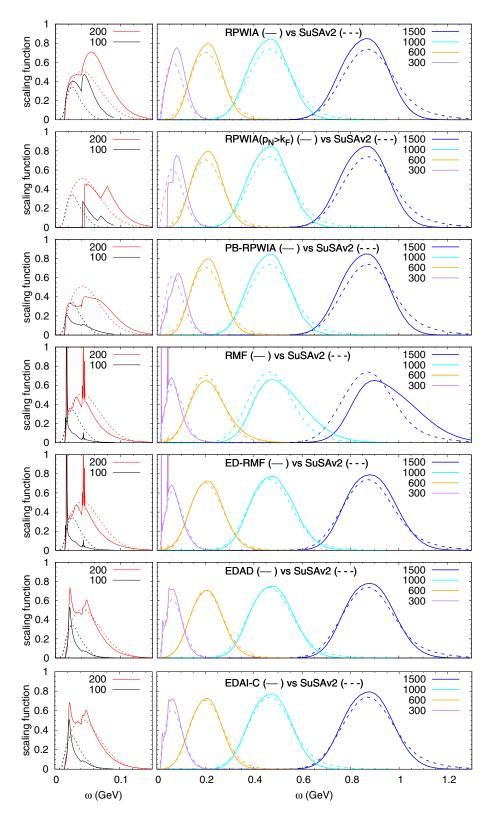


FIG. 3. ¹²C scaling functions from SuSAv2 (dashed lines) and the relativistic mean-field models (solid lines). Each pair of curves (same color) correspond to a fixed momentum transfer q = 100, 200, 600, 1000, and 1500 MeV.

that SuSAv2 incorporates the important reduction due to Pauli blocking [18,46], it still overestimates and cannot reproduce the behavior shown by the RMF model.

For q values above approximately 300 MeV, where scaling is expected to work well, the results show that the scaling functions from the SuSAv2 and the energy-dependent

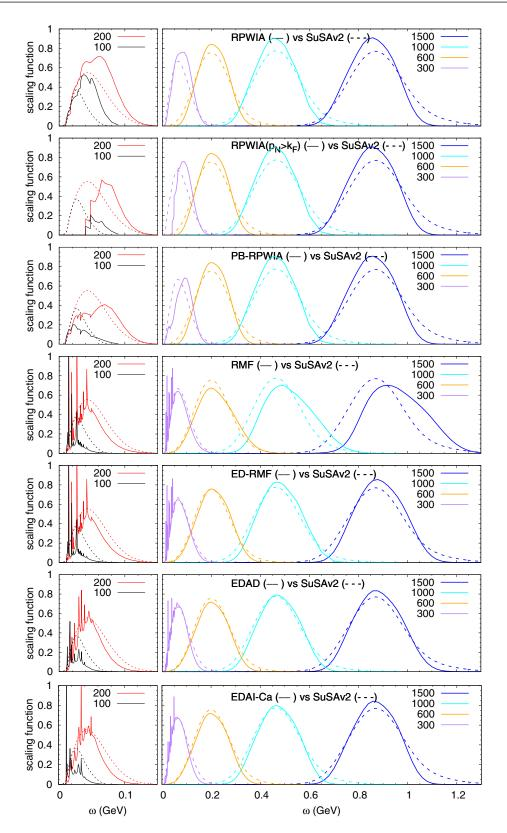


FIG. 4. ⁴⁰Ar scaling functions from SuSAv2 (dashed lines) and the relativistic mean-field models (solid lines). Each pair of curves (same color) correspond to a fixed momentum transfer q = 100, 200, 600, 1000, and 1500 MeV.

relativistic mean-field models (ED-RMF, EDAD, and EDAI-C) notably agree. On the contrary, the RPWIA approaches yield, as expected, a scaling function which is higher than SuSAv2 at the peak and more symmetric, whereas the RMF model moves too much strength to high energies when the momentum transfer is high and the RPWIA result should

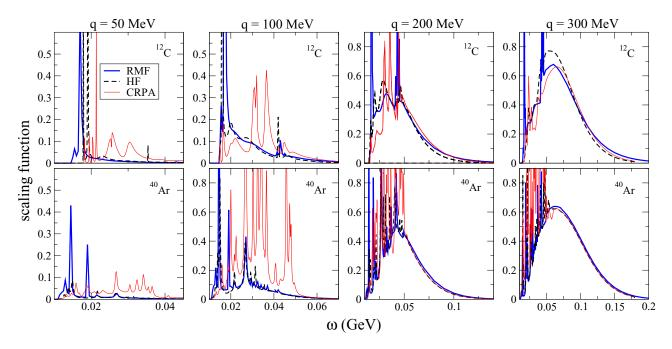


FIG. 5. RMF, HF, and HF-CRPA scaling functions for small q values represented as a function of the energy transfer ω . Upper (lower) panels correspond to carbon (argon) nucleus.

be recovered: These two observations motivated the construction of the SuSAv2 model.

Argon will be the main target in the DUNE neutrinooscillation experiment [47], which implies a much heavier nucleus than has typically been employed in previous experiments. Likewise, the analysis of neutrino reactions on ¹²C and other light nuclei, and its extrapolation to ⁴⁰Ar is of special relevance for assessing design choices for the DUNE near detectors. Therefore, the results shown in this work are of paramount importance in the field to understand the neutrinoargon interaction with high precision as well as to understand the extrapolation between different nuclear targets. Since SuSAv2 was constructed from the carbon-12 RMF-RPWIA scaling functions only [18], its comparison with the results from the RMF-based models is an important test that may guide future developments. Thus, in Fig. 4 we present the same results as in Fig. 3 but for ⁴⁰Ar. The potential EDAI-Ca, instead of EDAI-C, has been used in this case for the finalstate nucleon in the EDAI caculations (last row in Fig. 4). This is based on the idea that the mean-field potential for calcium should be similar to the one for argon. We stress here that the RMF and ED-RMF calculations were performed for ⁴⁰Ar and that all approaches describe the initial state using the ⁴⁰Ar RMF potential. In general, the same discussions made for ¹²C also apply in this case.

At low energy and momentum transfer one expects sizable contributions from collective nuclear effects that are beyond the pure mean field and therefore not included in the RMF calculations. Some of these effects are accounted for in the HF-CRPA model. In Fig. 5 we compare the RMF, HF, and HF-CRPA results for some small values of *q* for carbon and argon targets. The HF and RMF approaches are very similar for the lowest *q* values presented. The CRPA provides an additional enhancement of the cross section for *q* up to around 200 MeV. For $q \gtrsim 300$ MeV the CRPA results close to each other.

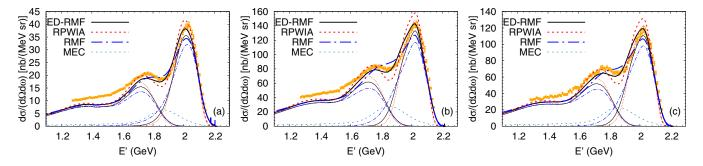


FIG. 6. RPWIA, RMF, and ED-RMF predictions compare with the JLab data from Refs. [48,49] ($\varepsilon_i = 2222$ MeV, $\theta_e = 15.541^\circ$). Panels (a)–(c) correspond to scattering on the target nuclei ¹²C, ⁴⁸Ti, and ⁴⁰Ar, respectively. Thinner lines represent the QE, MEC, and SPP contributions; thicker lines show the sum.

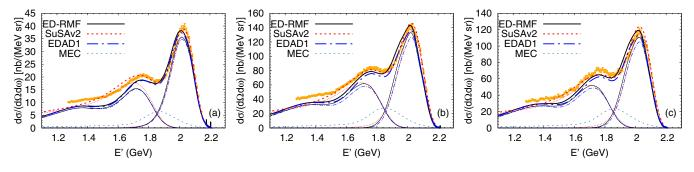


FIG. 7. As in Fig. 6 but for the SuSAv2 [22], ED-RMF, and EDAD-1 results.

IV. COMPARISON WITH JLAB INCLUSIVE DATA

In Fig. 6 the (e, e') JLab data for carbon, argon, and titanium [48,49] are compared with the results from RPWIA, RMF, and ED-RMF models. Although the focus of this work is on the QE response (corresponding to the peak at $E' \approx 2$ GeV in Figs. 6), in order to compare with these data we added more contributions. Thus, the first bump starting from the left-hand side corresponds to single-pion production (SPP), computed with the model described in Refs. [23,50]. Following the discussion in Ref. [23], we do not include medium modification of the delta width (more details can be found in Refs. [51,52]). The second bump, filling the "dip" between SPP and the QE peak, is the MEC contribution, taken from Ref. [22].

One observes that the RPWIA results clearly overestimate the QE peak and slightly the SPP one. In the dip region, however, it underpredicts the data. The opposite occurs in RMF, i.e., it underpredicts the peaks and overpredicts the dip region. This is a consequence of the redistribution of the strength from the peaks to the tails. The ED-RMF results lie between RMF and RPWIA ones, providing notably better agreement with the experimental data.

Figure 7 is analogous to Fig. 6 but, in this case, we compare the SuSAv2 results, previously presented in Ref. [22], with the ED-RMF and EDAD-1 ones. The same MEC model has been used in the three calculations. The models for the inelastic response, however, are different. In the SuSAv2 approach the inclusive inelastic structure functions are modeled, thus, including all possible inelastic channels from the pion threshold. On the contrary, the ED-RMF and EDAD-1 results correspond to a microscopic calculation that accounts for the single-pion production channel only. This explains that the inelastic contribution in SuSAv2 is larger than that in the ED-RMF and EDAD-1 models. The modeling of the QE responses is also different and has been discussed in the previous sections.

The level of agreement of SuSAv2, ED-RMF, and EDAD-1 with the JLab data in the QE region is similar. However, the QE response in SuSAv2 is somewhat larger and shifted to higher E' values, which seems to improve the agreement with data. A shift in the RMF-based approaches could be achieved by using more realistic values of the shell-binding energies. Notice that currently, for sake of consistency, we are using the eigenvalues of the RMF Hamiltonian. Additionally, in the case of the ED-RMF model, a softer blending function f_b in the region $T_N \approx 200$ MeV would also lead to more RPWIAlike responses, providing results closer to SuSAv2 ones.

V. CONCLUSIONS

We have studied the inclusive QE scaling functions arising from using different mean-field-based models and compared with the SuSAv2 scaling approach in a large range of momentum transfer, 50 < q < 1500 MeV. By analyzing different ingredients in the models we have studied and quantified the impact of several nuclear effects such as the distortion of the outgoing nucleon, Pauli blocking, and long-range nuclear correlations.

We have shown that the effective and *ad hoc* approach followed in the SuSAv2 model for merging RMF and RPWIA by means of a blending function is to a large extent equivalent to solving the wave equation for the scattered nucleon with relativistic energy-dependent real potentials. It is important to point out that the optical potentials EDAD1 and EDAI [24] were independently extracted by fits to elastic proton-nucleus scattering data. Thus, the coincidence between the outcomes of these completely different and independent approaches, namely SuSAv2 and models using energy-dependent relativistic potentials, sets strong assurances of the capabilities of both approaches of incorporating the phenomenology to constrain the QE response. We also found a satisfactory agreement between the energy-dependent relativistic mean-field model and the recent JLab inclusive data for carbon, argon, and titanium.

Therefore, the present work is of relevance not only for ongoing experiments but also for the next generation of neutrinooscillation experiments (HyperKamiokande [5] and DUNE [47]) that will require a percentage-level understanding of neutrino-nucleus interactions and the capability of using nuclear models to extrapolate between different nuclear targets.

ACKNOWLEDGMENTS

This work was partially supported by the Spanish Ministerio de Economia y Competitividad and European Regional Development Fund) under Contract No. FIS2017-88410-P; by the Junta de Andalucia (FQM 160, SOMM17/6105/UGR); by the Spanish Consolider-Ingenio 2000 program CPAN (CSD2007-0042); by Spanish Government (FPA2015-65035-P and RTI2018-098868-B-I00); by the Research Foundation Flanders (FWO-Flanders) and Special Research Fund, Ghent University; as well as in part by the Office of Nuclear Physics of the U.S. Department of Energy under Grant Contract No. DE-FG02-94ER40818 (T.W.D.). R.G.J. acknowledges support by Comunidad de Madrid and Universidad Complutense de Madrid (UCM) under Contract No. 2017-T2/TIC-5252. M.B.B. acknowledges support by the INFN under project Iniziativa Specifica MANYBODY and the University of Turin under Projects No. BARM-RILO-17-01 and No. BARM-FFABR-17-01. G.D.M. acknowledges support from a P2IO-CNRS grant and from CEA, CNRS/IN2P3, and P2IO, France and by the European Union's Horizon 2020 research and

- [1] T. Golan, C. Juszczak, and J. T. Sobczyk, Phys. Rev. C 86, 015505 (2012).
- [2] C. Andreopoulos *et al.*, Nucl. Instrum. Methods A **614**, 87 (2010).
- [3] Y. Hayato, Acta Phys. Pol. B 40, 2477 (2009).
- [4] O. Buss, T. Gaitanos, K. Gallmeister, H. van Hees, M. Kaskulov, O. Lalakulich, A. Larionov, T. Leitner, J. Weil, and U. Mosel, Phys. Rep. 512, 1 (2012).
- [5] K. Abe et al., Prog. Theor. Exp. Phys. 2015, 053C02 (2015).
- [6] T. W. Donnelly, J. A. Formaggio, B. R. Holstein, R. G. Milner, and B. Surrow, Introduction to lepton scattering, in *Foundations* of *Nuclear and Particle Physics* (Cambridge University Press, Cambridge, 2017), pp. 151–187.
- [7] L. Alvarez-Ruso, M. Sajjad Athar, M. Barbaro, D. Cherdack, M. Christy, P. Coloma, T. Donnelly, S. Dytman, A. de Gouvêa, R. Hill, P. Huber, N. Jachowicz, T. Katori, A. Kronfeld, K. Mahn, M. Martini, J. Morfín, J. Nieves, G. Perdue, R. Petti, D. Richards, F. Sánchez, T. Sato, J. Sobczyk, and G. Zeller, Prog. Part. Nucl. Phys. **100**, 1 (2018).
- [8] F. Capuzzi, C. Giusti, and F. Pacati, Nucl. Phys. A 524, 681 (1991).
- [9] A. Meucci, J. A. Caballero, C. Giusti, F. D. Pacati, and J. M. Udías, Phys. Rev. C 80, 024605 (2009).
- [10] M. V. Ivanov, J. R. Vignote, R. Álvarez-Rodríguez, A. Meucci, C. Giusti, and J. M. Udías, Phys. Rev. C 94, 014608 (2016).
- [11] A. M. Ankowski, O. Benhar, and M. Sakuda, Phys. Rev. D 91, 033005 (2015).
- [12] M. V. Ivanov, A. N. Antonov, G. D. Megias, J. A. Caballero, M. B. Barbaro, J. E. Amaro, I. Ruiz Simo, T. W. Donnelly, and J. M. Udías, Phys. Rev. C 99, 014610 (2019).
- [13] J. Nieves, I. R. Simo, and M. J. Vicente Vacas, Phys. Rev. C 83, 045501 (2011).
- [14] M. Martini, M. Ericson, G. Chanfray, and J. Marteau, Phys. Rev. C 81, 045502 (2010).
- [15] M. Martini, M. Ericson, and G. Chanfray, Phys. Rev. C 84, 055502 (2011).
- [16] N. Rocco, L. Alvarez-Ruso, A. Lovato, and J. Nieves, Phys. Rev. C 96, 015504 (2017).
- [17] J. E. Amaro, M. B. Barbaro, J. A. Caballero, T. W. Donnelly, A. Molinari, and I. Sick, Phys. Rev. C 71, 015501 (2005).
- [18] R. González-Jiménez, G. D. Megias, M. B. Barbaro, J. A. Caballero, and T. W. Donnelly, Phys. Rev. C 90, 035501 (2014).
- [19] M. V. Ivanov, G. D. Megias, R. González-Jiménez, O. Moreno, M. B. Barbaro, J. A. Caballero, and T. W. Donnelly, J. Phys. G: Nucl. Part. Phys. 43, 045101 (2016).

innovation programme under the Marie Sklodowska-Curie Grant No. 839481. K.N. was partially supported by NCN Opus Grant No. 2016/21/B/ST2/01092 and by the Special Research Fund, Ghent University. The computations of this work were performed in EOLO, the HPC funded by MECD and MICINN as a contribution to Campus Excelencia Internacional (CEI) Moncloa; the HPC for physics funded in part by UCM and ERDF, CEI Moncloa; and the Stevin Supercomputer Infrastructure provided by Ghent University, the Hercules Foundation, and the Flemish Government.

- [20] J. E. Amaro, V. L. Martinez-Consentino, E. Ruiz Arriola, and I. Ruiz Simo, Phys. Rev. C 98, 024627 (2018).
- [21] U. Mosel and K. Gallmeister, Phys. Rev. C 99, 064605 (2019).
- [22] M. B. Barbaro, J. A. Caballero, A. De Pace, T. W. Donnelly, R. González-Jiménez, and G. D. Megias, Phys. Rev. C 99, 042501(R) (2019).
- [23] R. González-Jiménez, A. Nikolakopoulos, N. Jachowicz, and J. M. Udías, Phys. Rev. C 100, 045501 (2019).
- [24] E. D. Cooper, S. Hama, B. C. Clark, and R. L. Mercer, Phys. Rev. C 47, 297 (1993).
- [25] E. D. Cooper, S. Hama, and B. C. Clark, Phys. Rev. C 80, 034605 (2009).
- [26] C. Maieron, M. C. Martínez, J. A. Caballero, and J. M. Udías, Phys. Rev. C 68, 048501 (2003).
- [27] K. S. Kim and L. E. Wright, Phys. Rev. C 68, 027601 (2003).
- [28] J. A. Caballero, J. E. Amaro, M. B. Barbaro, T. W. Donnelly, C. Maieron, and J. M. Udias, Phys. Rev. Lett. 95, 252502 (2005).
- [29] K. S. Kim and L. E. Wright, Phys. Rev. C 76, 044613 (2007).
- [30] A. V. Butkevich and S. A. Kulagin, Phys. Rev. C 76, 045502 (2007).
- [31] G. D. Megias, J. E. Amaro, M. B. Barbaro, J. A. Caballero, and T. W. Donnelly, Phys. Rev. D 94, 013012 (2016).
- [32] V. Pandey, N. Jachowicz, T. Van Cuyck, J. Ryckebusch, and M. Martini, Phys. Rev. C 92, 024606 (2015).
- [33] V. Pandey, N. Jachowicz, M. Martini, R. González-Jiménez, J. Ryckebusch, T. Van Cuyck, and N. Van Dessel, Phys. Rev. C 94, 054609 (2016).
- [34] M. Waroquier, J. Ryckebusch, J. Moreau, K. Heyde, N. Blasi, S. Y. van der Werf, and G. Wenes, Phys. Rep. 148, 249 (1987).
- [35] J. Walecka, *Theoretical Nuclear and Subnuclear Physics* (World Scientific, Singapore, 2004).
- [36] A. Fetter and J. Walecka, *Quantum Theory of Many–Particle Systems* (Dover, London, 1971).
- [37] S. Jeschonnek and T. W. Donnelly, Phys. Rev. C 57, 2438 (1998).
- [38] N. Jachowicz, N. V. Dessel, and A. Nikolakopoulos, J. Phys. G: Nucl. Part. Phys. 46, 084003 (2019).
- [39] T. W. Donnelly and I. Sick, Phys. Rev. Lett. 82, 3212 (1999).
- [40] T. W. Donnelly and I. Sick, Phys. Rev. C 60, 065502 (1999).
- [41] M. B. Barbaro, J. A. Caballero, T. W. Donnelly, and C. Maieron, Phys. Rev. C 69, 035502 (2004).
- [42] C. Maieron, T. W. Donnelly, and I. Sick, Phys. Rev. C 65, 025502 (2002).
- [43] C. Maieron, J. E. Amaro, M. B. Barbaro, J. A. Caballero, T. W. Donnelly, and C. F. Williamson, Phys. Rev. C 80, 035504 (2009).

- [44] G. D. Megias, T. W. Donnelly, O. Moreno, C. F. Williamson, J. A. Caballero, R. González-Jiménez, A. De Pace, M. B. Barbaro, W. M. Alberico, M. Nardi, and J. E. Amaro, Phys. Rev. D 91, 073004 (2015).
- [45] G. D. Megias, J. E. Amaro, M. B. Barbaro, J. A. Caballero, T. W. Donnelly, and I. R. Simo, Phys. Rev. D 94, 093004 (2016).
- [46] G. D. Megias, M. V. Ivanov, R. González-Jiménez, M. B. Barbaro, J. A. Caballero, T. W. Donnelly, and J. M. Udías, Phys. Rev. D 89, 093002 (2014).
- [47] R. Acciarri *et al.* (DUNE), arXiv:1601.05471 [physics.ins-det] (2016).

- [48] H. Dai *et al.* (The Jefferson Lab Hall A Collaboration), Phys. Rev. C 99, 054608 (2019).
- [49] H. Dai *et al.* (Jefferson Lab Hall A Collaboration), Phys. Rev. C 98, 014617 (2018).
- [50] R. González-Jiménez, N. Jachowicz, K. Niewczas, J. Nys, V. Pandey, T. Van Cuyck, and N. Van Dessel, Phys. Rev. D 95, 113007 (2017).
- [51] R. González-Jiménez, K. Niewczas, and N. Jachowicz, Phys. Rev. D 97, 013004 (2018).
- [52] A. Nikolakopoulos, R. González-Jiménez, K. Niewczas, J. Sobczyk, and N. Jachowicz, Phys. Rev. D 97, 093008 (2018).