Second-order topological insulators and superconductors with an order-two crystalline symmetry

Max Geier,^{1,*} Luka Trifunovic,¹ Max Hoskam,^{1,2} and Piet W. Brouwer¹

¹Dahlem Center for Complex Quantum Systems and Physics Department, Freie Universität Berlin, Arnimallee 14, 14195 Berlin, Germany ²Department of Applied Physics, Eindhoven University of Technology, 5600 MB Eindhoven, The Netherlands

(Received 5 February 2018; published 25 May 2018)

Second-order topological insulators and superconductors have a gapped excitation spectrum in bulk and along boundaries, but protected zero modes at corners of a two-dimensional crystal or protected gapless modes at hinges of a three-dimensional crystal. A second-order topological phase can be induced by the presence of a bulk crystalline symmetry. Building on Shiozaki and Sato's complete classification of bulk crystalline phases with an order-two crystalline symmetry [Phys. Rev. B **90**, 165114 (2014)], such as mirror reflection, twofold rotation, or inversion symmetry, we classify all corresponding second-order topological insulators and superconductors. The classification also includes antiunitary symmetries and antisymmetries.

DOI: 10.1103/PhysRevB.97.205135

I. INTRODUCTION

In comparison to conventional "first-order" topological insulators and superconductors, which combine a gapped bulk with topologically protected gapless boundary states [1–3], the protected gapless states in a second-order topological insulator or superconductor exist in one dimension lower [4]: a two-dimensional second-order topological insulator or superconductor has zero-energy states at corners of the crystal [5–9] and a three-dimensional topological insulator or superconductor has gapless modes along crystal edges or "hinges" [4,9–14]. Second-order topological insulator and superconductor phases have been proposed to exist in a (first-order) topological insulator in three dimensions to which a suitable time-reversal-breaking perturbation is applied [10,11], in the superfluid ³He-B phase [12], or in crystals with rotation or mirror symmetries [4–9,13,14].

A complete classification of first-order topological insulators and superconductors has been developed, accounting for the presence or absence of nonspatial symmetries [15–17]. The three fundamental nonspatial symmetry operations, timereversal \mathcal{T} , particle-hole \mathcal{P} , and $\mathcal{C} = \mathcal{PT}$, known as "chiral symmetry," define the ten Altland-Zirnbauer symmetry classes [18], see Table I. For each Altland-Zirnbauer class, the number and type of protected boundary states is uniquely rooted in the topology of the bulk band structure, so that topological classifications of gapped bulk band structure and gapless boundary states are essentially identical, a feature known as "bulkboundary correspondence." Complete classifications for all Altland-Zirnbauer classes with additional spatial symmetries exist only for the order-two crystalline symmetries [19], such as mirror symmetry [20-22], order-two rotation symmetry, inversion symmetry [23], and nonsymmorphic order-two crystalline symmetries [24]. In parallel, a wealth of symmetry-based indicators has been identified for topological phases with other crystalline symmetries [25–36]. With crystalline symmetries, the bulk-boundary correspondence—i.e., the one-to-one correspondence between bulk topology and the number and type of gapless boundary states—only applies to boundaries that are invariant with respect to the crystalline symmetry operation; nonsymmetric boundaries are generically gapped.

In this paper, we consider the classification problem for second-order topological insulators. We identify the type and number of zero-energy states at corners or gapless modes at hinges and relate this classification of corner states and hinge modes to the topology of the bulk band structure. This program is carried out for all ten Altland-Zirnbauer classes with one additional order-two spatial symmetry, for which the classification of the bulk band structure is known [19].

In contrast to first-order topological insulators, for which the number and type of protected boundary states depends on the topology of the bulk band structure only, the occurrence of zero-energy corner states or gapless hinge modes may also depend on properties of the boundary, i.e., on the lattice termination. Correspondingly, the classification of corner states and hinge modes of second-order topological insulators and superconductors has to distinguish between terminationdependent and termination-independent properties of corner states and hinge modes. This naturally leads to an "intrinsic" topological classification, in which crystals that differ by a lattice termination only are considered topologically equivalent, and an "extrinsic" classification, which accounts for termination effects and defines topological equivalence with respect to continuous transformations that preserve both bulk and boundary gaps.

An example of an "extrinsic" second-order topological insulator is a three-dimensional topological insulator (without further crystalline symmetries) placed in a magnetic field in a generic direction, such that there is a finite magnetic flux through all surfaces [10,11], see Fig. 1. Such a crystal has chiral modes along hinges that connect faces with an inward and outward-pointing magnetic fluxes. The chiral modes are stable with respect to continuous transformation of the Hamiltonian that preserve bulk and surface gaps. They may be removed, however, upon exchange coupling the crystal faces with an

^{*}Corresponding author: maxgeier@zedat.fu-berlin.de

TABLE I. The ten Altland-Zirnbauer classes are defined according to the presence or absence of time-reversal symmetry (\mathcal{T}), particlehole antisymmetry (\mathcal{P}), and chiral antisymmetry (\mathcal{C}). The superscript \pm indicates the square of the time-reversal or particle-hole conjugation operation. The presence of chiral antisymmetry $\mathcal{C} = \mathcal{PT}$ is automatic for Altland-Zirnbauer classes with both time-reversal symmetry and particle-hole antisymmetry. The third and fourth column give the classification of stable zero-energy states at generic corners of twodimensional crystals (d = 2) or hinges of three-dimensional crystals (d = 3). This is an "extrinsic" classification, in the sense that the number of corner states or hinge modes at a generic corner or hinge is not a bulk property and can be changed by a change of the lattice termination. Its topological protection is with respect to all continuous transformations that preserve both bulk and boundary gaps.

Cartan	(anti)symmetries	d = 2	d = 3
A	-	0	Z
AIII	$\mathcal C$	\mathbb{Z}	0
AI	\mathcal{T}^+	0	0
BDI	$\mathcal{T}^+, \mathcal{P}^+$	\mathbb{Z}	0
D	\mathcal{P}^+	\mathbb{Z}_2	\mathbb{Z}
DIII	$\mathcal{T}^{-}, \mathcal{P}^{+}$	\mathbb{Z}_2	\mathbb{Z}_2 \mathbb{Z}_2
AII	\mathcal{T}^-	0	\mathbb{Z}_2
CII	$\mathcal{T}^{-}, \mathcal{P}^{-}$	$2\mathbb{Z}$	0
С	\mathcal{P}^-	0	$2\mathbb{Z}$
CI	$\mathcal{T}^+, \mathcal{P}^-$	0	0

inward magnetic flux to ferromagnetic insulating films, with a magnetization direction chosen such that the exchange field reverses the effect of the applied magnetic field.

An "intrinsic" second-order topological insulator or superconductor, for which the presence of corner or hinge states does not depend on the lattice termination, requires the presence of additional crystalline symmetries. Examples that have been identified in the literature include mirror-reflection symmetry [4,9], rotation symmetries [4,13,14], or more general point group symmetries [6,7,36]. In these cases, corner states continue to exist under continuous transformations of the Hamiltonian that close the boundary gap, provided the bulk

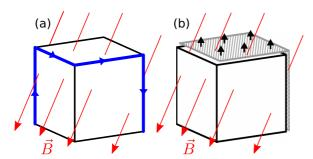


FIG. 1. Schematic picture of an "extrinsic" second-order topological insulator consisting of a three-dimensional topological insulator placed in a magnetic field in a generic direction, as proposed by Sitte *et al.* [10] (a). Each surface has a finite flux and there are chiral modes along hinges that touch two faces with opposite sign of the magnetic flux. The gapless hinge modes may be removed by exchangecoupling some of the crystal faces to a two-dimensional ferromagnetic insulator (b).

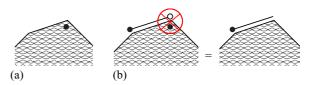


FIG. 2. (a) Schematic picture of a generic corner of a twodimensional crystal. A generic corner may host a protected zeroenergy state if and only if the corresponding Altland-Zirnbauer class in d - 1 dimensions is nontrivial. (b) Zero-energy corner states in a generic corner can always be moved to a different corner by a suitable change of the lattice termination. For the example shown here, a one-dimensional topological insulator or superconductor with two end states is "glued" to one of the crystal faces adjacent to the top corner, such that its end state and the original zero-energy corner state mutually gap out. As a result, the corner state has moved to the corner on the left.

gap is not closed and the lattice termination remains compatible with the crystalline symmetry.

In the presence of a crystalline symmetry, a classification of corner states and hinge modes must also distinguish between corners and hinges that are themselves invariant with respect to the crystalline symmetry, and generic nonsymmetric corners or hinges. The classification of zero-energy states and gapless modes at a generic, nonsymmetric corner or hinge [schematically shown in Fig. 2(a)] equals that of a generic codimension-one defect, which is the same as the regular classification of topological phases but with the dimension shifted by one [37], see Table I. This simple result also follows from the observation that the absence of gapless boundary states implies that the bulk is essentially topologically trivial, so that a corner or hinge may be seen as a junction between two "stand-alone" topological edges or surfaces [9]. Note that this classification of corner states or hinge modes at a generic corner or hinge is an extrinsic classification: any corner state or hinge mode at a generic corner or hinge can be moved away from that corner or hinge by a suitable change of the crystal boundary, without affecting the bulk, see Fig. 2(b) [4,36]. Hence the intrinsic classification of corner states or hinge modes at a generic corner or hinge is always trivial.

A classification of zero-energy states and gapless modes at mirror-symmetric corners and hinges is given in Sec. IV. In addition to providing the intrinsic (termination-independent) and extrinsic (termination-dependent) classifications, we consider the effect of perturbations that locally break mirror symmetry at corners and hinges, to account for the experimental reality that corners and hinges are more prone to defects and disorder than crystal faces. The intrinsic classification of zero-energy states and gapless modes at mirror-symmetric corners and hinges coincides with the classification of bulk topological crystalline phases in two and three dimensions [19-22], respectively, after removal of the first-order topological phases. This "cornerto-bulk correspondence" (or "hinge-to-bulk correspondence, for three-dimensional topological crystalline insulators and superconductors) not only confirms that every topological class of the bulk band structure is associated with a unique configuration of zero-energy corner states or gapless hinge modes, but also that for every possible configuration of mirrorsymmetric zero-energy corner states or hinge modes, there is a topological crystalline phase that produces it.

With rotation or inversion symmetry there are no symmetryinvariant corners or hinges for two- and three-dimensional crystals, respectively. Hence each corner or hinge in a crystal with rotation symmetry or inversion symmetry is a "generic" corner or hinge, described by the extrinsic classification of Table I. Zero-energy corner states or gapless hinge modes at a given corner or hinge can always be removed by changing the lattice termination. Nevertheless, as we show in Sec. V, the role of the bulk crystalline symmetry, combined with the requirement that lattice termination is symmetry-compatible, is to impose a \mathbb{Z}_2 sum rule to the total number of corner or hinge states, which is an odd multiple of two for the nontrivial phases and an even multiple of two otherwise. (For Altland-Zirnbauer classes with a time-reversal or particle-hole symmetry squaring to -1 one should count pairs of corner states/hinge modes.)

In Refs. [4,9], the construction of a nontrivial intrinsic second-order phase out of a nontrivial bulk mirror-reflectionsymmetric phase made use of the bulk-boundary correspondence, according to which a nontrivial topological crystalline bulk phase implies a gapless boundary mode at a boundary that is left invariant under mirror reflection. The existence of protected corner states or hinge modes was then concluded upon noting that mass terms that are generated upon tilting the boundary away from the mirror-invariant direction have a different sign at mirror-related boundaries, such that a corner separating mirror-related boundaries represents a domain wall and, hence, hosts a zero-energy state or a gapless hinge mode. The same procedure can be applied to a three-dimensional crystal with a twofold rotation symmetry, because these, too, allow for symmetry-invariant faces. It fails, however, for a two-dimensional crystal with twofold rotation symmetry or a three-dimensional crystal with inversion symmetry, because these have no symmetry-invariant surface. To derive the existence of a second-order topological phase with zero-energy corner states in a two-dimensional crystal with twofold rotation symmetry or of gapless hinge modes in a three-dimensional crystal with inversion symmetry, we employ a dimensional reduction scheme, making use of the existence of symmetry-invariant faces for crystals with the same order-two crystalline symmetry in one dimension higher. Our results are consistent with nontrivial second-order topological phases predicted recently by Fang and Fu [14] and by Khalaf et al. [36] for three-dimensional inversion-symmetric crystals.

This article is organized as follows. In Sec. II, we introduce the relevant symmetry classes for an order-two crystalline symmetry coexisting with time-reversal symmetry, particlehole symmetry, or chiral symmetry and we review Shiozaki and Sato's classification of the crystalline bulk phases. The dimensional reduction map is outlined in Sec. III. A classification of mirror-symmetric corners and hinges follows in Sec. IV; Sec. V discusses twofold rotation and inversion symmetry. A few representative examples of tight-binding models realizing second-order topological phases are discussed in Sec. VI. We conclude in Sec. VII. The appendices contain a detailed discussion of the dimensional reduction scheme as well as a brief discussion of all relevant crystalline symmetry classes that are not considered in the main text.

II. SHIOZAKI-SATO SYMMETRY CLASSES

We consider a Hamiltonian $H_d(\mathbf{k})$ in *d* dimensions, with $\mathbf{k} = (k_1, k_2, \dots, k_d)$. In addition to the crystalline order-two symmetry, to be discussed in detail below, the Hamiltonian H_d possibly satisfies a combination of time-reversal (\mathcal{T}) symmetry, particle-hole (\mathcal{P}) antisymmetry, and/or chiral (\mathcal{C}) antisymmetries.¹ These take the form [38]

$$H_{d}(\mathbf{k}) = U_{\mathcal{T}}^{\dagger} H_{d}(-\mathbf{k})^{*} U_{\mathcal{T}},$$

$$H_{d}(\mathbf{k}) = -U_{\mathcal{P}}^{\dagger} H_{d}(-\mathbf{k})^{*} U_{\mathcal{P}},$$
 (1)

$$H_{d}(\mathbf{k}) = -U_{\mathcal{C}}^{\dagger} H_{d}(\mathbf{k}) U_{\mathcal{C}},$$

where $U_{\mathcal{T}}$, $U_{\mathcal{P}}$, and $U_{\mathcal{C}}$ are **k**-independent unitary matrices. If time-reversal symmetry and particle-hole symmetry are both present, $U_{\mathcal{C}} = U_{\mathcal{P}}U_{\mathcal{T}}^*$. Further, the unitary matrices $U_{\mathcal{T}}$, $U_{\mathcal{P}}$, and $U_{\mathcal{C}}$ satisfy $U_{\mathcal{T}}U_{\mathcal{T}}^* = \mathcal{T}^2$ and $U_{\mathcal{P}}U_{\mathcal{P}}^* = \mathcal{P}^2$ and we require that $U_{\mathcal{C}}^2 = \mathcal{C}^2 = 1$ and $U_{\mathcal{P}}U_{\mathcal{T}}^* = \mathcal{T}^2\mathcal{P}^2U_{\mathcal{T}}U_{\mathcal{P}}^*$. Throughout we use the symbols \mathcal{T}^{\pm} and \mathcal{P}^{\pm} to refer to a time-reversal symmetry or particle-hole antisymmetry squaring to one (+) or minus one (-). The ten Altland-Zirnbauer classes defined by the presence or absence of three nonspatial symmetry operations \mathcal{T} , \mathcal{P} , and \mathcal{C} are separated in two "complex" classes, which do not have antiunitary symmetries or antisymmetries, and eight "real" classes, which have at least one antiunitary symmetry or antisymmetry. Following common practice in the field, we use Cartan labels to refer to the ten Altland-Zirnbauer symmetry classes, see Table I.

In addition to the nonspatial (anti)symmetries \mathcal{T} , \mathcal{P} , and C, the Hamiltonian $H_d(\mathbf{k})$ satisfies an order-two crystalline symmetry or antisymmetry. The "spatial type" of the symmetry operation is determined by number d_{\parallel} of spatial degrees of freedom that are inverted: Mirror reflections have $d_{\parallel} = 1$, twofold rotations have $d_{\parallel} = 2$, and inversion has $d_{\parallel} = 3$. (In two dimensions, the spatial operations of inversion and twofold rotation are formally identical. We will refer to this operation as a twofold rotation.) We will use the symbol S to denote a general unitary order-two crystalline symmetry, replacing S by \mathcal{M}, \mathcal{R} , or \mathcal{I} for considerations that apply specifically to mirror reflection, twofold rotation, or inversion symmetry, respectively. For a general antiunitary symmetry, antiunitary antisymmetry, and unitary antisymmetry we use the composite symbols $\mathcal{T}^{\pm}\mathcal{S}$, $\mathcal{P}^{\pm}\mathcal{S}$ and \mathcal{CS} , respectively, again replacing \mathcal{S} by $\mathcal{M}, \mathcal{R}, \mathcal{I}$ when appropriate. Without loss of generality, we may require that the symmetry operation S squares to one.² Following Refs. [19–21], to further characterize the (anti)symmetry operation, we specify the signs $\eta_{T,P,C}$ indicating whether it commutes $(\eta = +)$ or anticommutes $(\eta = -)$ with time-reversal \mathcal{T} , particle-hole conjugation \mathcal{P} , or the chiral operation C.

¹Although \mathcal{P} and and \mathcal{C} are commonly referred to as "particlehole symmetry" and "chiral symmetry," we will refer to these as antisymmetries, because they connect *H* to -H, see Eq. (1).

²For spin-1/2 electrons, often spatial symmetries squaring to -1 are used. Multiplication by *i* then gives a symmetry operation squaring to 1. Note, however, that multiplication with *i* turns a symmetry that commutes with \mathcal{T} or \mathcal{P} into a symmetry that anticommutes with \mathcal{T} or \mathcal{P} and vice versa.

TABLE II. Shiozaki-Sato equivalence classes of unitary symmetry and antisymmetry operations for the Altland-Zirnbauer classes A and AIII. The symbol $_{\sigma}U_{\eta_{\mathcal{C}}}$ is used to denote unitary symmetry ($\sigma = +$) and antisymmetry ($\sigma = -$) operations that commute ($\eta_{\mathcal{C}} = +$) or anticommute ($\eta_{\mathcal{C}} = -$) with the chiral symmetry, if applicable. The last column lists a unitary crystalline symmetry $S_{\eta_{\mathcal{C}}}$ or the product of a unitary symmetry operation S and the chiral operation C as a crystalline symmetry operation representative of the Shiozaki-Sato class (s, t).

AZ class	S	t	symmetry operations	representative
A	0	0	$_+U$	S
AIII	1	0	$_{lpha}U_+$	\mathcal{S}_+
A	0	1	$_{-}U$	CS
AIII	1	1	$_{lpha}U_{-}$	\mathcal{S}_{-}

Unitary symmetry and antisymmetry operations S and CS are represented by unitary matrices U_S and U_{CS} (with S being replaced by \mathcal{M}, \mathcal{R} , or \mathcal{I} as needed), respectively, such that

$$H_{d}(k_{1}, \dots, k_{d_{\parallel}}, k_{d_{\parallel}+1}, \dots, k_{d})$$

= $U_{\mathcal{S}}H_{d}(-k_{1}, \dots, -k_{d_{\parallel}}, k_{d_{\parallel}+1}, \dots, k_{d})U_{\mathcal{S}}^{-1},$ (2)

if H_d satisfies a unitary symmetry, and

$$H_{d}(k_{1}, \dots, k_{d_{\parallel}}, k_{d_{\parallel}+1}, \dots, k_{d})$$

= $-U_{\mathcal{CS}}H_{d}(-k_{1}, \dots, -k_{d_{\parallel}}, k_{d_{\parallel}+1}, \dots, k_{d})U_{\mathcal{CS}}^{-1},$ (3)

if H_d satisfies a unitary antisymmetry. The matrices U_S and U_{CS} satisfy $U^2_{S,CS} = 1$, $U_{S,CS}U_T = \eta_T U_T U^*_{S,CS}$, $U_{S,CS}U_P = \eta_P U_P U^*_{S,CS}$, and $U_{S,CS}U_C = \eta_C U_C U_{S,CS}$. Similarly, antiunitary symmetry and antisymmetry operations $T^{\pm}S$ and $P^{\pm}S$ are represented by unitary matrices U_{TS} and U_{PS} , with

$$H_{d}(k_{1}, \dots, k_{d_{\parallel}}, k_{d_{\parallel}+1}, \dots, k_{d})$$

= $U_{\mathcal{T}S}H_{d}(k_{1}, \dots, k_{d_{\parallel}}, -k_{d_{\parallel}+1}, \dots, -k_{d})^{*}U_{\mathcal{T}S}^{-1},$ (4)

if H_d satisfies an antiunitary symmetry, and

$$H_{d}(k_{1}, \dots, k_{d_{\parallel}}, k_{d_{\parallel}+1}, \dots, k_{d})$$

= $-U_{\mathcal{PS}}H_{d}(k_{1}, \dots, k_{d_{\parallel}}, -k_{d_{\parallel}+1}, \dots, -k_{d})^{*}U_{\mathcal{PS}}^{-1}$, (5)

if H_d satisfies an antiunitary antisymmetry. The matrices $U_{\mathcal{TS}}$ and $U_{\mathcal{PS}}$ satisfy the conditions $U_{\mathcal{TS},\mathcal{PS}}U^*_{\mathcal{TS},\mathcal{PS}} = \pm 1$, $U_{\mathcal{TS},\mathcal{PS}}U^*_{\mathcal{T}} = \eta_{\mathcal{T}}U_{\mathcal{T}}U^*_{\mathcal{TS},\mathcal{PS}}, U_{\mathcal{TS},\mathcal{PS}}U^*_{\mathcal{P}} = \eta_{\mathcal{P}}U_{\mathcal{P}}U^*_{\mathcal{TS},\mathcal{PS}}$, and $U_{\mathcal{TS},\mathcal{PS}}U^*_{\mathcal{C}} = \eta_{\mathcal{C}}U_{\mathcal{C}}U_{\mathcal{TS},\mathcal{PS}}$.

As pointed out in Ref. [19], the characterization of unitary and antiunitary symmetry and antisymmetry operations by means of the signs $\eta_{\mathcal{T},\mathcal{P},\mathcal{C}}$ and the square (in case of antiunitary symmetries) is partially redundant, because symmetry operations that are characterized differently may be mapped onto each other using nonspatial symmetries of the Hamiltonian H_d . For example, if a time-reversal symmetric Hamiltonian H_d satisfies a crystalline unitary symmetry S, then it also satisfies the antiunitary symmetry \mathcal{TS} . Using such equivalences, Shiozaki and Sato group the (anti)symmetries into 44 "equivalence classes," which, together with the Altland-Zirnbauer class of Table I, are labeled by one integer *s* or by two integers *s* and *t*. These equivalence classes are defined in Tables II–IV for the complex Altland-Zirnbauer classes with unitary symmetries

TABLE III. Shiozaki-Sato equivalence classes of antiunitary symmetry and antisymmetry operations for the Altland-Zirnbauer classes A and AIII. The symbol $_{\sigma}A_{\eta_{C}}^{\pm}$ is used to denote antiunitary symmetry ($\sigma = +$) and antisymmetry ($\sigma = -$) operations that commute ($\eta_{C} = +$) or anticommute ($\eta_{C} = -$) with the chiral symmetry, if applicable, and square to ± 1 . The last column lists the product of a unitary crystalline symmetry S ($S_{\eta_{C}}$ for class AIII) and time-reversal \mathcal{T}^{\pm} or particle-hole conjugation \mathcal{P}^{\pm} as a crystalline symmetry operation representative of the Shiozaki-Sato class (*s*,*t*).

AZ class	S	symmetry operations	representative
A	0	$_{+}A^{+}$	$\mathcal{T}^+\mathcal{S}$
AIII	1	$_{\alpha}A^+_+$	$\mathcal{T}^+\mathcal{S}_+$
А	2	$_A^+$	$\mathcal{P}^+\mathcal{S}$
AIII	3	$_{lpha}A_{-}^{-lpha}$	$\mathcal{T}^-\mathcal{S}$
А	4	$_{+}A^{-}$	$\mathcal{T}^-\mathcal{S}$
AIII	5	$_{\alpha}A_{+}^{-}$	$\mathcal{T}^-\mathcal{S}_+$
А	6	$_A^{-}$	$\mathcal{P}^{-}\mathcal{S}$
AIII	7	$_{lpha}A^{lpha}_{-}$	$\mathcal{T}^+\mathcal{S}$

and antisymmetries, the complex Altland-Zirnbauer classes with antiunitary symmetries and antisymmetries, and the real Altland-Zirnbauer classes. For each of these Shiozaki-Sato classes, the tables also list a representative (anti)symmetry operation, consisting of a unitary symmetry S squaring to one or a product of a unitary symmetry and one of the fundamental nonspatial symmetry operations $\mathcal{T}, \mathcal{P}, \text{ or } \mathcal{C},$ with indices $\eta_{\mathcal{T},\mathcal{P},\mathcal{C}}$ specifying the fundamental commutation or anticommutation relations with the nonspatial symmetries \mathcal{T} , \mathcal{P} , and \mathcal{C} , if present. We implicitly assume that (anti)symmetry operations \mathcal{T} , \mathcal{P} , and \mathcal{C} used for the construction of the representative (anti)symmetry operation commute with the crystalline symmetry operation S. With these assumptions, the indicated square of \mathcal{T} and \mathcal{P} (in Table III) and the commutation relations of S with C (in Tables II and III) or with T or P(in Table IV) fix the algebraic properties of the representative (anti)symmetry operations TS, PS, and CS.

Following this scheme, Shiozaki and Sato have classified all insulators and superconductors with a single crystalline order-two unitary or antiunitary symmetry or antisymmetry [19]. Central to the classification of Ref. [19] is a set of isomorphisms between the groups $K^{\mathbb{C}}(s,t|d_{\parallel},d)$, $K^{\mathbb{C}}(s|d_{\parallel},d)$, and $K^{\mathbb{R}}(s,t|d_{\parallel},d)$ classifying *d*-dimensional Hamiltonians in the Shiozaki-Sato symmetry class (s,t) or *s* and with d_{\parallel} inverted spatial dimensions. For the complex Altland-Zirnbauer classes with unitary (anti)symmetry these isomorphisms are (with $d_{\parallel} < d$)

$$K^{\mathbb{C}}(s,t|d_{\parallel},d) = K^{\mathbb{C}}(s,t+1|d_{\parallel}+1,d)$$

= $K^{\mathbb{C}}(s-1,t|d_{\parallel},d-1),$ (6)

with the integers s and t taken mod 2. For the complex Altland-Zirnbauer classes with antiunitary (anti)symmetry, the isomorphisms read

$$K^{\mathbb{C}}(s|d_{\parallel},d) = K^{\mathbb{C}}(s-2|d_{\parallel}+1,d)$$
$$= K^{\mathbb{C}}(s-1|d_{\parallel},d-1),$$
(7)

TABLE IV. Shiozaki-Sato equivalence classes of symmetry and antisymmetry operations for the eight real Altland-Zirnbauer classes. The symbols $_{\sigma}U^{\pm}_{\eta\tau,\eta_{\mathcal{P}}}$ and $_{\sigma}A^{\pm}_{\eta\tau,\eta_{\mathcal{P}}}$ are used to denote unitary symmetry (U, $\sigma = +$), unitary antisymmetry (U, $\sigma = -$), antiunitary symmetry (A, $\sigma = +$), and antiunitary antisymmetry (A, $\sigma = -$) operations that square to ± 1 and commute ($\eta_{\mathcal{T},\mathcal{P}} = +$) or anticommute ($\eta_{\mathcal{T},\mathcal{P}} = -$) with time-reversal and particle-hole conjugation, if applicable. The last column lists a unitary crystalline symmetry $S_{\eta_{\mathcal{T},\eta_{\mathcal{P}}}$ or the product of a unitary crystalline symmetry and the chiral operation C as a representative of the equivalence class.

AZ class	S	t	symmetry operation	representative
AI	0	0	$_{+}U^{lpha}_{lpha}, \ _{+}A^{+}_{lpha}$	\mathcal{S}_+
BDI	1	0	$_{lpha}U^{eta}_{eta,eta},\ _{lpha}A^+_{eta,eta}$	\mathcal{S}_{++}
D	2	0	$_+U^lpha_lpha,\A^+_lpha$	\mathcal{S}_+
DIII	3	0	$_{lpha}U^{lphaeta}_{eta,eta},\ _{lpha}A^{-lpha}_{eta,eta}$	\mathcal{S}_{++}
AII	4	0	$_+U^{lpha}_{lpha}, \ _+A^{lpha}$	\mathcal{S}_+
CII	5	0	$_{\alpha}U^{\beta}_{\beta,eta},\ _{\alpha}A^{-}_{\beta,eta}$	\mathcal{S}_{++}
С	6	0	$_+U^{\alpha}_{\alpha}, \A^{\alpha}$	\mathcal{S}_+
CI	7	0	$_{\alpha}U^{lphaeta}_{eta,eta},\ _{lpha}A^{lpha}_{eta,eta}$	\mathcal{S}_{++}
AI	0	1	$_{-}U^{lpha}$. $_{-}A^{-}$	\mathcal{CS}_{-}
BDI	1	1	$_{\alpha}U^{lphaeta}_{eta,-eta},\ _{lpha}A^{lpha}_{eta,-eta}$	\mathcal{S}_{+-}
D	2	1	$U^lpha_lpha, \ _+A^+_lpha$	\mathcal{CS}_+
DIII	3	1	$_{lpha}U^{eta}_{-eta,eta},\ _{lpha}A^{+}_{eta,-eta}$	\mathcal{S}_{-+}
AII	4	1	$_{-}U^{\alpha}_{\alpha}, \ _{-}A^{+}_{\alpha}$	\mathcal{CS}_{-}
CII	5	1	$_{lpha}U^{lphaeta}_{eta,-eta},\ _{lpha}A^{-lpha}_{eta,-eta}$	\mathcal{S}_{+-}
С	6	1	$U^lpha_lpha, \ _+A^lpha$	\mathcal{CS}_+
CI	7	1	$_{lpha}U^{eta}_{-eta,eta},\ _{lpha}A^{-}_{eta,-eta}$	\mathcal{S}_{-+}
AI	0	2	$_+U^{lpha}_{-lpha}, \ _+A^{lpha}$	\mathcal{S}_{-}
BDI	1	2	$_{lpha}U_{eta,eta}^{-eta},\ _{lpha}A_{eta,eta}^{-}$	$\mathcal{S}_{}$
D	2	2	$_+U^lpha_{-lpha},\A^lpha$	\mathcal{S}_{-}
DIII	3	2	$_{lpha}U^{-lphaeta}_{eta,eta},\ _{lpha}A^{lpha}_{eta,eta}$	$\mathcal{S}_{}$
AII	4	2	$_+U^lpha_{-lpha}, \ _+A^+_lpha$	\mathcal{S}_{-}
CII	5	2	$_{lpha}U^{-eta}_{eta,eta},\ _{lpha}A^+_{eta,eta}$	$\mathcal{S}_{}$
С	6	2	$_+U^{\alpha}{}_{\alpha}, \A^+_{\alpha}$	\mathcal{S}_{-}
CI	7	2	$_{lpha}U_{eta,eta}^{-lphaeta},\ _{lpha}A_{eta,eta}^{-lpha}$	$\mathcal{S}_{}$
AI	0	3	$_{-}U^{lpha}_{lpha}, \ _{-}A^{+}_{lpha}$	\mathcal{CS}_+
BDI	1	3	$_{\alpha}U^{\alpha\beta}_{-\beta,\beta}, \ _{\alpha}A^{-lpha}_{-\beta,\beta}$	\mathcal{S}_{-+}
D	2	3	$_{-}U^{lpha}_{-lpha}, \ _{+}A^{-}_{lpha}$	\mathcal{CS}_{-}
DIII	3	3	$_{lpha}U^{eta}_{eta,-eta},\ _{lpha}A^{-}_{eta,-eta}$	\mathcal{S}_{+-}
AII	4	3	$_{-}U^{\alpha}$, $_{-}A^{-}$	\mathcal{CS}_+
CII	5	3	$_{\alpha}U^{lphaeta}_{-eta,eta},\ _{lpha}A^{lpha}_{-eta,eta}$	\mathcal{S}_{-+}
С	6	3	$_{-}U^{lpha}_{-lpha}, \ _{+}A^{+}_{lpha}$	\mathcal{CS}_{-}
CI	7	3	$_{lpha}U^{eta}_{eta,-eta},\ _{lpha}A^+_{eta,-eta}$	\mathcal{S}_{+-}

where the label *s* is taken mod 8. Finally, the isomorphisms for the real Altland-Zirnbauer classes are

$$K^{\mathbb{R}}(s,t|d_{\parallel},d) = K^{\mathbb{R}}(s,t+1|d_{\parallel}+1,d)$$
$$= K^{\mathbb{R}}(s-1,t|d_{\parallel},d-1),$$
(8)

where the integers s and t are taken mod 8 and mod 4, respectively. When applied repeatedly, these isomorphisms can be used to relate the classification problem of d-dimensional

TABLE V. Classification of topological crystalline phases with an order-two crystalline symmetry or antisymmetry for the complex Altland-Zirnbauer classes, based on Ref. [19]. The symbols \mathcal{M}, \mathcal{R} , and \mathcal{I} refer to mirror reflection ($d_{\parallel} = 1$), twofold rotation ($d_{\parallel} = 2$), and inversion ($d_{\parallel} = d = 3$), respectively. The entries in brackets give the purely crystalline component $K'^{\mathbb{C}}(s,t|d_{\parallel},d)$ if different from the full group $K^{\mathbb{C}}(s,t|d_{\parallel},d)$.

class	S	t	d = 2 \mathcal{M}	d = 2 \mathcal{R}	d = 3 \mathcal{M}	d = 3 \mathcal{R}	d = 3 \mathcal{I}
$\overline{ \begin{matrix} \mathbf{A}^{\mathcal{S}} \\ \mathbf{AIII}^{\mathcal{S}_+} \end{matrix} }$	0 1	0 0	0 Z	$\mathbb{Z}^2(\mathbb{Z})$ 0	\mathbb{Z} 0	$0 \ \mathbb{Z}^2(\mathbb{Z})$	\mathbb{Z}
$\overline{\mathbf{A}^{\mathcal{CS}}}_{\mathbf{AIII}^{\mathcal{S}_{-}}}$	0 1	1 1	$\mathbb{Z}^2(\mathbb{Z})$ 0	0 Z	0 $\mathbb{Z}^2(\mathbb{Z})$	\mathbb{Z} 0	0 $\mathbb{Z}^2(\mathbb{Z})$

Hamiltonians with an order-two crystalline symmetry to a zero-dimensional classification problem, which can be solved with elementary methods. The Shiozaki-Sato classification for two and three dimensional crystals with a mirror reflection \mathcal{M} , twofold rotation \mathcal{R} , or inversion symmetry \mathcal{I} is summarized in Tables V–VII. The corresponding classifying groups for complex and real Altland-Zirnbauer classes without crystalline symmetries are denoted $K^{\mathbb{C}}(s,d)$ and $K^{\mathbb{R}}(s,d)$, respectively. Since they are well known [15–17,39–42] we do not list them here explicitly; if needed, they can be inferred from Table I, which lists K(s,d-1) for d = 2 and 3.

Some of the topological crystalline phases remain topologically nontrivial if the crystalline symmetry is broken. These are strong topological insulators or superconductors, which have gapless states at all boundaries, not only at boundaries that are invariant under the symmetry operation. The remaining "purely crystalline" topological phases, which become trivial if the crystalline symmetry is broken, are classified by a subgroup of the classifying groups $K^{\mathbb{C}}(s,t|d_{\parallel},d), K^{\mathbb{C}}(s|d_{\parallel},d),$ and $K^{\mathbb{R}}(s,t|d_{\parallel},d)$, which we denote $K'^{\mathbb{C}}(s,t|d_{\parallel},d), K'^{\mathbb{C}}(s|d_{\parallel},d)$, and $K'^{\mathbb{R}}(s,t|d_{\parallel},d)$, respectively. The quotient groups $K(s,t|d_{\parallel},d)/K'(s,t|d_{\parallel},d)$, which

TABLE VI. Classification of topological crystalline phases with an order-two antiunitary crystalline symmetry or antisymmetry for the complex Altland-Zirnbauer classes, based on Ref. [19]. The symbols $\mathcal{M}, \mathcal{R}, \text{and } \mathcal{I}$ refer to mirror reflection $(d_{\parallel} = 1)$, twofold rotation $(d_{\parallel} = 2)$, and inversion $(d_{\parallel} = d = 3)$, respectively. The entries in brackets give the purely crystalline component $K'^{\mathbb{C}}(s|d_{\parallel},d)$ if different from the full group $K^{\mathbb{C}}(s|d_{\parallel},d)$.

class	S	d = 2 \mathcal{M}	d = 2 \mathcal{R}	d = 3 \mathcal{M}	d = 3 \mathcal{R}	d = 3 \mathcal{I}
$\overline{\mathrm{A}^{\mathcal{T}^{+}\mathcal{S}}}$	0	ℤ (0)	\mathbb{Z}_2	0	\mathbb{Z}_2	0
$\text{AIII}^{\mathcal{T}^+\mathcal{S}_+}$	1	\mathbb{Z}_2	0	$\mathbb{Z}\left(0 ight)$	\mathbb{Z}_2	$2\mathbb{Z}(0)$
$A^{\mathcal{P}^+\mathcal{S}}$	2	\mathbb{Z}_2	2Z (0)	\mathbb{Z}_2	0	0
$\text{AIII}^{\mathcal{T}^-\mathcal{S}}$	3	0	0	\mathbb{Z}_2	$2\mathbb{Z}\left(0 ight)$	0
$A^{\mathcal{T}^{-}\mathcal{S}}$	4	2Z (0)	0	0	0	0
$\text{AIII}^{\mathcal{T}^-\mathcal{S}_+}$	5	0	0	$2\mathbb{Z}\left(0 ight)$	0	$\mathbb{Z}\left(0 ight)$
$A^{\mathcal{P}^-\mathcal{S}}$	6	0	$\mathbb{Z}\left(0 ight)$	0	0	\mathbb{Z}_2
$\operatorname{AIII}^{\mathcal{T}^+\mathcal{S}}$	7	0	\mathbb{Z}_2	0	$\mathbb{Z}\left(0 ight)$	\mathbb{Z}_2

TABLE VII. Classification of topological crystalline phases with an order-two crystalline symmetry or antisymmetry for the real Altland-Zirnbauer classes, based on Ref. [19]. The symbols \mathcal{M} , \mathcal{R} , and \mathcal{I} refer to mirror reflection ($d_{\parallel} = 1$), twofold rotation ($d_{\parallel} = 2$), and inversion ($d_{\parallel} = d = 3$), respectively. The entries in brackets give the purely crystalline component $K'^{\mathbb{R}}(s,t|d_{\parallel},d)$ if different from the full group $K^{\mathbb{R}}(s,t|d_{\parallel},d)$.

			d = 2	d = 2	d = 3	d = 3	d = 3
class	\$	t	\mathcal{M}	$\mathcal R$	\mathcal{M}	\mathcal{R}	\mathcal{I}
$\mathrm{AI}^{\mathcal{S}_+}$	0	0	0	$2\mathbb{Z}$	0	0	$2\mathbb{Z}$
$\text{BDI}^{\mathcal{S}_{++}}$	1	0	\mathbb{Z}	0	0	$2\mathbb{Z}$	0
$D^{\mathcal{S}_+}$	2	0	\mathbb{Z}_2	$\mathbb{Z}\left(0 ight)$	\mathbb{Z}	0	0
$\text{DIII}^{\mathcal{S}_{++}}$	3	0	\mathbb{Z}_2	0	\mathbb{Z}_2	$\mathbb{Z}\left(0 ight)$	0
$\mathrm{AII}^{\mathcal{S}_+}$	4	0	0	$2\mathbb{Z}(4\mathbb{Z})$	\mathbb{Z}_2	0	$\mathbb{Z}(2\mathbb{Z})$
$\text{CII}^{\mathcal{S}_{++}}$	5	0	$2\mathbb{Z}$	0	0	$2\mathbb{Z}(4\mathbb{Z})$	$\mathbb{Z}_{2}(0)$
$\mathrm{C}^{\mathcal{S}_+}$	6	0	0	$\mathbb{Z}\left(0 ight)$	$2\mathbb{Z}$	0	\mathbb{Z}_2
$\text{CI}^{\mathcal{S}_{++}}$	7	0	0	0	0	ℤ (0)	0
$AI^{\mathcal{CS}_{-}}$	0	1	0	0	0	0	0
$\text{BDI}^{\mathcal{S}_{+-}}$	1	1	0	\mathbb{Z}	0	0	$2\mathbb{Z}$
$D^{\mathcal{CS}_+}$	2	1	$\mathbb{Z}^{2}(\mathbb{Z})$	\mathbb{Z}_2	0	\mathbb{Z}	0
$\text{DIII}^{\mathcal{S}_{-+}}$	3	1	$\mathbb{Z}_2^2(\mathbb{Z}_2)$	\mathbb{Z}_2	$\mathbb{Z}^{2}(\mathbb{Z})$	\mathbb{Z}_2	$\mathbb{Z}(0)$
$AII^{CS_{-}}$	4	1	$\mathbb{Z}_2^{\tilde{2}}(\mathbb{Z}_2)$	0	$\mathbb{Z}_2^2(\mathbb{Z}_2)$	\mathbb{Z}_2	0
$\text{CII}^{\mathcal{S}_{+-}}$	5	1	0	$2\mathbb{Z}$	$\mathbb{Z}_2^{ ilde{2}}(\mathbb{Z}_2)$	0	$2\mathbb{Z}(4\mathbb{Z})$
$C^{\mathcal{CS}_+}$	6	1	$2\mathbb{Z}^2(2\mathbb{Z})$	0	0	$2\mathbb{Z}$	0
$\mathrm{CI}^{\mathcal{S}_{-+}}$	7	1	0	0	$2\mathbb{Z}^2(2\mathbb{Z})$	0	$\mathbb{Z}\left(0 ight)$
$\overline{\mathrm{AI}^{\mathcal{S}_{-}}}$	0	2	0	0	$2\mathbb{Z}$	0	0
$BDI^{S_{}}$	1	2	0	0	0	0	0
$D^{\mathcal{S}_{-}}$	2	2	0	$\mathbb{Z}^{2}(\mathbb{Z})$	0	0	\mathbb{Z}
$\text{DIII}^{\mathcal{S}_{}}$	3	2	$\mathbb{Z}(2\mathbb{Z})$	$\mathbb{Z}_2^2(\mathbb{Z}_2)$	0	$\mathbb{Z}^{2}(\mathbb{Z})$	\mathbb{Z}_2
$AII^{S_{-}}$	4	2	$\mathbb{Z}_{2}(0)$	$\mathbb{Z}_2^{\overline{2}}(\mathbb{Z}_2)$	$\mathbb{Z}(2\mathbb{Z})$	$\mathbb{Z}_2^2(\mathbb{Z}_2)$	\mathbb{Z}_2
$CII^{S_{}}$	5	2	\mathbb{Z}_2	0	$\mathbb{Z}_{2}(0)$	$\mathbb{Z}_2^2(\mathbb{Z}_2)$	0
$\mathbf{C}^{\mathcal{S}_{-}}$	6	2	0	$2\mathbb{Z}^2(2\mathbb{Z})$	\mathbb{Z}_2	0	$2\mathbb{Z}$
CI ^S	7	2	$2\mathbb{Z}$	0	0	$2\mathbb{Z}^2(2\mathbb{Z})$	0
$AI^{\mathcal{CS}_+}$	0	3	$2\mathbb{Z}$	0	0	$2\mathbb{Z}$	0
$BDI^{\mathcal{S}_{-+}}$	1	3	0	0	$2\mathbb{Z}$	0	0
$D^{\mathcal{CS}}$	2	3	$\mathbb{Z}\left(0 ight)$	0	0	0	0
$\text{DIII}^{\mathcal{S}_{+-}}$	3	3	0	$\mathbb{Z}(2\mathbb{Z})$	$\mathbb{Z}\left(0 ight)$	0	$\mathbb{Z}^{2}(\mathbb{Z})$
$AII^{\mathcal{CS}_+}$	4	3	$2\mathbb{Z}(4\mathbb{Z})$	$\mathbb{Z}_{2}(0)$	0	$\mathbb{Z}(2\mathbb{Z})$	$\mathbb{Z}_2^2(\mathbb{Z}_2)$
$CII^{S_{-+}}$	5	3	0	\mathbb{Z}_2	$2\mathbb{Z}(4\mathbb{Z})$	$\mathbb{Z}_2(0)$	$\mathbb{Z}_2^{\tilde{2}}(\mathbb{Z}_2)$
$C^{\mathcal{CS}}$	6	3	$\mathbb{Z}\left(0 ight)$	0	0	\mathbb{Z}_2	0
CI ^{S+-}	7	3	0	$2\mathbb{Z}$	$\mathbb{Z}\left(0 ight)$	0	$2\mathbb{Z}^2(2\mathbb{Z})$

are subgroups of the classifying groups K(s,d) without crystalline symmetries, classify the strong topological phases that are compatible with the crystalline symmetry. Tables V–VII also list the groups $K'^{\mathbb{C}}$ and $K'^{\mathbb{R}}$ between brackets if they are different from the full classifying groups $K^{\mathbb{C}}$ and $K^{\mathbb{R}}$. The "purely crystalline" subgroups are evaluated in Sec. IV B and Appendix C.

The Shiozaki-Sato classification of topological crystalline insulators and superconductors with an order-two crystalline symmetry [19], as well as the preceding complete classifications of mirror-symmetric topological insulators and superconductors [20,21], is a "strong" classification, in the sense that it addresses topological features that are robust to a resizing of the unit cell, allowing the addition of perturbations that break the translation symmetry of the original (smaller) unit cell, while preserving the crystalline symmetries. Reference [19] argues that for such a strong classification it is sufficient to classify Hamiltonians $H_d(\mathbf{k})$ with argument \mathbf{k} defined on a sphere, rather than on a Brillouin zone of a shape determined by the underlying Bravais lattice. The construction and classification of second-order topological insulators and superconductors that we pursue here also follows the paradigm of a strong classification scheme. Since boundaries play an essential role when considering second-order topological phases, we will not deform the Brillouin zone into a sphere, as in Ref. [19], but instead use the freedom offered by the possibility to resize the unit cell to restrict ourselves to rectangular Bravais lattice with mirror plane and rotation axes aligned with the coordinate axes. This is consistent with the mathematical form of the symmetry operations given in Eqs. (2)–(5) above.

III. DIMENSIONAL REDUCTION

The dimension-raising and lowering isomorphisms devised by Shiozaki and Sato apply to Hamiltonians with argument **k** defined on a sphere [19], rather than on a torus, which complicates a direct application to crystals with boundaries and corners. For that reason, we here make use of an alternative dimension-lowering map, which maps a Shiozaki-Sato class with index s in d dimensions to a Shiozaki-Sato class with index s - 1 in d - 1 dimensions, while preserving the second Shiozaki-Sato index t and the number of inverted dimensions d_{\parallel} . Our dimension-lowering map is a generalization of a map first proposed by Fulga et al. for the standard Altland-Zirnbauer classes [43], and recently extended to mirrorreflection-symmetric models by two of us [22]. Though not as powerful as the isomorphisms of Ref. [19], which also relate symmetry classes with different d_{\parallel} , this map is sufficient for the purpose of determining the conditions under which a nontrivial bulk crystalline phase implies the existence of zero-energy corner states (for a two-dimensional crystal) or gapless hinge modes (for a three-dimensional crystal).

The dimension-lowering procedure starts from the calculation of the reflection matrix r_d for a *d*-dimensional Hamiltonian H_d embedded in a two-terminal scattering geometry. Following Ref. [43], the reflection matrix is reinterpreted as a Hamiltonian H_{d-1} in d-1 dimensions, but with a symmetry class that is different from that of the original Hamiltonian H_d . This reinterpretation is different for Hamiltonians H_d with and without chiral antisymmetry. If H_d has a chiral antisymmetry, one can choose a basis of scattering states such that r_d is a Hermitian matrix, allowing the definition of a Hamiltonian H_{d-1} without chiral antisymmetry as

$$H_{d-1} = r_d. (9)$$

On the other hand, if H_d has no chiral antisymmetry, Fulga *et al.* set

$$H_{d-1} = \begin{pmatrix} 0 & r_d \\ r_d^{\dagger} & 0 \end{pmatrix}, \tag{10}$$

which has a chiral antisymmetry with $U_c = \text{diag}(1,-1)$. A more detailed review of the reflection-matrix based dimensional reduction scheme is given in Appendix A. In the appendix, we also show that if H_d has a crystalline symmetry or antisymmetry of Shiozaki-Sato class (s,t) with $d_{\parallel} < d$ then

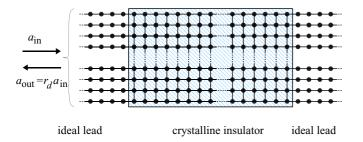


FIG. 3. Schematic picture of a lattice model for a crystalline insulator in a two-terminal scattering geometry. The reflection matrix r_d relates the amplitudes a_{in} and a_{out} of incident and reflected waves as shown in the figure. The ideal leads are modeled as a grid of parallel one-dimensional chains, which endows the reflection matrix r_d with a real-space structure.

 H_{d-1} has a crystalline symmetry of class (s - 1, t) with the same value of d_{\parallel} . (This was shown in Ref. [22] for unitary mirror symmetries and antisymmetries with $d_{\parallel} = 1$.)

Although Refs. [22,43] apply the reflection-matrix-based reduction scheme to Hamiltonians with periodic boundary conditions, the mapping of Eqs. (9) and (10) can also be used in a real-space formulation, where it can be applied to crystals with boundaries. In particular, the mapping of Eqs. (9) and (10) maps d'-dimensional protected boundary modes of H_d to d' - 1-dimensional boundary modes of H_{d-1} for all $1 \leq d' < d$, thus not only providing a link between regular first-order topological insulators and superconductors in different dimensions, but also between second-order topological insulators.

To show how this works explicitly, we consider a ddimensional crystalline insulator or superconductor, embedded in a two-terminal scattering geometry and of finite size in the transverse directions, as shown schematically in Fig. 3 for a two-dimensional lattice model. We then calculate the reflection matrix $r_d(\mathbf{r}_{\perp}, \mathbf{r}'_{\perp})$ for an ideal lead consisting of a grid of one-dimensional chains at discrete coordinates \mathbf{r}_{\perp} in the transverse direction, see Fig. 3, and construct a Hermitian lattice Hamiltonian $H_{d-1}(\mathbf{r}_{\perp},\mathbf{r}'_{\perp})$ using the mapping of Eqs. (9) and (10). Since it is derived from a reflection matrix r_d for a lead with a finite (d-1)-dimensional cross section and open boundary conditions in the transverse direction, H_{d-1} also describes a (d-1)-dimensional system of finite size and open boundary conditions. For a crystalline insulator or superconductor of finite width, the existence of gapless modes along the sample boundary implies the existence of perfectly transmitted modes along sample boundaries (in case of a first-order topological insulator or superconductor) or hinges (for a second-order topological insulator or superconductor). Since the total scattering matrix, describing reflection and transmission, is unitary, any such perfectly transmitted modes correspond to a zero singular value of the reflection matrix $r_d(\mathbf{r}_{\perp}, \mathbf{r}'_{\perp})$ and, hence, to a zero-energy eigenstate of H_{d-1} . Since these gapless modes derive from transmitted modes proceeding along the sample boundary, their eigenvectors have support near the lead's boundaries (if H_d is a first-order topological insulator) or the intersection of two of the lead's boundaries (if H_d is a second-order topological insulator), so that they represent true boundary/corner/hinge modes of H_{d-1} .

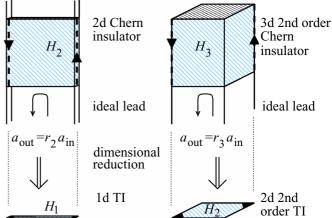


FIG. 4. Comparison of the reflection-matrix-based dimensional reduction scheme applied to a two-dimensional Chern insulator (left) and a three-dimensional second-order Chern insulator. In each case a lower-dimensional Hamiltonian can be constructed out of the reflection matrix r_d describing scattering from a half-infinite crystal coupled to an ideal lead. Upon constructing the lower-dimensional Hamiltonian H_{d-1} , the chiral edge states (left) and hinge states (right) map to protected zero-energy eigenstates localized near ends (left) or corners (right).

As an example, we consider a Chern insulator in two dimensions and a second-order Chern insulator in three dimensions, shown schematically in Fig. 4. In both cases, the corresponding Altland-Zirnbauer class is Cartan class A. The two-dimensional Chern insulator has chiral modes propagating along the sample's edges, see Fig. 4 (left). When the Chern insulator is embedded in a two-terminal scattering geometry, the presence of the edge modes leads to perfectly transmitted modes or, equivalently, to zero singular values of the reflection matrix r_d . The left and right eigenvectors corresponding to this zero mode, which build the corresponding eigenvectors of the Hamiltonian H_{d-1} calculated via Eq. (10), are localized near the lead edges. Similarly, a three-dimensional second-order Chern insulator has chiral hinge modes, as shown schematically in Fig. 4 (right). Again, when embedded in a scattering geometry, the presence of the hinge modes leads to perfectly transmitted modes and, hence, zero singular values of the reflection matrix r_d . The support of the corresponding left and right eigenvectors is near the lead hinges that are connected to the sample hinges carrying the chiral modes. Correspondingly, the Hamiltonian H_{d-1} obtained from the dimensional reduction scheme has zero-energy eigenstates at sample corners. Hence H_{d-1} is a second-order topological insulator.

A numerical simulation of this scenario is shown in Fig. 5. The dimensional reduction scheme has been applied to a twodimensional lattice model with Hamiltonian

$$H = (m + 2 - \cos k_1 - \cos k_2)\sigma_1 + \sin k_1\sigma_2 + \sin k_2\sigma_3,$$
(11)

which describes a two-dimensional Chern insulator for -2 < m < 0, and to a lattice model of a three-dimensional second-order Chern insulator [4,9], which has Hamiltonian

$$H_{3} = (m + 3 - \cos k_{1} - \cos k_{2} - \cos k_{3})\tau_{1}\sigma_{1}$$
$$+ \tau_{1}\sigma_{3}\sin k_{1} + \tau_{2}\sin k_{2} + \tau_{3}\sin k_{3} + b\tau_{1} \qquad (12)$$

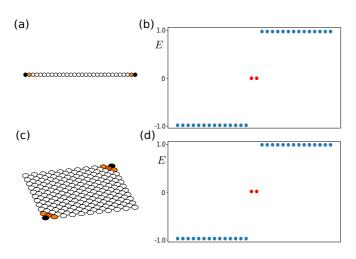


FIG. 5. Support of the zero-energy eigenstates (a) and 30 lowest energies of the spectrum (b) of the mapped Hamiltonian H_1 for a twodimensional Chern insulator with Hamiltonian H_2 given in Eq. (11), following the reflection-matrix-based dimensional reduction scheme. (c) and (d) show the same for the mapped Hamiltonian H_2 for the three-dimensional second-order Chern insulator with Hamiltonian H_3 of Eq. (12) with b = 0.4.

with -2 < m < 0 and *b* numerically small. In both models, the σ_j and τ_j are Pauli matrices acting on different spinor degrees of freedom. Figure 5 shows the spectra of the mapped Hamiltonians H_{d-1} [Figs. 5(b) and 5(d)], calculated using the KWANT software package [44], as well as the support of the zero-energy eigenstates [(c) and (d)]. Consistent with the scenario laid out above, the spectra are gapped up to two zero eigenvalues, which have support at the ends of the mapped one-dimensional chain [Fig. 5(a)] and at mirror-reflectionsymmetric corners [Fig. 5(c)].

IV. MIRROR REFLECTION-SYMMETRIC SECOND-ORDER TOPOLOGICAL INSULATORS AND SUPERCONDUCTORS

A. Classification of mirror-symmetric corners and hinges

We now proceed with the classification of zero-energy states at mirror-symmetric corners and gapless hinge modes at mirror-symmetric hinges of a mirror-symmetric crystalline insulator or superconductor. As explained in Introduction, such a classification depends on the possible presence of local mirror-symmetry-breaking perturbations at corners or hinges, and on whether it is an "intrinsic" (termination-independent) classification or an "extrinsic" (termination-dependent) one. We recall that we term a classification intrinsic if it is invariant under a change of lattice termination, as long as the mirror symmetry of the corner or hinge is preserved, and extrinsic if it depends on termination. The intrinsic classification describes properties of the bulk lattice, which is why it is closely related to the classification of bulk topological crystalline phases, as we discuss below. Although the extrinsic classification is termination dependent, it is important to point out that the extrinsic classification remains valid in the presence of perturbations that do not close the boundary gap, such as weak disorder. Figure 6 schematically shows the four classification rules that follow from the options discussed above for the case

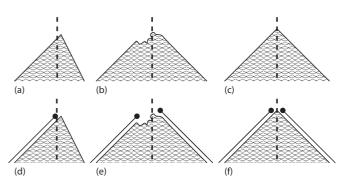


FIG. 6. Schematic picture of a generic corner (a), a mirrorsymmetric corner with locally broken mirror symmetry (b), and a mirror-symmetric corner in a crystal with a bulk mirror symmetry. (d)–(f) represent the possibility to add zero-energy corner states by changing the lattice termination. Effectively, this amounts to the addition of one-dimensional topological insulators or superconductors to the boundaries. At a generic corner, it is possible to change the termination of only one boundary, as shown in (d). In a symmetric corner, such a change in termination needs to be applied to both symmetry-related boundaries, shown schematically in (e) and (f) for a corner with and without a perturbation that locally breaks the mirror symmetry.

of a two-dimensional mirror-symmetric crystal, and contrasts these with the classification of a generic corner discussed in the Introduction.

We denote the classifying groups for corners according to the four possible classification rules that arise from the above considerations as $\mathcal{K}_i(s,t|d_{\parallel},d)$, $\bar{\mathcal{K}}_i(s,t|d_{\parallel},d)$, $\mathcal{K}_e(s,t|d_{\parallel},d)$, and $\bar{\mathcal{K}}_e(s,t|d_{\parallel},d)$, where the subscripts i, e refer to intrinsic (termination-independent) and extrinsic (terminationdependent) classification and the bar refers to corners or hinges with locally broken mirror reflection symmetry. For mirror reflection $d_{\parallel} = 1$ throughout. (The second argument is omitted for the complex Altland-Zirnbauer classes with antiunitary symmetries and antisymmetries.) Tables VIII–X contain the complete classification results, ordered as \mathcal{K}_i , $\bar{\mathcal{K}}_i$ (\mathcal{K}_e , $\bar{\mathcal{K}}_e$).

Although we will explain the derivation of each entry in the table in detail below and in the appendix, we first outline the general strategy that results in this classification. Our first observation is that the extrinsic, termination-dependent,

TABLE VIII. Classification of mirror-symmetric corners (d = 2) or hinges (d = 3) of second-order topological insulators and superconductors in the complex Altland-Zirnbauer classes with unitary symmetries or antisymmetries. The first two entries in the fourth and fifth column give the intrinsic, termination-independent, classification without and with perturbations that locally break mirror symmetry at the corner or hinge. The entries between brackets give the corresponding extrinsic, termination-dependent classification. The ordering is $\mathcal{K}_i, \bar{\mathcal{K}}_i (\mathcal{K}_e, \bar{\mathcal{K}}_e)$.

AZ class	S	t	d = 2	d = 3
$\overline{\mathbf{A}^{\mathcal{M}}}$	0	0	-	$\mathbb{Z},\mathbb{Z}_2(\mathbb{Z}^2,\mathbb{Z})$
$\operatorname{AIII}^{\mathcal{M}_+}$	1	0	$\mathbb{Z},\mathbb{Z}_2(\mathbb{Z}^2,\mathbb{Z})$	-
$\overline{\mathbf{A}^{\mathcal{CM}}}$ $\mathbf{AIII}^{\mathcal{M}_{-}}$	0	1	$\mathbb{Z},0(\mathbb{Z},0)$	-
$\operatorname{AIII}^{\mathcal{M}_{-}}$	1	1	-	$\mathbb{Z},0(\mathbb{Z},0)$

TABLE IX. Classification of mirror-symmetric corners (d = 2) or hinges (d = 3) of second-order topological insulators and superconductors in the complex Altland-Zirnbauer classes with antiunitary symmetries or antisymmetries. The ordering is $\mathcal{K}_i, \bar{\mathcal{K}}_i (\mathcal{K}_e, \bar{\mathcal{K}}_e)$.

AZ class	S	d = 2	d = 3
$\overline{A^{\mathcal{T}^+\mathcal{M}}}$	0	-	-
$\text{AIII}^{\mathcal{T}^+\mathcal{M}_+}$	1	$\mathbb{Z}_2,\mathbb{Z}_2\left(\mathbb{Z},\mathbb{Z} ight)$	-
$\mathrm{A}^{\mathcal{P}^+\mathcal{M}}$	2	$\mathbb{Z}_{2},0(\mathbb{Z}_{2},0)$	$\mathbb{Z}_2, \mathbb{Z}_2(\mathbb{Z}, \mathbb{Z})$
$\mathrm{AIII}^{\mathcal{T}^-\mathcal{M}}$	3	$0,0(\mathbb{Z}_2,0)$	$\mathbb{Z}_{2},0(\mathbb{Z}_{2},0)$
$A^{\mathcal{T}^-\mathcal{M}}$	4	-	$0,0(\mathbb{Z}_2,0)$
$\mathrm{AIII}^{\mathcal{T}^-\mathcal{M}_+}$	5	$0,0(2\mathbb{Z},2\mathbb{Z})$	-
$A^{\mathcal{P}^-\mathcal{M}}$	6	-	$0,0(2\mathbb{Z},2\mathbb{Z})$
$\operatorname{AIII}^{\mathcal{T}^+\mathcal{M}}$	7	-	-

classification of mirror symmetric corners/hinges is identical to the classification of end states of (d-1)-dimensional insulators and superconductors with a crystalline symmetry

TABLE X. Classification of mirror-symmetric corners (d = 2) or hinges (d = 3) of second-order topological insulators and superconductors in the real Altland-Zirnbauer classes. The ordering is $\mathcal{K}_i, \bar{\mathcal{K}}_i(\mathcal{K}_e, \bar{\mathcal{K}}_e)$.

class	S	t	d = 2	d = 3
$AI^{\mathcal{M}_+}$	0	0	-	-
$\text{BDI}^{\mathcal{M}_{++}}$	1	0	$\mathbb{Z},\mathbb{Z}_2\left(\mathbb{Z}^2,\mathbb{Z} ight)$	-
$D^{\mathcal{M}_+}$	2	0	$\mathbb{Z}_2, \mathbb{Z}_2\left(\mathbb{Z}_2^2, \mathbb{Z}_2\right)$	$\mathbb{Z},\mathbb{Z}_2(\mathbb{Z}^2,\mathbb{Z})$
$\text{DIII}^{\mathcal{M}_{++}}$	3	0	$\mathbb{Z}_2,\mathbb{Z}_2\left(\mathbb{Z}_2^2,\mathbb{Z}_2 ight)$	$\mathbb{Z}_2,\mathbb{Z}_2\left(\mathbb{Z}_2^2,\mathbb{Z}_2 ight)$
$\mathrm{AII}^{\mathcal{M}_+}$	4	0	-	$\mathbb{Z}_2, \mathbb{Z}_2 (\mathbb{Z}_2^2, \mathbb{Z}_2)$
$\text{CII}^{\mathcal{M}_{++}}$	5	0	$2\mathbb{Z},\mathbb{Z}_2(2\mathbb{Z}^2,2\mathbb{Z})$	-
$C^{\mathcal{M}_{+}}$	6	0	-	$2\mathbb{Z},\mathbb{Z}_2(2\mathbb{Z}^2,2\mathbb{Z})$
$\text{CI}^{\mathcal{M}_{++}}$	7	0	-	-
$\overline{\mathrm{AI}^{\mathcal{CM}_{-}}}$	0	1	-	-
$\text{BDI}^{\mathcal{M}_{+-}}$	1	1	-	-
$D^{\mathcal{CM}_+}$	2	1	$\mathbb{Z},\mathbb{Z}_2\left(\mathbb{Z},\mathbb{Z}_2 ight)$	-
$\text{DIII}^{\mathcal{M}_{-+}}$	3	1	$\mathbb{Z}_2, \mathbb{Z}_2(\mathbb{Z}_2, \mathbb{Z}_2)$	$\mathbb{Z},\mathbb{Z}_2(\mathbb{Z},\mathbb{Z}_2)$
$AII^{\mathcal{CM}_{-}}$	4	1	$\mathbb{Z}_2,0(\mathbb{Z}_2,0)$	$\mathbb{Z}_2, \mathbb{Z}_2 (\mathbb{Z}_2, \mathbb{Z}_2)$
$\text{CII}^{\mathcal{M}_{+-}}$	5	1	-	$\mathbb{Z}_{2},0(\mathbb{Z}_{2},0)$
$C^{\mathcal{CM}_+}$	6	1	$2\mathbb{Z},0(2\mathbb{Z},0)$	-
$\mathrm{CI}^{\mathcal{M}_{-+}}$	7	1	-	$2\mathbb{Z},0(2\mathbb{Z},0)$
$\overline{\mathrm{AI}^{\mathcal{M}_{-}}}$	0	2	-	$2\mathbb{Z},0(2\mathbb{Z},0)$
$BDI^{\mathcal{M}_{}}$	1	2	$0,0(2\mathbb{Z},2\mathbb{Z})$	-
$D^{\mathcal{M}_{-}}$	2	2	-	$0,0(2\mathbb{Z},2\mathbb{Z})$
$\text{DIII}^{\mathcal{M}_{}}$	3	2	$2\mathbb{Z},\mathbb{Z}_2(2\mathbb{Z},\mathbb{Z}_2)$	-
$\operatorname{AII}^{\mathcal{M}_{-}}$	4	2	-	$2\mathbb{Z},\mathbb{Z}_2(2\mathbb{Z},\mathbb{Z}_2)$
$\text{CII}^{\mathcal{M}_{}}$	5	2	$\mathbb{Z}_2, \mathbb{Z}_2 \left(2\mathbb{Z}, 2\mathbb{Z} \right)$	-
$C^{\mathcal{M}_{-}}$	6	2	-	$\mathbb{Z}_2, \mathbb{Z}_2(2\mathbb{Z}, 2\mathbb{Z})$
$\mathrm{CI}^{\mathcal{M}_{}}$	7	2	$2\mathbb{Z},0(2\mathbb{Z},0)$	-
$\overline{\mathrm{AI}^{\mathcal{CM}_+}}$	0	3	$\mathbb{Z},0(\mathbb{Z},0)$	-
$\text{BDI}^{\mathcal{M}_{-+}}$	1	3	$0,0(\mathbb{Z}_2,0)$	$\mathbb{Z},0(\mathbb{Z},0)$
$D^{\mathcal{CM}}$	2	3	$0,0(\mathbb{Z}_2,0)$	$0,0(\mathbb{Z}_2,0)$
$\text{DIII}^{\mathcal{M}_{+-}}$	3	3	-	$0,0(\mathbb{Z}_2,0)$
$\operatorname{AII}^{\mathcal{CM}_+}$	4	3	$2\mathbb{Z},0(2\mathbb{Z},0)$	-
$\text{CII}^{\mathcal{M}_{-+}}$	5	3	-	$2\mathbb{Z},0(2\mathbb{Z},0)$
$C^{\mathcal{CM}}$	6	3	-	-
$\text{CI}^{\mathcal{M}_{+-}}$	7	3	-	-

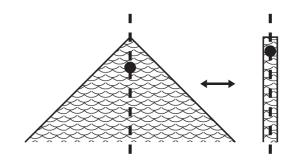


FIG. 7. The extrinsic classification of corner states in a mirrorsymmetric corner of a two-dimensional crystal is the same as that of end states of a one-dimensional crystal with a transverse mirror symmetry with $d_{\parallel} = 0$. The vertical dashed line is the mirror axis.

with $d_{\parallel} - 1 = 0$ inverted coordinates, see Fig. 7 for d = 2. By the bulk-boundary correspondence, this latter classification is identical to the corresponding bulk crystalline classification, so that we have

$$\mathcal{K}_{e}(s,t|d_{\parallel} = 1,d) = K(s,t|d_{\parallel} = 0,d-1).$$
(13)

The classifying groups $K(s,t|d_{\parallel} = 0,d-1)$ are given in Ref. [19]. They can also be obtained from Tables V–VII using the isomorphisms (6)–(8). Similarly, upon locally breaking the mirror symmetry, we obtain the equality

$$\bar{\mathcal{K}}_{e}(s,t|1,d) = K(s,t|0,d-1)/K'(s,t|0,d-1), \quad (14)$$

where $K'(s,t|d_{\parallel} = 0, d - 1)$ is the "purely crystalline" subgroup of the classifying group $K(s,t|d_{\parallel} = 0, d - 1)$, see the discussion at the end of Sec. II.

The intrinsic, termination-independent, classification of mirror-symmetric corners or hinges can be obtained via the homomorphism

$$K(s,d-1) \xrightarrow{c_t} \mathcal{K}_{e}(s,t|d_{\parallel} = 1,d), \tag{15}$$

which embeds the equivalence class of the Hamiltonian $H(\mathbf{k})$ into corresponding Shiozaki-Sato class of Hamiltonian

$$c_t[H(\mathbf{k})] = \begin{pmatrix} H(\mathbf{k}) & 0\\ 0 & \sigma_S U_S H(\mathbf{k}) U_S^{\dagger} \end{pmatrix}, \quad (16)$$

for U_S a unitary onsite symmetry ($\sigma_S = 1$) or antisymmetry ($\sigma_S = -1$) and

$$c_t[H(\mathbf{k})] = \begin{pmatrix} H(\mathbf{k}) & 0\\ 0 & \sigma_S U_S H^*(-\mathbf{k}) U_S^{\dagger} \end{pmatrix}, \qquad (17)$$

for U_S an antiunitary onsite symmetry or antisymmetry.

For the intrinsic classification, corner states or hinge modes that differ by termination effects are identified. Such corner states or hinge modes are precisely those in the image $c_t[K(s,d-1)]$, so that we have

$$\mathcal{K}_{i}(s,t|1,d) = \mathcal{K}_{e}(s,t|1,d)/c_{t}[K(s,d-1)].$$
(18)

In other words, the elements of the group $\mathcal{K}_i(s,t|1,d)$ can be viewed as topologically nontrivial d - 1-dimensional crystalline insulators or superconductors with an onsite twofold symmetry that cannot be obtained by gluing two corresponding noncrystalline d - 1-dimensional topological insulators or superconductors.

In the next section, we demonstrate, by explicit consideration of all symmetry classes, that the intrinsic (terminationindependent) classification group $\mathcal{K}_i(s,t|1,d)$ of corner or hinge states is identical to the "pure crystalline" group K'(s,t|1,d) classifying topological crystalline bulk phases that are not at the same time strong topological phases,

$$\mathcal{K}_{i}(s,t|1,d) = K'(s,t|1,d).$$
(19)

Equation (19) says that a mirror-symmetric topological crystalline phase is either a strong topological phase, with gapless modes at all boundaries, or a topological crystalline phase which can be *uniquely* characterized using protected modes at mirror-symmetric corners (for a two-dimensional crystal) or hinges (for a three-dimensional crystal). For such "pure crystalline" topological crystalline phases Eq. (19) this extends the bulk-boundary correspondence to a "corner-to-bulk correspondence" or "hinge-to-bulk correspondence."

We now discuss the classification table for the complex Altland-Zirnbauer classes with unitary mirror symmetries and antisymmetries in detail. The classification of mirrorsymmetric corners of two-dimensional crystals for the complex Altland-Zirnbauer classes with antiunitary mirror symmetries and antisymmetries and of the real classes is given in Appendix B. The classification of mirror-symmetric hinges for these classes can be obtained from the dimensional reduction scheme of Sec. III and is not discussed in detail.

Class $A^{\mathcal{M}}$, (s,t) = (0,0), d = 2. This class does not allow protected zero-energy states at corners.

Class AIII^{M_+}, (s,t) = (1,0), d = 2. At a mirror-symmetric corner zero-energy states can be counted according to their parity under mirror reflection \mathcal{M} and the chiral operation \mathcal{C} , since \mathcal{M} and \mathcal{C} commute. (Recall that we use the convention that the mirror operation \mathcal{M} squares to one.) We denote the number of corresponding modes with $N_{\sigma_{\mathcal{C},\mathcal{M}}}$. Since pairs of zero modes with opposite $\sigma_{\mathcal{C}}$ but equal $\sigma_{\mathcal{M}}$ can be gapped out by a mirror-symmetric mass term acting locally at the corner, only $N_{++} - N_{-+}$ and $N_{+-} - N_{--}$ are well defined. This gives the \mathbb{Z}^2 extrinsic classification listed in Table VIII.

By changing the termination, e.g., by adding a suitably chosen chain of atoms on a crystal face, such that the global mirror symmetry is preserved, one can add a pair of zero modes with the same σ_c , but opposite values of σ_M , see Fig. 8. (Note that such a procedure involves closing the boundary gap.) As a result, the difference $N = N_{++} + N_{--} - N_{+-} - N_{-+}$ is the only remaining invariant, and one finds a \mathbb{Z} intrinsic classification, which is the same classification as the one arising from the bulk classification of Refs. [19–22,38].

With a mirror-symmetry-breaking local perturbation at the corner, one may only distinguish corner states by their parity under C. We use N_{σ_c} to denote the number of zero modes with parity σ_c . Since pairs of zero modes with opposite σ_c can be gapped out by a mass term acting locally at the corner, only the difference $N_+ - N_-$ is well defined. This gives a \mathbb{Z} extrinsic classification in the presence of a mirror-symmetry-breaking perturbation. Moreover, changes of the termination allow one to change N_+ or N_- by an even number, resulting in a \mathbb{Z}_2 intrinsic classification in that case.

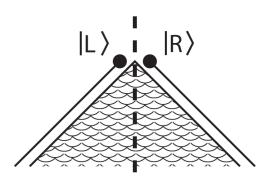


FIG. 8. Pairs of corner states may be created by "glueing" onedimensional topologically nontrivial chain to the crystal edges. Mirror symmetry requires that the chains added to mirror-related edges are mirror images of each other.

Class A^{CM} , (s,t) = (0,1), d = 2. This class allows corner modes only if the mirror antisymmetry is not broken locally at the crystal corner. In that case, corner modes can be counted according to their parity σ_{CM} under the mirror antisymmetry CM. (Recall that we use the convention that $CM^2 = 1$.) The mirror antisymmetry protects zero modes at the same value of σ_{CM} , but allows pairs of zero modes at opposite mirror parity σ_{CM} to gap out. We conclude that the difference N = $N_+ - N_-$ is the corresponding topological invariant, giving the \mathbb{Z} classification listed in Table VIII. There is no difference between an "extrinsic" and an "intrinsic" classification because the Altland-Zirnbauer class A is trivial for d = 1, so that no protected zero modes can be added by changing the lattice termination. This phase is trivial if the mirror antisymmetry is broken locally at the corner.

Class AIII^{\mathcal{M}_-}, (s,t) = (1,1), d = 2. The bulk crystalline phase in this class is trivial. However, since the Altland-Zirnbauer class AIII is nontrivial in one dimension, one should consider the possibility that corner states can arise by suitable decoration at the crystal edges, see Fig. 8. Hereto, consider the addition of two one-dimensional chains with zero-energy end states, labeled $|L\rangle$ and $|R\rangle$. The chains are placed symmetrically, so that $|L\rangle = \mathcal{M}|R\rangle$. Since \mathcal{M} anticommutes with C, the end states $|L\rangle$ and $|R\rangle$ have opposite parity under C. Upon coupling the chains to each other, a term $|L\rangle\langle R| + |R\rangle\langle L|$ that gaps the two zero modes out is allowed under C antisymmetry and mirror reflection symmetry. Hence we conclude that no stable corner states can be created by changing the lattice termination. (Alternatively, one may note that a mirror reflection operation that anticommutes with C can be viewed as a valid term in the Hamiltonian, which gaps out zero-energy states on the left and right of the corner.)

We point out that whereas in this symmetry class a mirrorsymmetric corner does not allow for protected zero-energy states, a generic corner still does. The reason is that in a generic corner one may separately choose lattice terminations at both edges that meet at that corner, whereas in a mirror-symmetric corner the lattice terminations at the edges meeting in that corner are symmetry-related.

Class $A^{\mathcal{M}}$, (s,t) = (0,0), d = 3. We use y to denote the coordinate running along the hinge. Hinge modes can be characterized by their mirror parity $\sigma_{\mathcal{M}}$ and by their

propagation direction in the *y* direction. Whereas counterpropagating modes with the same mirror parity can mutually gap out, counterpropagating hinge modes constructed with opposite $\sigma_{\mathcal{M}}$ are protected by mirror symmetry. Using $N_{\sigma_{\mathcal{M}}\pm}$ to denote the number of hinge modes of mirror parity $\sigma_{\mathcal{M}}$ propagating in the $\pm y$ direction, the differences $N_{++} - N_{+-}$ and $N_{-+} - N_{--}$ are two well-defined integer extrinsic topological invariants, consistent with the \mathbb{Z}^2 extrinsic classification of gapless hinge states.

By adding, e.g., integer quantum Hall insulators on the mirror-related faces adjacent to the hinge, two co-propagating hinge modes with opposite mirror parity can be created, leaving $N_{++} - N_{+-} - N_{-+} + N_{--}$ as the only remaining intrinsic integer topological invariant. If mirror symmetry is broken locally at the hinge, all counterpropagating modes can in principle be gapped out, giving rise to \mathbb{Z} and \mathbb{Z}_2 extrinsic and intrinsic topological invariants, respectively.

Class AIII^{M_+}, (s,t) = (1,0), d = 3. This class does not allow for topologically protected hinge modes.

Class A^{CM} , (s,t) = (0,1), d = 3. The mirror antisymmetry rules out the existence of protected hinge modes for this class—recall that for a mirror-symmetric hinge the mirror antisymmetry CM is effectively a *local* operation. Whereas a single dispersing hinge mode can not be an eigenmode of the antisymmetry CM, two modes $|L\rangle$ and $|R\rangle = CM|R\rangle$ can be gapped out by the mirror-antisymmetric perturbation $i(|L\rangle\langle R| - |R\rangle\langle L|)$. Note that for class A^{CM} a generic hinge may still carry a protected hinge mode. (Compare with the discussion of class AIII^M for d = 2.)

Class AIII^{M_-}, (s,t) = (1,1), d = 3. The hinge modes can be chosen to have a well-defined mirror parity σ_M . Since Manticommutes with C, they occur as doublets with opposite σ_M and opposite propagation direction. For each doublet the "mixed parity" σ , the product of propagation direction and mirror parity σ_M , is well-defined. The corresponding integer invariant N counts the difference of the number of such doublets with positive and negative σ . Since Altland-Zirnbauer class AIII is trivial in two dimensions, there is no difference between an extrinsic and intrinsic classifications for this class. Breaking the mirror symmetry locally at the hinge removes the protection of the hinge modes.

B. From bulk crystalline phase to second-order phase

The above classification of Tables VIII–X is based on a classification of zero-energy states localized at corners and gapless modes at hinges only. To make a connection with the bulk topology we use the bulk-boundary correspondence for mirror-symmetric topological crystalline insulators, which uniquely connects the bulk crystalline phase with the existence of gapless boundary modes at boundaries that are invariant under the mirror reflection operation.

In a two-dimensional crystal, the edge is one dimensional and we can introduce a coordinate x running along the edge. If the boundary is tilted slightly away from the invariant direction, such that a corner connecting to mirror-related edges emerges at x = 0, as shown schematically in Fig. 9, generically a mass term is generated, which is *odd* under the mirror reflection operation \mathcal{M} . Such a mass term gaps out the edge states, but the fact that it is odd under mirror reflection implies the

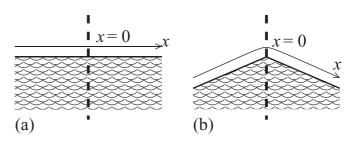


FIG. 9. A mirror-symmetric edge, with coordinate x running along the edge (a) can be deformed into a corner joining two mirrorrelated edges (b). The situation shown in (a) has mirror symmetry acting everywhere along the edge; in (b) mirror symmetry exists only for a mirror reflection axis going through the corner at x = 0.

existence of a domain wall and an associated zero-energy state at the corner at x = 0. There is a one-to-one relationship between the number of topologically protected edge modes and the number of zero modes obtained in this way—with the caveats that such zero modes may be annihilated by local mirror-symmetry breaking perturbations at the corner and that additional zero modes may be generated by a modification of the lattice termination. In a three-dimensional crystal, in principle, the same arguments apply, with the only modification that in this case the invariant boundary is a surface.

Reference [9] has implemented this construction for all Shiozaki-Sato classes that have unitary mirror symmetries, and for which the mass term is unique. A unique mass term guarantees that a single corner or hinge mode cannot be gapped out by a perturbation that breaks the mirror symmetry locally at the corner. To complete the discussion of the complex Altland-Zirnbauer classes with a unitary mirror symmetry, we here discus how the presence of gapless states at a mirror-symmetric edge or surface gives rise to zero-energy corner states at mirrorsymmetric corners or gapless hinge modes at mirror-symmetric hinges. Comparing to the analysis of the previous section, we thus verify that we precisely recover the zero-energy corner state found by inspection of the corner alone. Appendix C carries out the same program for the remaining Shiozaki-Sato classes.

Class AIII^{M_+}, (s,t) = (1,0), d = 2. For concreteness, we use $U_C = \sigma_3$ and $U_M = \sigma_3 \tau_3$ to represent the commuting operations C and M. The bulk phase has a \mathbb{Z} classification [19–21] with an integer topological invariant N, which counts the difference of counterpropagating pairs of edge modes with positive and negative mixed parity σ_{MC} at zero energy. (Although the product MC is an antisymmetry of the Hamiltonian, not a symmetry, edge modes can be chosen to be eigenmodes of MC at zero energy. Pairs of counterpropagating edge modes can not mutually gap out if they have the same eigenvalue σ_{MC} .) After a suitable basis transformation and rescaling, the Hamiltonian of a "minimal" edge, in which all gapless modes have the same mixed parity σ_{MC} , may be written as

$$H_{\text{edge}} = -iv\sigma_1 \partial_x \mathbb{1}_N,\tag{20}$$

where x is the coordinate along the edge, see Fig. 9(a), $\mathbb{1}_N$ the $N \times N$ unit matrix, and v a constant with the dimension of velocity. A corner between two mirror-related edges meeting at x = 0, as shown in Fig. 9(b), is represented by a mass term

 $m(x)\sigma_2$ with m(x) = -m(-x) a $N \times N$ Hermitian matrix. The eigenvalues of m(x) have "domain walls" at x = 0, allowing for N zero modes localized around x = 0. The bulk theory does not specify the sign of the limiting values of the eigenvalues of the mass term m(x) at a large distance from the corner. The two choices for this sign give corner states with different parity eigenvalues σ_C and σ_M , but the same value of $\sigma_{MC} = \sigma_C \sigma_M$: A domain wall with m(x) > 0 for $x \gg 0$ gives a solution with $\sigma_C = \sigma_{MC}\sigma_M = +$, whereas a domain wall with m(x) < 0 for $x \gg 0$ gives a solution with $\sigma_C = \sigma_{MC}\sigma_M = -$. One verifies that if mirror symmetry is present locally around x = 0, neither perturbations coupling such zero-energy states with the same value of $\sigma_{MC} = \sigma_C \sigma_M$ nor perturbations coupling zero-energy states with different values of σ_M are allowed.

The analysis of corner states of the previous section counted their numbers $N_{\sigma_{\mathcal{C}},\sigma_{\mathcal{M}}}$ with parities $\sigma_{\mathcal{C}}$ and $\sigma_{\mathcal{M}}$ (at zero energy) and found that the differences $N_{++} - N_{-+}$ and $N_{+-} - N_{--}$ are the extrinsic topological invariants, whereas $N = N_{++} + N_{--} - N_{+-} - N_{-+}$ is the intrinsic topological invariant. The above analysis provides a confirmation of the differences $N_{++} - N_{-+}$ and $N_{+-} - N_{--}$ as extrinsic, termination-dependent invariants, and identifies the intrinsic invariant N describing the corner states with the bulk topological invariant N.

Class A^{CM} , (s,t) = (0,1), d = 2. This phase has a \mathbb{Z}^2 bulk classification [19,22], with a purely crystalline classifying group $K' = \mathbb{Z}$. The first-order (strong) topological phase has chiral edge modes. For a second-order topological phase we restrict ourselves to purely crystalline topological phases with equal numbers of counterpropagating modes. The corresponding integer index N counts the difference of the numbers of pairs of counterpropagating edge modes with positive and negative parity σ_{CM} at zero energy. (One verifies that a pair of counterpropagating modes can not mutually gap out if both modes have the same parity under \mathcal{CM} , i.e., the same eigenvalue of $U_{\mathcal{CM}}$.) For a minimal edge, in which all edge modes have the same parity σ_{CM} , we may represent the mirror antisymmetry with the unit matrix, $U_{CM} = 1$. After a suitable rescaling and basis transformation, the edge Hamiltonian may then be written as

$$H_{\text{edge}} = -iv\sigma_3\partial_x \mathbb{1}_N,\tag{21}$$

where x is the coordinate along the crystal edge, $\mathbb{1}_N$ is the $N \times N$ unit matrix, and σ_3 a Pauli matrix acting on pairs of counterpropagating modes. Although mirror antisymmetry does not allow a uniform mass term, a mass term $m_1(x)\sigma_1 + m_2(x)\sigma_2$ in which $m_1(x)$ and $m_2(x)$ are Hermitian $N \times N$ matrix-valued antisymmetric functions of x is allowed if the edge is deformed into two mirror-related edges meeting in a corner at x = 0. Such a mass term allows for N zero-energy states localized near x = 0. No further topology or symmetry related numbers can be associated with the zero-energy states, consistent with the integer classification obtained by inspection of corner states given in the previous section.

Class $A^{\mathcal{M}}$, (s,t) = (0,0), d = 3. We use $U_{\mathcal{M}} = \sigma_2$ to represent mirror reflection. This class admits surface states with dispersion $-iv(\sigma_1\partial_x \pm \sigma_2\partial_y)$, where the sign \pm defines the "mirror chirality" and x and y are coordinates along the surface, such that the mirror reflection sends $x \to -x$.

The bulk crystalline phase has a \mathbb{Z} topological classification [19–22], with an integer topological invariant *N* equal to the difference of surface states with positive and negative mirror chirality [45]. For a minimal surface, all surface states have the same mirror chirality. With a suitable choice of basis and after rescaling the corresponding surface Hamiltonian reads

$$H_{\text{surface}} = -iv(\sigma_1\partial_x + \sigma_2\partial_y)\mathbb{1}_N,\tag{22}$$

with $\mathbb{1}_N$ the $N \times N$ identity matrix and x and y coordinates at the invariant surface. The unique mass term $m(x,y)\sigma_3$ with m(x,y) = -m(-x,y) an $N \times N$ Hermitian matrix gaps out the surface states. The fact that the mass term is odd under mirror reflection guarantees the existence of gapless hinge modes at mirror-symmetric hinges.

Considering the surface Hamiltonian (22) with a mass term $m(x)\sigma_3$ with m(x) = -m(-x), the propagation direction of the hinge states and their mirror parity $\sigma_{\mathcal{M}}$ are determined by the signs of the eigenvalues of m(x) for $x \gg 0$, such that a positive eigenvalue corresponds to a hinge state with positive $\sigma_{\mathcal{M}}$, moving in the positive y direction, whereas a negative eigenvalue corresponds to a hinge state with negative σ_M , moving in the negative y direction. (The mirror parity $\sigma_{\mathcal{M}}$ and the propagation direction are opposite if we would have started from a surface Hamiltonian describing surface states with negative mirror chirality.) Counterpropagating hinge modes constructed this way have opposite $\sigma_{\mathcal{M}}$ and are, hence, protected by mirror symmetry. Since the sign of m depends on the details of the surface termination, changing the surface termination allows to simultaneously switch the propagation direction \pm and the mirror parity $\sigma_{\mathcal{M}}$ of the hinge states, consistent with the intrinsic topological invariant $N_{++} - N_{+-} - N_{-+} + N_{--}$.

Class AIII^{\mathcal{M}_-}, (s,t) = (1,1), d = 3. We choose $U_{\mathcal{C}} = \sigma_3$ and $U_{\mathcal{M}} = \sigma_2$ to represent \mathcal{C} and \mathcal{M} , respectively. This class supports gapless surface states with dispersion $\propto -iv(\sigma_1\partial_x \pm$ $\sigma_2 \partial_y$), which defines the chirality \pm . The crystalline bulk has a \mathbb{Z}^2 classification [19–22], with purely crystalline classifying group $K' = \mathbb{Z}$, see Table V. The strong integer index counts the number of such surface Dirac cones, weighted by chirality. For a second-order topological phase, we are interested in the purely crystalline topological phases, in which the surface carries multiple pairs of Dirac cones of opposite chirality. Their dispersion is $-iv(\sigma_1\tau_3\partial_x\pm\sigma_2\tau_0\partial_y)$, where the sign \pm defines the mirror chirality and the τ_i , j = 0, 1, 2, 3, are Pauli matrices acting on a different spinor degree of freedom than the matrices σ_i , j = 0, 1, 2, 3. The corresponding (second, purely crystalline) integer topological invariant N counts the number of such pairs of Dirac cones, weighted by mirror chirality. A minimal surface with $N \ge 0$ has surface Hamiltonian

$$H_{\text{surface}} = -iv(\sigma_1\tau_3\partial_x + \sigma_2\tau_0\partial_y)\mathbb{1}_N, \qquad (23)$$

where $\mathbb{1}_N$ is the $N \times N$ unit matrix. The mass terms allowed by chiral symmetry and mirror reflection symmetry are $m_1(x,y)\sigma_1\tau_1 + m_2(x,y)\sigma_1\tau_2$ with $m_{1,2}(x,y) =$ $-m_{1,2}(-x,y) N \times N$ Hermitian matrices. This ensures the presence of gapless hinge modes at mirror-symmetric hinges. One verifies that the surface Hamiltonian (23) gives N doublets for which the mixed parity, the product of mirror parity σ_M and the propagation direction, is positive. Similarly, surface Dirac cones with negative mirror chirality give hinge doublets of negative mixed parity, thus allowing one to identify the

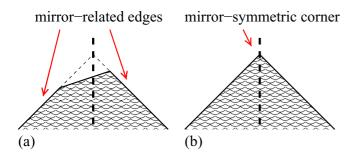


FIG. 10. (a) A two-dimensional crystal with a pair of mirrorrelated edges, but without a mirror-symmetric corner. (b) The crystal may be smoothly deformed into a crystal with a mirror-symmetric corner. The parity of the number of zero-energy states between the two mirror-related edges in (a) is the same as the parity of the number of zero-energy states at the mirror-symmetric corner in (b).

topological invariants derived from counting gapless hinge states and the (purely crystalline) topological invariant N describing the bulk crystalline topology.

C. Mirror-symmetric crystals without mirror-symmetric corners

In principle, a mirror-symmetric crystal need not have mirror-symmetric corners. However, as long as the crystal has at least a pair of mirror-related edges (for a twodimensional crystal) or a pair of mirror-related faces (for a three-dimensional crystal), the bulk topology determines the parity of the number of corner or hinge states between the two mirror-related edges or surfaces. An example of such a situation is shown in Fig. 10. Since such a crystal without mirror-symmetric corners or hinges (but with two mirrorrelated edges or surfaces) may be smoothly deformed into a crystal with a mirror-symmetric corner without closing the bulk gap, and since corner states and hinge modes can only be generated or annihilated pairwise in such a deformation, one immediately finds that the parity of corner states or hinge modes is the same as the parity of corner states or hinge modes at a mirror-symmetric corner. The corresponding entry in Tables VIII–X is the classifying group $\bar{\mathcal{K}}_i$.

V. CLASSIFICATION OF SECOND-ORDER TOPOLOGICAL INSULATORS AND SUPERCONDUCTORS WITH TWOFOLD ROTATION AND INVERSION SYMMETRY

A. Twofold rotation symmetry for d = 3

The construction of Sec. IV B, in which the existence of a protected corner state or hinge mode is derived from a nontrivial bulk crystalline topology, can be directly extended to the case of a three-dimensional insulator or superconductor with a twofold rotation symmetry, provided a (generic) hinge allows for the existence of a protected hinge mode, see Table I. In that case, the argument starts from the existence of a gapless mode on a surface that is invariant under the twofold rotation operation. We first consider the case that the number of gapless modes is "minimal," i.e., we consider a generator of the topological crystalline phase. Following the construction of Sec. IV B, one then argues that a unique mass term is

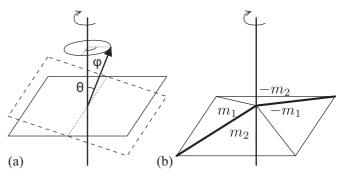


FIG. 11. (a) A surface perpendicular to the twofold rotation axis hosts a gapless mode in a nontrivial topological crystalline phase. The surface Hamiltonian acquires a mass term $m(\theta, \phi)$ upon tilting the surface away from the normal direction, which depends on the tilt angle θ and the azimuthal angle ϕ . The mass term is odd under the twofold rotation operation, $m(\theta, \phi) = -m(\theta, \phi + \pi)$. (b) A generic rotation symmetric surface. Surfaces related by twofold rotation have opposite mass terms. As a result, a protected gapless hinge mode (thick black line) forms at the intersection of surfaces with masses of different sign. The situation shown in the figure corresponds to $sign(m_1) = -sign(m_2)$.

generated upon tilting this surface away from the invariant direction. The mass term *m* depends on the tilt angle θ and the azimuthal angle ϕ of the tilted surface, see Fig. 11(a), and is odd under the twofold rotation operation, $m(\theta, \phi) = -m(\theta, \phi + \pi)$, since the twofold rotation symmetry forbids a mass term for the rotation-invariant surface. As a consequence, a protected gapless hinge mode forms at the intersection of surfaces with masses of different sign, see Fig. 11(b). Since the number of sign changes of the mass term for $0 \le \phi < 2\pi$ must be an odd multiple of two, the number of such hinge modes intersecting a generic cross section of the crystal is an odd multiple of two.

The above argument guarantees the existence of hinge modes globally, as long as the lattice termination is consistent with the twofold rotation symmetry, but it does not address the existence of a hinge mode at a given hinge. Indeed, generically, single hinges are not mapped to themselves under the twofold rotation operation; in this sense, *all* hinges are "generic" in a crystal with twofold rotation symmetry. This is a difference with the mirror-reflection symmetric case, for which a nontrivial mirror-symmetric topological crystalline phase can guarantee the existence of hinge modes at mirror-symmetric hinges.

All hinges being generic, hinges modes at a given hinge can also be induced by a suitable manipulation of the lattice termination. However, a change of lattice termination that is compatible with the twofold rotation symmetry always changes the total number of hinge modes passing a generic cross section of the crystal by a multiple of *four*. Since, as seen above, nontrivial bulk crystalline topology can also induce a number of hinge modes that is an odd multiple of two, we conclude that second-order topological phases protected by a twofold rotation symmetry have a \mathbb{Z}_2 invariant, which is nontrivial if the number of hinge modes is an odd multiple of two. Generators of the topological crystalline classes have a nontrivial \mathbb{Z}_2 index; if the bulk topological crystalline phase

TABLE XI. Classification of topological crystalline phases with an order-two rotation symmetry or an inversion symmetry for the complex Altland-Zirnbauer classes. The symbols \mathcal{R} and \mathcal{I} refer to twofold rotation ($d_{\parallel} = 2$) and inversion ($d_{\parallel} = d = 3$), respectively.

class	S	t	d = 2 \mathcal{R}	d = 3 \mathcal{R}	d = 3 \mathcal{I}
$\overline{\mathbf{A}^{\mathcal{S}}}_{\mathbf{AIII}^{\mathcal{S}_{+}}}$	0 1	0 0	0 0	0 0	\mathbb{Z}_2 0
	0 1	1 1	$egin{array}{c} 0 \ \mathbb{Z}_2 \end{array}$	$\mathbb{Z}_2 \\ 0$	0 0

has an integer classification, only the odd topological numbers map to a nontrivial second-order phase.

It is interesting to point out that for a nontrivial bulk crystalline phase in a symmetry class that does not allow for protected hinge modes, i.e., for which the corresponding Altland-Zirnbauer class in d = 2 dimensions is trivial, the mass term obtained by tilting the surface away from the invariant direction is not unique. With two or more masses $m_1(\theta,\phi)$ and $m_2(\theta,\phi)$, the antisymmetry relation $m_{1,2}(\theta,\phi) = -m_{1,2}(\theta,\phi + \pi)$ no longer forces the mass to be zero for certain values of the azimuthal angle ϕ , so that no stable gapless modes exist at hinges. This is a key difference with the case of mirror reflection-symmetric crystalline insulators, where protected modes are guaranteed at mirror-symmetric corners or hinges even in the presence of multiple mass terms.

The resulting classification is shown in the Tables XI–XIII. The nontrivial entries in these tables are those Shiozaki-Sato symmetry classes, for which both the purely crystalline classification groups K' of Tables V–VII and the corresponding entry Table I are both nonzero. Below we give detailed considerations making this construction explicit for the non-trivial complex Altland-Zirnbauer classes with unitary twofold rotation symmetry or antisymmetry. The complex Altland-Zirnbauer classes are discussed in Appendix D. *Class* AIII^{R_+}, (s,t) = (1,0). The presence of the chiral

Class AIII^{*K*+}, (s,t) = (1,0). The presence of the chiral antisymmetry with $U_c = \sigma_3$ allows one to assign a chirality \pm to surface modes with Dirac-like dispersion $\propto -i\sigma_1\partial_x \pm i\sigma_2\partial_y$, where *x* and *y* are the Cartesian coordinates parameterizing the surface and the twofold rotation operation sends $x \rightarrow -x$

TABLE XII. Same as table XI, but for antiunitary symmetries and antisymmetries.

		d = 2	d = 3	d = 3
class	S	u = 2 \mathcal{R}	u = 5 \mathcal{R}	u = J \mathcal{I}
$\overline{A^{\mathcal{T}^+\mathcal{S}}}$	0	0	\mathbb{Z}_2	0
$\text{AIII}^{\mathcal{T}^+\mathcal{S}_+}$	1	0	0	0
$\mathrm{A}^{\mathcal{P}^+\mathcal{S}}$	2	0	0	0
$\mathrm{AIII}^{\mathcal{T}^-\mathcal{S}}$	3	0	0	0
$A^{\mathcal{T}^-\mathcal{S}}$	4	0	0	0
$\mathrm{AIII}^{\mathcal{T}^-\mathcal{S}_+}$	5	0	0	0
$A^{\mathcal{P}^-\mathcal{S}}$	6	0	0	\mathbb{Z}_2
$\mathrm{AIII}^{\mathcal{T}^+\mathcal{S}}$	7	\mathbb{Z}_2	0	0

TABLE XIII. Classification of topological crystalline phases with an order-two crystalline symmetry or antisymmetry for the real Altland-Zirnbauer classes. The symbols \mathcal{R} and \mathcal{I} refer to twofold rotation ($d_{\parallel} = 2$), and inversion ($d_{\parallel} = d = 3$), respectively.

			d = 2	d = 3	d = 3
class	S	t	${\mathcal R}$	${\mathcal R}$	\mathcal{I}
$\overline{\mathrm{AI}^{\mathcal{S}_+}}$	0	0	0	0	0
$BDI^{S_{++}}$	1	0	0	0	0
$\mathrm{D}^{\mathcal{S}_+}$	2	0	0	0	0
$\text{DIII}^{\mathcal{S}_{++}}$	3	0	0	0	0
AII^{S_+}	4	0	0	0	\mathbb{Z}_2
$CII^{S_{++}}$	5	0	0	0	0
$\mathbf{C}^{\mathcal{S}_+}$	6	0	0	0	\mathbb{Z}_2
$ \frac{C^{\mathcal{S}_{+}}}{CI^{\mathcal{S}_{++}}} = \frac{CI^{\mathcal{S}_{++}}}{AI^{\mathcal{C}\mathcal{S}_{-}}} = BDI^{\mathcal{S}_{+-}} $	7	0	0	0	0
$\overline{\mathrm{AI}^{\mathcal{CS}_{-}}}$	0	1	0	0	0
$\mathrm{BDI}^{\mathcal{S}_{+-}}$	1	1	\mathbb{Z}_2	0	0
$D^{c\sigma_+}$	2	1	\mathbb{Z}_2	\mathbb{Z}_2	0
$DIIIS_{+}$	3	1	\mathbb{Z}_2	\mathbb{Z}_2	0
$\operatorname{AII}^{\mathcal{CS}_{-}}$	4	1	0	\mathbb{Z}_2	0
$\operatorname{CII}^{\mathcal{S}_{+-}}$	5	1	\mathbb{Z}_2	0	0
$C^{\mathcal{CS}_+}$	6	1	0	\mathbb{Z}_2	0
$\begin{array}{c} \text{DIII}^{\mathcal{CS}_{-}} \\ \text{AII}^{\mathcal{CS}_{-}} \\ \text{CII}^{\mathcal{S}_{+-}} \\ \text{C}^{\mathcal{CS}_{+}} \\ \text{CI}^{\mathcal{S}_{-+}} \end{array}$	7	1	0	0	0
$AI^{S_{-}}$	0	2	0	0	0
$BDI^{S_{}}$ $D^{S_{}}$	1	2 2 2 2	0	0	0
$D^{\mathcal{S}_{-}}$	2	2	\mathbb{Z}_2	0	\mathbb{Z}_2
DIII ^S	3	2	\mathbb{Z}_2	\mathbb{Z}_2	\mathbb{Z}_2
$AII^{S_{-}}$	4		0	\mathbb{Z}_2	\mathbb{Z}_2
$CII^{S_{}}$	5	2 2 2	0	0	0
$C^{S_{-}}$	6	2	0	0	\mathbb{Z}_2
$\begin{array}{c} \text{AII}^{\mathcal{S}_{-}} \\ \text{CII}^{\mathcal{S}_{}} \\ \text{C}^{\mathcal{S}_{-}} \\ \text{CI}^{\mathcal{S}_{}} \end{array}$	7	2	0	0	0
$AI^{\mathcal{CS}_+}$	0	3	0	0	0
$\text{BDI}^{\mathcal{S}_{-+}}$	1	3	0	0	0
$D^{\mathcal{CS}}$	2	3	0	0	0
$\text{DIII}^{\mathcal{S}_{+-}}$	3	3	\mathbb{Z}_2	0	\mathbb{Z}_2
$\operatorname{AII}^{\mathcal{CS}_+}$	4	3	0	\mathbb{Z}_2	\mathbb{Z}_2
$\begin{array}{c} \operatorname{CII}^{\mathcal{S}_{-+}} \\ \operatorname{C}^{\mathcal{CS}_{-}} \\ \operatorname{CI}^{\mathcal{S}_{+-}} \end{array}$	5	3	\mathbb{Z}_2	0	0
$C^{CS_{-}}$	6	3	0	\mathbb{Z}_2	0
$CI^{S_{+-}}$	7	3	0	0	0

and $y \rightarrow -y$. The crystalline bulk has a \mathbb{Z}^2 classification [19], with purely crystalline classifying group $K' = \mathbb{Z}$, see Table V. For a second-order topological phase, we restrict ourselves to the purely crystalline topological phases, which have equal numbers of Dirac cones of both chiralities. Such Dirac cones can not mutually gap out for a rotation-invariant surface if they have the same parity under \mathcal{RC} . At a minimal surface, in which all surface modes have the same parity under \mathcal{RC} , the twofold rotation symmetry may be represented by $U_{\mathcal{R}} = U_{\mathcal{C}} = \sigma_3$.

With a suitable choice of basis and after rescaling, the surface Hamiltonian of a minimal surface may be written as

$$H_{\text{surface}} = -iv(\sigma_1\tau_3\partial_x + \sigma_2\partial_y)\mathbb{1}_N, \qquad (24)$$

where $\mathbb{1}_N$ is the $N \times N$ unit matrix. The mass terms allowed by chiral symmetry and rotation symmetry are $m_1(x,y)\sigma_1\tau_1 + m_2(x,y)\sigma_1\tau_2$ with $m_{1,2}(x,y) = -m_{1,2}(-x,-y) N \times N$ Hermitian matrices. Although surfaces related by the twofold rotation operation have opposite masses, the existence of two mass terms allows the crystal faces to avoid domain walls and the associated protected hinge modes.

Class A^{CR} , (s,t) = (0,1). The bulk has a \mathbb{Z} topological classification, with an integer topological invariant N equal to the difference of surface states with positive and negative parity σ_{CR} at zero energy. For a minimal surface, all surface states have the same value of σ_{CR} and one may effectively represent CR using $U_{CR} = 1$. With a suitable choice of basis and after rescaling the corresponding surface Hamiltonian reads

$$H_{\text{surface}} = -iv(\sigma_1\partial_x + \sigma_2\partial_y)\mathbb{1}_N, \qquad (25)$$

with $\mathbb{1}_N$ the $N \times N$ identity matrix and x and y are coordinates at the invariant surface. The unique mass term $m(x,y)\sigma_3$ with m(x,y) = -m(-x,-y) an $N \times N$ Hermitian matrix gaps out the surface states. If N is odd the existence of hinge modes at the intersection of surfaces with opposing signs of det m(x,y)is guaranteed by the rotation antisymmetry. If N is even one can still construct a mass term which is nonzero everywhere (except at the origin), corresponding to a state without hinge modes.

B. Twofold rotation symmetry for d = 2and inversion symmetry

The above construction can not be applied to twodimensional crystals with twofold rotation symmetry and to three-dimensional crystals with inversion symmetry, because these do not have symmetry-invariant boundaries. Instead, we argue for the existence of a second-order topological phase in this case using the reflection-matrix based dimensional reduction scheme outlined in Sec. III. Starting from a secondorder topological phase in d + 1 dimensions in Shiozaki-Sato symmetry class (s + 1,t) (class s + 1 for complex Hamiltonians with antiunitary symmetries) and $d_{\parallel} < d + 1$ inverted coordinates, the dimensional reduction scheme allows one to construct a second-order topological insulator or superconductor in Shiozaki-Sato symmetry class (s,t) (class s for complex Hamiltonians with antiunitary symmetries) in d dimensions, with the same number d_{\parallel} of inverted dimensions. The real-space version of the reflection-matrix based dimensional reduction scheme directly maps hinge states in a three-dimensional second-order topological insulator or superconductor with twofold rotation symmetry to corner states in a two-dimensional topological insulator or superconductor with twofold rotation symmetry, see Fig. 12. Similarly, it maps generalized hinge states of a four-dimensional second-order topological insulator or superconductor with an order-two inversion with $d_{\parallel} = 3$ to hinge states of a three-dimensional second-order topological insulator or superconductor with inversion symmetry. The resulting \mathbb{Z}_2 classification is given in Tables XI-XIII.

VI. EXAMPLES

In this section, we give various tight-binding model realizations of the second-order topological insulators. The models we consider all follow the same pattern. We first describe their general structure and then turn to a description of specific Shiozaki-Sato symmetry classes. The model Hamiltonian we

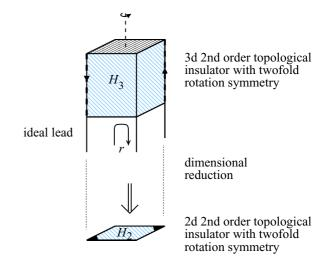


FIG. 12. Dimensional reduction scheme from a threedimensional second-order topological insulator with twofold rotation symmetry to a two-dimensional second-order topological insulator with inversion symmetry. Upon dimensional reduction, the Altland-Zirnbauer class changes from s to s - 1 (modulo 2 for the complex classes, modulo 8 for the real classes), see the discussion in the main text.

consider is of the general form $H(\mathbf{k}) = H_0(\mathbf{k}) + H_1$, with

$$H_0(\mathbf{k}) = \sum_{j=0}^d d_j(\mathbf{k}) \Gamma_j, \ H_1 = \sum_{j=1}^d b_j B_j,$$
(26)

where the Γ_j and the B_j , j = 1, ..., d, are matrices that depend on the specific Shiozaki-Sato class and that satisfy $\Gamma_j^2 = B_j^2 =$ 1, the b_j are real numbers typically chosen to be numerically small, and

$$d_0(\mathbf{k}) = m + \sum_{j'=1}^d (1 - \cos k_{j'}),$$

$$d_j(\mathbf{k}) = \sin k_j, \ j = 1, \dots, d.$$
 (27)

The matrices Γ_0 and Γ_j , j = 1, ..., d, anticommute mutually, which ensures that for small numbers b_j , the Hamiltonian (26) is in a nontrivial topological crystalline phase for -2 < m < 0. We further choose the matrix B_1 such that it commutes with Γ_1 and Γ_0 and anticommutes with Γ_j with $j \ge 1$. For the remaining matrices B_j with j > 1, we set

$$B_j = \Gamma_j \Gamma_1 B_1, \quad j = 2, \dots, d, \tag{28}$$

which ensures that B_i commutes with Γ_i and Γ_0 and anticommutes with Γ_j for $j \neq i$. Mirror symmetry with $k_1 \rightarrow -k_1$ requires $b_2 = b_3 = 0$; twofold rotation symmetry with rotation around the x_3 axis requires $b_3 = 0$. The role of the perturbation H_1 is to reduce the symmetry of the Hamiltonian, while preserving the crystalline symmetry of interest. Further, as we will show below, each B_j term gaps the surface that is perpendicular to the x_j direction. When appropriate, we will simplify our notation by writing the matrices Γ_j and B_j and the numbers b_j as vectors, $\mathbf{\Gamma} = (\Gamma_1, \dots, \Gamma_d)$, $\mathbf{B} = (B_1, \dots, B_d)$, and $\mathbf{b} = (b_1, \dots, b_d)$.

For all of the examples that we discuss below we verified the existence of Majorana corner modes or gapless hinge modes

by numerical diagonalization of a finite cluster. (All numerical calculations in this section were performed using the KWANT software package [44].) Alternatively, for a Hamiltonian of the form (26), with the constraints as described above, the existence of zero-energy corner modes or gapless hinge modes can also be concluded from an explicit solution of the low-energy theory, modeling the crystal boundaries as interfaces between regions with negative and positive m, with negative m corresponding to the interior of the crystal. The low-energy limit of H_0 near a sample boundary has the form

$$H_0 = m(x_\perp)\Gamma_0 - i\hbar\mathbf{\Gamma}\cdot\partial_{\mathbf{r}},\tag{29}$$

where $x_{\perp} = \mathbf{n} \cdot \mathbf{r}$ is the coordinate transverse to a boundary with outward-pointing normal \mathbf{n} . We require $m(x_{\perp}) > 0$ for $x_{\perp} > 0$ and $m(x_{\perp}) < 0$ for $x_{\perp} < 0$, so that the sample interior corresponds to negative x_{\perp} . The Hamiltonian (29) admits a zero-energy boundary mode with spinor wave function $\psi(x_{\perp})$ satisfying

$$\partial_{x_{\perp}}\psi(x_{\perp}) = -\frac{i}{\hbar}m(x_{\perp})(\mathbf{n}\cdot\mathbf{\Gamma})\Gamma_{0}\psi(x_{\perp}).$$
(30)

For 2*b*-dimensional spinors, this equation has *b* bounded solutions with an x_{\perp} -independent spinor structure. The projection operator to the *b*-dimensional space of allowed spinors is

$$P(\mathbf{n}) = \frac{1}{2} [i(\mathbf{n} \cdot \boldsymbol{\Gamma}) \Gamma_0 + 1].$$
(31)

The effective *b*-band surface Hamiltonian is obtained using the projection operator $P(\mathbf{n})$. To illustrate this procedure, we consider a family of surfaces with surface normal $\mathbf{n} = (\cos \phi, \sin \phi)$ for d = 2 or $\mathbf{n} = (\cos \phi, \sin \phi, 0)$ for d = 3. In this case, we write the projection operator as

$$P(\phi) = \frac{1}{2} (i \Gamma_1 \Gamma_0 \cos \phi + i \Gamma_2 \Gamma_0 \sin \phi + 1)$$

= $e^{\phi \Gamma_2 \Gamma_1 / 2} P(0) e^{-\phi \Gamma_2 \Gamma_1 / 2}.$ (32)

The projected Hamiltonian then reads,

$$P(\mathbf{n})HP(\mathbf{n}) = e^{\phi\Gamma_{2}\Gamma_{1}/2}P(0)$$

$$\times \left[-i\hbar(\Gamma_{2}\partial_{x_{\parallel}} + \Gamma_{3}\partial_{x_{3}}) + m(\phi)B_{1}\right]$$

$$\times P(0)e^{-\phi\Gamma_{2}\Gamma_{1}/2}, \qquad (33)$$

where $m(\phi) = b_1 \cos \phi + b_2 \sin \phi$ and $\partial_{x_{\parallel}} = \cos \phi \partial_{x_2} - \sin \phi \partial_{x_1}$ is the derivative with respect to a coordinate along the surface. [For d = 2 the terms proportional to ∂_{x_3} should be omitted from Eq. (33) and from Eq. (34) below.] From Eq. (33), we derive the effective boundary Hamiltonian

$$H_{\text{boundary}} = -i\hbar \left(\Gamma_2' \partial_{x_{\parallel}} + \Gamma_3' \partial_{x_3}\right) + m(\phi)B_1', \qquad (34)$$

where $\Gamma'_2 = P(0)\Gamma_2 P(0)$, $\Gamma'_3 = P(0)\Gamma_3 P(0)$, and $B'_1 = P(0)B_1P(0)$ are effectively $b \times b$ matrices because of the projection operator P(0). (Note that Γ_2 , Γ_3 , and B_1 commute with P(0).) The boundary Hamiltonian (34) supports boundary modes with a gap $|m(\phi)|$. For d = 2 zero-energy corner states appear between crystal edges with opposite sign of $m(\phi)$; for d = 3 gapless hinge modes appear between crystal faces with opposite sign of $m(\phi)$.

A. Examples in two dimensions

1. Class D with $t = d_{\parallel}$

This example applies to symmetry class D^{CM_+} , (s,t) = (2,1) and to symmetry class $D^{\mathcal{R}_-}$, (s,t) = (2,2). We represent the symmetry operations using $U_{\mathcal{P}} = \sigma_1$, $U_{CM} = \sigma_1$, and $U_{\mathcal{R}} = \sigma_3$. The mirror operation sends $k_1 \rightarrow -k_1$. For the matrices Γ_j and B_j in the tight-binding Hamiltonian (26), we choose

$$\Gamma_0 = \sigma_3, \ \mathbf{\Gamma} = (\tau_3 \sigma_1, \sigma_2), \ \mathbf{B} = (\tau_2 \sigma_3, -\tau_1).$$
 (35)

For class D^{CM_+} , the mirror antisymmetry imposes that $b_2 = 0$; for class $D^{\mathcal{R}_-}$ nonzero b_1 and b_2 are allowed. We note that for $b_1 = 0$ this example also possesses a mirror symmetry for mirror reflection $k_2 \rightarrow -k_2$, which is represented by $\sigma_2 \tau_3$. The mirror-symmetric case hosts Majorana zero modes at corners that are bisected by the mirror axis. The rotation-symmetric case also hosts Majorana modes at corners, but these corners are determined by the orientation of the vector **b** (numerical data not shown).

2. Class D with $t = d_{\parallel} + 3 \mod 4$

This example applies to symmetry class $D^{\mathcal{M}_+}$, (s,t) = (2,0)and to symmetry class $D^{\mathcal{CR}_+}$, (s,t) = (2,1). We represent the symmetry operations using $U_{\mathcal{P}} = 1$, $U_{\mathcal{M}} = \sigma_1$, and $U_{\mathcal{CR}} = \tau_3 \sigma_1$. For the matrices Γ_j and B_j in the tight-binding Hamiltonian (26), we choose

$$\Gamma_0 = \tau_2, \ \mathbf{\Gamma} = (\tau_1 \sigma_3, \tau_3), \ \mathbf{B} = (\tau_2 \sigma_1, -\sigma_2).$$
 (36)

Again the mirror symmetry imposes that $b_2 = 0$; for class $D^{C\mathcal{R}_-}$ nonzero b_1 and b_2 are allowed. As in the previous example, the mirror-symmetric case hosts Majorana zero modes at corners that are bisected by the mirror axis [9]. The rotation-symmetric case also hosts Majorana zero modes at corners that are determined by the orientation of the vector **b** (numerical date not shown).

3. Class DIII with $t = d_{\parallel} - 1 \mod 4$

This example applies to symmetry classes DIII^{M_{++}} and DIII^{R_{-+}}, which both have a \mathbb{Z}_2 classification. We consider an eight-band model, for which we represent the symmetry operations using $U_T = \sigma_2$, $U_P = \tau_1$, $U_M = \rho_3$, and $U_R = \sigma_3$, where the ρ_j , σ_j , and τ_j are Pauli matrices acting on different spinor degrees of freedom. For the matrices Γ_j and B_j in the tight-binding Hamiltonian (26), we choose

$$\Gamma_0 = \tau_3, \ \mathbf{\Gamma} = (\rho_1 \tau_1 \sigma_1, \rho_3 \tau_1 \sigma_1),$$
$$\mathbf{B} = (\rho_3 \tau_3, -\rho_1 \tau_3). \tag{37}$$

Mirror symmetry imposes that $b_2 = 0$. The perturbation $b_1 B_1$ preserves both mirror and rotation symmetries, but breaks a mirror symmetry with $x_2 \rightarrow -x_2$, represented by ρ_1 . As shown in Fig. 13(a), the mirror-symmetric model with nonzero b_1 hosts Majorana Kramers pairs at its symmetry-invariant corners. The corner states persist if the mirror-symmetrybreaking perturbation $b_2 B_2$ is switched on, see Fig. 13(b). In this case, the ratio of b_1 and b_2 determines the corner at which the Majorana Kramers pairs reside, such that they move to the other corners if $b_1 = 0$, see Fig. 13(c).

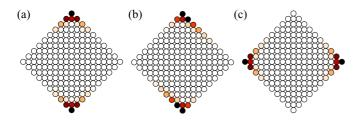


FIG. 13. Support of the zero-energy corner state obtained from exact diagonalization of the two-dimensional time-reversal invariant superconductor in class DIII with Hamiltonian (26) with m = -1 and Γ and **B** given by Eq. (37) with $\mathbf{b} = (0.3,0)$ (a), $\mathbf{b} = (0.3,0.1)$ (b), and $\mathbf{b} = (0,0.3)$ (c).

4. Class AII with $t = d_{\parallel} + 2 \mod 4$

This example applies to symmetry classes AII^{CM_+} and $AII^{\mathcal{R}_+}$. We represent the symmetry operations using $U_{\mathcal{T}} = \sigma_2$, $U_{CM} = \tau_2 \sigma_3$, and $U_{\mathcal{R}} = \tau_2 \sigma_1$. This symmetry class allows a perturbation H_1 of the form

$$H_1 = \sum_{j=1}^d b_j B_j + \sum_{j=1}^d c_j C_j,$$
(38)

where the matrices C_j anticommute with the matrices B_j and otherwise satisfy the same properties, see Eq. (28) and the discussion preceding that equation. For the matrices Γ_j , B_j , and C_j , we choose

$$\Gamma_0 = \tau_2 \sigma_1, \quad \mathbf{\Gamma} = (\sigma_3, \sigma_2),$$

$$\mathbf{B} = (\mu_2 \tau_3 \sigma_3, \mu_2 \tau_3 \sigma_2), \quad \mathbf{C} = (\mu_2 \tau_1 \sigma_3, \mu_2 \tau_1 \sigma_2), \quad (39)$$

where the μ_j , σ_j , and τ_j are Pauli matrices acting on different spinor degrees of freedom. As in the previous examples the mirror antisymmetry imposes that $b_2 = c_2 = 0$; for class AII^{\mathcal{R}_+} nonzero $b_{1,2}$ and $c_{1,2}$ are allowed. The mirror antisymmetry can protect a zero-energy Kramers pair at mirror-symmetric corners. However, if the mirror antisymmetry is broken, the twofold rotation symmetry alone cannot protect a topologically protected zero-energy state if both **b** and **c** are nonzero and linearly independent. (If **b** and **c** are both nonzero and linearly dependent, the model specified by Eq. (39) obeys an accidental chiral antisymmetry, effectively placing it in the Shiozaki-Sato symmetry classes CII^{\mathcal{M}_{--}} and CII^{\mathcal{R}_{+-}}, which stabilizes a zero-energy corner mode even if mirror symmetry is broken.)

Figure 14 shows the result of the exact diagonalization of this model on a finite-sized lattice. Panel (a) shows the support of the Kramers pairs for a system with $b_2 = c_1 = c_2 = 0$ as well as the spectrum near zero energy. Upon adding the mirror-antisymmetry-breaking perturbation c_2C_2 locally near the top corner, the Kramers pair located there acquires a finite energy, see panel (b). Both Kramers pairs disappear if the mirror-symmetry-breaking perturbation is added to both top and bottom corners, see Fig. 14(c).

B. Examples in three dimensions

1. Class A with $t = d_{\parallel} + 1 \mod 4$

Langbehn *et al.* [9] considered this class for the case of a mirror symmetry with $k_1 \rightarrow -k_1$ represented by $U_{\mathcal{M}} = \sigma_1$. Here we give an example that also has twofold rotation

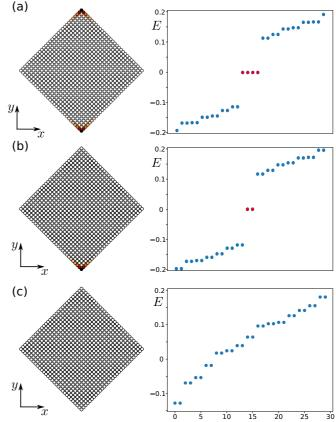


FIG. 14. Support of the zero-energy eigenstates (if present, left) and the lowest 30 eigenvalues [right (a)–(c)] of the model discussed in Sec. VI A 4. (a) is for the case that mirror antisymmetry is present, $\mathbf{b} = (0.4,0)$ and $\mathbf{c} = (0,0)$, which has a Kramers pair of zero-energy states localized at the mirror-symmetric top and bottom corners. Breaking the mirror antisymmetry locally at the top corner removes one zero-energy Kramers pair, as shown in (b). No zero-energy Kramers pairs remain after removing the mirror antisymmetry at both the top and the bottom corner, as shown in (c).

antisymmetry, represented by $U_{C\mathcal{R}} = \tau_2 \sigma_1$, and inversion symmetry, represented by $U_{\mathcal{I}} = \tau_1 \sigma_1$. For the matrices Γ_j and B_j in the tight-binding Hamiltonian (26), we choose

$$\Gamma_0 = \tau_1 \sigma_1, \ \mathbf{\Gamma} = (\tau_1 \sigma_3, \tau_2, \tau_3), \ \mathbf{B} = (\tau_1, \tau_2 \sigma_3, \tau_3 \sigma_3).$$
 (40)

Mirror symmetry imposes that $b_2 = b_3 = 0$; twofold rotation antisymmetry imposes that $b_3 = 0$. The mirror-symmetric model with $b_2 = b_3 = 0$ was already considered in Sec. III. Additionally, the system has a mirror symmetry sending $k_2 \rightarrow$ $-k_2 (k_3 \rightarrow -k_3)$ represented by $U_{\mathcal{M}} = \tau_3 \sigma_2 (U_{\mathcal{M}} = \tau_2 \sigma_2)$ and a twofold rotation antisymmetry around x_1 axis (x_2 axis) represented by $U_{C\mathcal{R}} = \sigma_2 (U_{C\mathcal{R}} = \tau_3 \sigma_1)$. The mirror-symmetric case $A^{\mathcal{M}}$ in which only the perturbation $b_1 B_1$ is present has a single chiral mode wrapping around the sample hinges [9]. These modes persist when all three perturbations $b_j B_j$ are switched on, where the orientation of the vector **b** determines which hinges support the chiral hinge modes. As an example, Fig. 15 shows the support of the chiral hinge modes for two different choices of **b**.

Upon performing the reflection-matrix dimensional reduction scheme of Sec. III the model defined by the choice

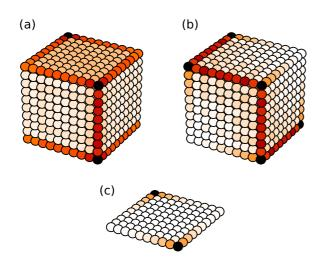


FIG. 15. Support of the zero-energy hinge modes for a three-dimensional crystal with tight-binding Hamiltonian specified by Eqs. (26) and (40) for $\mathbf{b} = (0.8, 0.8, 0.8)/\sqrt{3}$ (a) and $\mathbf{b} = (0.8, 0.8, 0)/\sqrt{2}$ (b). The example shown in (a) has mirror-reflection symmetry, twofold rotation symmetry, and inversion symmetry; the example in (b) has inversion symmetry only. (c) shows the support of the zero-energy corner modes obtained for the two-dimensional tight-binding model specified by Eqs. (26) and (41) with $\mathbf{b} = (0.4, 0)$.

(40) can be used to generate an eight-band two-dimensional Hamiltonian in classes AIII^{M_+} and AIII^{R_-} with $U_C = \mu_3$, $U_M = \sigma_1$, and $U_R = \mu_1 \tau_2 \sigma_1$. Figure 5 shows the support of the zero-energy corner states of the two-dimensional Hamiltonian that is obtained this way. For comparison, we may consider a four-band model for a two-dimensional tight-binding Hamiltonian, with $U_C = \tau_3$, $U_M = \sigma_1$, and $U_R = \tau_1 \sigma_1$ and Hamiltonian specified by

$$\Gamma_0 = \tau_1 \sigma_1, \ \mathbf{\Gamma} = (\tau_1 \sigma_3, \tau_2), \ \mathbf{B} = (\tau_1, \tau_2 \sigma_3).$$
 (41)

The above model has a mirror symmetry for $b_2 = 0$ and a twofold rotation symmetry for arbitrary b_1 , b_2 . This model has zero-energy corner states. Figure 15(c) shows the support of these zero-energy corner states for the parameter choice $\mathbf{b} = (0.4, 0)$.

2. Class AII with s = 4, $t = d_{\parallel} + 1 \mod 4$

This example applies to the classes AII^{M_-}, AII^{CR_+}, and AII^{I_+}, which all have a \mathbb{Z} bulk crystalline classification, with purely crystalline component $K' = 2\mathbb{Z}$ [19–23,46]. We use $U_T = \sigma_2$, represent the (spinful) mirror operation by $U_M = \sigma_3 \tau_3$, rotation antisymmetry by $U_{CR} = \sigma_1 \tau_2$, and inversion as $U_I = \tau_3$. The lattice Hamiltonian is specified by

$$\Gamma_0 = \tau_3, \ \boldsymbol{\Gamma} = (\sigma_3 \tau_1, \sigma_2 \tau_1, \sigma_1 \tau_1),$$
$$\boldsymbol{B} = (\sigma_3 \tau_0 \rho_2, \sigma_2 \tau_0 \rho_2, \sigma_1 \tau_0 \rho_2), \tag{42}$$

where mirror symmetry forces $b_2 = b_3 = 0$ and rotation antisymmetry forces $b_3 = 0$. In addition to the spatial symmetries mentioned above, the model has a mirror symmetry with $k_2 \rightarrow$ $-k_2$ if $b_1 = b_3 = 0$, represented by $\sigma_2 \tau_3$, a mirror symmetry with $k_3 \rightarrow -k_3$ if $b_1 = b_2 = 0$, represented by $\sigma_1 \tau_3$, and rotation antisymmetries around the x_1 axis (if $b_1 = 0$) and x_2 axis (if $b_2 = 0$), represented by $\sigma_3 \tau_2$ and $\sigma_2 \tau_2$, respectively. The

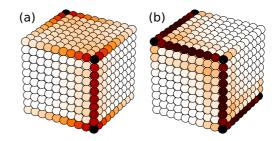


FIG. 16. Support of helical hinge modes of the tight-binding Hamiltonian (26) with Γ and **B** given by Eq. (42) and **b** = (0.4,0.4,0) (a) and **b** = (0.4,0.4,0.4) (b). For the example shown in (a) the top and bottom surfaces are invariant with respect to the twofold rotation symmetry, which explains the presence of gapless surface modes at the top and bottom surface. The twofold rotation symmetry is broken in (b), which has inversion symmetry only.

model with mirror symmetry has a single helical mode located at the mirror-symmetric sample hinges [9]. The helical modes persist upon turning on all perturbations $b_j B_j$, j = 1,2,3, leaving inversion as the only symmetry of the model. Figure 16 shows the helical hinge modes for two different choices of **b**. The existence of hinge modes in the presence of inversion symmetry is consistent with Refs. [14,36], where the same symmetry class was considered. The case of a spinful mirror symmetry was analyzed previously in Refs. [4,9].

3. Class AII with s = 4, $t = d_{\parallel}$

This example applies to the classes AII^{CM_-}, AII^{R_-}, and AII^{CI_+}, which all have a \mathbb{Z}_2^2 bulk crystalline classification [19–23,46], with purely crystalline component $K' = \mathbb{Z}_2$. Here we again represent time-reversal as $U_T = \sigma_2$, and use $U_{CM} = \sigma_1 \tau_3$, $U_R = \sigma_3$, and $U_{CI} = \tau_3$ to represent the mirror antisymmetry, spinful rotation symmetry, and inversion antisymmetry. We choose the matrices of the tight-binding Hamiltonian as

$$\Gamma_0 = \tau_1 \rho_3, \ \mathbf{\Gamma} = (\sigma_1 \tau_3 \rho_3, \sigma_2 \tau_3, \sigma_3 \tau_3),$$
$$\mathbf{B} = (\sigma_0 \tau_2 \rho_2, -\sigma_3 \tau_2 \rho_1, \sigma_2 \tau_2 \rho_1), \tag{43}$$

where mirror antisymmetry forces $b_2 = b_3 = 0$ and rotation symmetry forces $b_3 = 0$. The model has additional mirror antisymmetries with $k_2 \rightarrow -k_2$ (if $b_1 = b_3 = 0$) and $k_3 \rightarrow -k_3$ (if $b_1 = b_2 = 0$), represented by $\sigma_2 \tau_3$ and $\sigma_3 \tau_3$, respectively, and rotation symmetries around the x_1 axis (if $b_1 = 0$) and x_2 axis (if $b_2 = 0$), represented by σ_1 and σ_2 , respectively. A numerical diagonalization gives results that are indistinguishable from those of Fig. 16. The existence of hinge modes in the presence of spinful twofold rotation symmetry is consistent with Ref. [36], where the same symmetry class was considered.

4. Antiunitary symmetry: Class A with $s = 4 - 2d_{\parallel} \mod 8$

This example applies to the classes $A^{\mathcal{P}^+\mathcal{M}}$, $A^{\mathcal{T}^+\mathcal{R}}$, and $A^{\mathcal{P}^-\mathcal{I}}$. We represent the symmetry operations using $U_{\mathcal{P}\mathcal{M}} = \tau_3$, $U_{\mathcal{T}\mathcal{R}} = \sigma_1$, and $U_{\mathcal{P}\mathcal{I}} = \sigma_2$ and consider a tight-binding Hamiltonian of the form (26) with

$$\Gamma_0 = \sigma_2 \tau_0, \quad \mathbf{\Gamma} = (\sigma_1 \tau_1, \sigma_1 \tau_3, \sigma_3 \tau_0),$$
$$\mathbf{B} = (\sigma_2 \tau_3, -\sigma_2 \tau_1, \sigma_0 \tau_2), \quad (44)$$

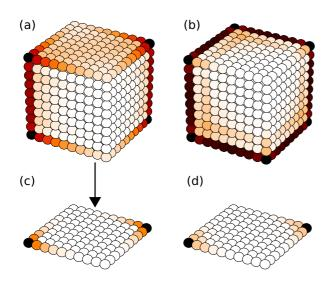


FIG. 17. Support of the zero-energy states of the tight-binding Hamiltonian (26) with Γ and **B** given by Eq. (44) and **b** = (0.4, -0.4, 0) (a) and **b** = (0.4, -0.4, 0.4) (b). For the example shown in (a), the top and bottom surfaces are invariant with respect to the twofold rotation symmetry, which explains the presence of gapless surface modes at the top and bottom surface. The twofold rotation symmetry is broken in (b), which only has inversion symmetry. (c) shows the support of the zero-energy corner modes of the two-dimensional Hamiltonian in class AIII^{*T*+*R*-} obtained by dimensional reduction of the three-dimensional model, with parameter **b** = (0.4, -0.4, 0). For comparison, (d) shows the support of the zero-energy corner modes obtained for the two-dimensional tight-binding model specified by Eqs. (26) and (45) with **b** = (0.4, -0.4).

where the antiunitary mirror antisymmetry requires that $b_2 = b_3 = 0$ and the twofold antiunitary rotation symmetry requires that $b_3 = 0$. Figures 17(a) and 17(b) show the hinge states for two example lattice structures with m = -1 and $\mathbf{b} = (0.4, -0.4, 0)$ and b = (0.4, -0.4, 0.4), respectively.

Upon performing the reflection-matrix dimensional reduction scheme of Sec. III, the model defined by the choice (44) can be used to generate a two-dimensional Hamiltonian in classes AIII^{T^+M_+} and AIII^{T^+R_-} with $U_C = \rho_3$, $U_{TM} = \sigma_0 \tau_3$, and $U_{TR} = \sigma_1 \rho_1$. Figure 17 d shows the support of the zeroenergy corner states of the two-dimensional Hamiltonian that is obtained this way.

The model that is obtained using the dimensional reduction scheme is an eight-band model. This is not the minimal number of bands for which a nontrivial second-order topological insulator in the classes $\text{AIII}^{\mathcal{T}^+\mathcal{M}_+}$ and $\text{AIII}^{\mathcal{T}^+\mathcal{R}_-}$ exists. An example of a minimal model is given by a two-dimensional tight-binding Hamiltonian of the form (26) with

$$\Gamma_0 = \sigma_2 \tau_0, \ \mathbf{\Gamma} = (\sigma_1 \tau_1, \sigma_1 \tau_3), \ \mathbf{B} = (\sigma_2 \tau_3, -\sigma_2 \tau_1),$$
(45)

which has a chiral symmetry $U_{\mathcal{C}} = \sigma_3$, mirror symmetry $U_{\mathcal{TM}} = \sigma_3 \tau_3$ for $b_2 = 0$ and a twofold rotation symmetry $U_{\mathcal{TR}} = \sigma_1$ for arbitrary b_1 , b_2 . This model has zero-energy corner states, as shown in Fig. 17(d) for the parameter choice m = -1, $\mathbf{b} = (0.4, -0.4)$.

VII. CONCLUSION

In this work, we extend the construction scheme introduced by Langbehn *et al.* [9] for second-order topological insulators and superconductors with mirror reflection symmetry to the larger class of topological insulators and superconductors stabilized by any order-two crystalline symmetry or antisymmetry, unitary or antiunitary. The order-two crystalline symmetries include mirror reflection, twofold rotation, and inversion.

For the mirror-symmetric topological crystalline insulator and superconductors, we showed that a topologically nontrivial bulk implies that either all boundaries have gapless modes, in which case the topological crystalline insulator or superconductor is a strong topological insulator or superconductor which does not rely on the crystalline symmetry for its protection, or it is a second-order topological insulator, with zero-energy states at mirror-symmetric corners or gapless modes at mirror-symmetric hinges. Moreover, we showed that there is a "corner-to-bulk correspondence" or "hinge-tobulk correspondence," according to which the classification of possible protected corner or hinge states modulo lattice termination effects is identical to the that of the bulk topology, after removal of the strong topological phases. On the other hand, no complete corner-to-bulk correspondence or hinge-tobulk correspondence exists for topological crystalline phases protected by a twofold rotation symmetry or by inversion symmetry, since these symmetries no not allow for symmetryinvariant corners or hinges in two and three dimensions. Instead, there is a partial correspondence, which relates the parity of the number of corner states or hinge modes to the bulk topology.

For topological crystalline phases in which the number d_{\parallel} of inverted spatial dimensions is smaller than the spatial dimension d, such as phases protected by mirror reflection for $d \ge 2$ or twofold rotation for $d \ge 3$, there is a bulkto-boundary correspondence, which uniquely links the bulk topology with the boundary states on a symmetry-invariant boundary. The corner-to-bulk correspondence or hinge-to-bulk correspondence for those phases shows that they may have protected states at corners or hinges, too, but it does not provide information beyond what is already known from considering symmetry-invariant boundaries. This is different for topological crystalline phases with $d_{\parallel} = d$, such as twofold rotation symmetry for d = 2 or inversion symmetry for d = 3, for which there are no symmetry-invariant boundaries and, hence, no (first-order) bulk-to-boundary correspondence. In this case, the \mathbb{Z}_2 sum rule for the number of corner states or hinge modes that we derive here provides a unique boundary signature of a nontrivial topological crystalline phase for a case in which no other boundary signatures are known to exist [14,36]. Correspondingly, the demonstration that a nontrivial topological crystalline phase implies the existence of protected corner states or hinge modes cannot start from a theory of gapless boundary modes, as it does for $d_{\parallel} < d$ [9], but, instead, must start from the gapped bulk, as is done in Ref. [36] and Sec. VI for specific examples, or, as a general construction, by dimensional reduction from a hypothetical higher-dimensional topological crystalline phase for which symmetry-invariant boundaries exist. This is the route we take in Sec. V, using a real-space dimensional reduction scheme based on the scattering matrix [22,43].

It is important to stress that, although crystalline symmetries are key to our construction of second-order topological phases, second-order topological phases are immune to weak perturbations that break the crystalline symmetry, as long as the boundary gaps are preserved [9]. In our description, this stability is reflected in the use of two classification schemes: an extrinsic classification scheme, which classifies corner states or hinge modes with respect to continuous transformations of the Hamiltonian that preserve both bulk and boundary gaps, and an *intrinsic* classification, which allows transformations of the Hamiltonian in which the boundary gap is closed, as long as the bulk gap is preserved. The intrinsic classification depends on the bulk topology only, and is independent of the lattice termination. On the other hand, it is the extrinsic classification, with the possible inclusion of local symmetrybreaking perturbations, that captures the robustness of the phenomena associated with a second-order topological phase to weak symmetry-breaking perturbations.

Not all two-dimensional materials with corner states or all three-dimensional materials with gapless hinge modes are in a second-order topological phase—just like not all materials with a gapped bulk and gapless boundary states are topological. For a second-order topological phase it is necessary that the corner states or hinge modes have a topological protection. A classification of the type that we present here is a key prerequisite to determine whether a true topological protection can exist, or whether the existence of corner states or hinge modes in a given model is merely a matter of coincidence. For example, the existence of zero-energy corner modes always requires that the Hamiltonian satisfy an *antisymmetry*, ruling out a second-order phase in a two-dimensional lattice model with *symmetries* only—in contrast to recent claims in the literature [47–49].

The phenomenology of a second-order topological phasethe existence of protected zero-energy corner states or gapless hinge modes on an otherwise gapped boundary-is not the only possible manifestation of a nontrivial bulk topology if the standard bulk-to-boundary correspondence does not apply. As pointed out in Refs. [6,7,47,50,51], a nontrivial bulk crystalline topology may also manifest itself through a nontrivial quantized electric multipole moment or through the existence of fractional end or corner charges. (Note that a corner charge is different from a zero-energy corner state: a zero-energy corner state implies a degeneracy of the many-body ground state, whereas a corner charge implies the local accumulation of charge in an otherwise nondegenerate many-particle ground state.) If the Hamiltonian possesses an antisymmetry, as is the case for certain models considered in the literature [6,50], a nontrivial electric multipole moment and protected zero-energy corner states can exist simultaneously, but this need not always be the case. A counterexample is the "breathing pyrochlore lattice" of Ref. [47], for which the nontrivial bulk topology manifests itself through a quantized bulk polarization, whereas the zero-energy corner states of Ref. [47] lack topological protection.

Only few materials have been proposed as realizations of second-order phases. Examples are strained SnTe [4] or odd-parity superconducting order in doped nodal-loop materials [52] both with mirror symmetry, and bismuth [53] with inversion symmetry. Simultaneously, the phenomenology of second-order phases has been reproduced experimentally in artificial "materials," such as electrical [54] or microwave [55] circuits, or coupled mechanical oscillators [56]. We hope that the complete classification presented here will help to identify new material candidates for the solid-state realizations of second-order topological insulators and superconductors.

ACKNOWLEDGMENTS

We thank Andrei Bernevig, Eslam Khalaf, and Felix von Oppen for stimulating discussions. We acknowledge support by project A03 of the CRC-TR 183 and by the priority programme SPP 1666 of the German Science Foundation (DFG). A recent article by Eslam Khalaf on the classification of inversion-symmetric higher-order topological insulators and superconductors contains closely related results. We thank Eslam Khalaf for making his manuscript available to us prior to publication.

APPENDIX A: REFLECTION-MATRIX-BASED DIMENSIONAL REDUCTION SCHEME

In this appendix, we describe details of the reflection-matrix based dimensional reduction scheme. We first review how this method works in the absence of crystalline symmetry, following the original article by Fulga *et al.* [43], and then show how to include order-two crystalline symmetries with $d_{\parallel} < d$, generalizing the analysis of Ref. [22]. The reflection-matrix based dimensional reduction scheme leaves d_{\parallel} unchanged, so that the minimal dimension it can achieve is $d = d_{\parallel}$. The main text discusses how the reflection-matrix based dimensional reduction scheme can also be applied to second-order topological insulators and superconductors.

1. Altland-Zirnbauer classes without crystalline symmetries

The key step in the method of Ref. [43] is the construction of a (d - 1)-dimensional gapped Hamiltonian H_{d-1} for each *d* dimensional gapped Hamiltonian H_d . The Hamiltonians H_d and H_{d-1} have different symmetries, but the same (strong) topological invariants. Fulga *et al.* show how the Hamiltonian H_{d-1} can be constructed from the reflection matrix r_d if a gapped system with Hamiltonian H_d is attached to an ideal lead with a (d - 1)-dimensional cross section.

To be specific, following Ref. [43], we consider a *d*dimensional gapped insulator with Hamiltonian $H_d(\mathbf{k}) =$ $H_d(\mathbf{k}_{\perp}, k_d)$, occupying the half space $x_d > 0$ and periodic boundary conditions in the transverse directions, see Fig. 18. The half space $x_d < 0$ consists of an ideal lead with transverse modes labeled by the d - 1 dimensional wave vector \mathbf{k}_{\perp} . The amplitudes $a_{\text{out}}(\mathbf{k}_{\perp})$ and $a_{\text{in}}(\mathbf{k}_{\perp})$ of outgoing and incoming modes are related by the reflection matrix $r_d(\mathbf{k}_{\perp})$,

$$a_{\text{out}}(\mathbf{k}_{\perp}) = r_d(\mathbf{k}_{\perp})a_{\text{in}}(\mathbf{k}_{\perp}). \tag{A1}$$

Since H_d is gapped, $r_d(\mathbf{k}_{\perp})$ is unitary. Time-reversal symmetry, particle-hole antisymmetry, or chiral antisymmetry pose additional constraints on $r_d(\mathbf{k}_{\perp})$. These follow from the action

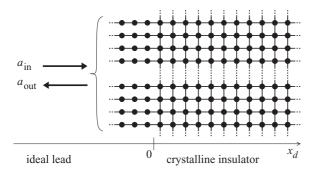


FIG. 18. Schematic picture of a *d*-dimensional gapped crystalline insulator occupying the half space $x_d > 0$, with periodic boundary conditions applied along the remaining (d - 1) dimension, coupled to an ideal lead with a (d - 1)-dimensional cross section. The reflection matrix $r_d(\mathbf{k}_{\perp})$ relates the amplitudes $a_{\text{out}}(\mathbf{k}_{\perp})$ and $a_{\text{in}}(\mathbf{k}_{\perp})$ of outgoing and incoming modes in the lead.

of these symmetries on the amplitudes a_{in} and a_{out} ,

$$\mathcal{T}a_{\rm in}(\mathbf{k}_{\perp}) = Q_{\mathcal{T}} a_{\rm out}^*(-\mathbf{k}_{\perp}),$$

$$\mathcal{T}a_{\rm out}(\mathbf{k}_{\perp}) = V_{\mathcal{T}} a_{\rm in}^*(-\mathbf{k}_{\perp}),$$

(A2)

$$\mathcal{P}a_{\rm in}(\mathbf{k}_{\perp}) = V_{\mathcal{P}} a_{\rm in}^*(-\mathbf{k}_{\perp}),$$

$$\mathcal{P}a_{\rm out}(\mathbf{k}_{\perp}) = Q_{\mathcal{P}} a_{\rm out}^*(-\mathbf{k}_{\perp}),$$

(A3)

$$Ca_{\rm in}(\mathbf{k}_{\perp}) = Q_C a_{\rm out}(\mathbf{k}_{\perp}),$$

$$Ca_{\rm out}(\mathbf{k}_{\perp}) = V_C a_{\rm in}(\mathbf{k}_{\perp}),$$
(A4)

where $V_{\mathcal{T}}$, $Q_{\mathcal{T}}$, $V_{\mathcal{P}}$, $Q_{\mathcal{P}}$, $V_{\mathcal{C}}$, and $Q_{\mathcal{C}}$ are \mathbf{k}_{\perp} -independent unitary matrices that satisfy $V_{\mathcal{T}}Q_{\mathcal{T}}^* = Q_{\mathcal{T}}V_{\mathcal{T}}^* = \mathcal{T}^2$, $V_{\mathcal{P}}V_{\mathcal{P}}^* = Q_{\mathcal{P}}Q_{\mathcal{P}}^* = \mathcal{P}^2$, and $Q_{\mathcal{C}}V_{\mathcal{C}} = \mathcal{C}^2 = 1$. Systems with both timereversal symmetry and particle-hole antisymmetry also have a chiral antisymmetry, with $Q_{\mathcal{C}} = V_{\mathcal{P}}Q_{\mathcal{T}}^* = \mathcal{T}^2\mathcal{P}^2Q_{\mathcal{T}}Q_{\mathcal{P}}^*$ and $V_{\mathcal{C}} = Q_{\mathcal{P}}V_{\mathcal{T}}^* = \mathcal{T}^2\mathcal{P}^2V_{\mathcal{T}}V_{\mathcal{P}}^*$. For the reflection matrix $r_d(\mathbf{k}_{\perp})$, the presence of time-reversal symmetry, particle-hole antisymmetry, and/or chiral antisymmetry leads to the constraints

$$r_d(\mathbf{k}_\perp) = Q_{\mathcal{T}}^{\mathrm{T}} r_d(-\mathbf{k}_\perp)^{\mathrm{T}} V_{\mathcal{T}}^*, \tag{A5}$$

$$r_d(\mathbf{k}_{\perp}) = Q_{\mathcal{P}}^{\mathrm{T}} r_d(-\mathbf{k}_{\perp})^* V_{\mathcal{P}}^*, \qquad (A6)$$

$$r_d(\mathbf{k}_{\perp}) = Q_{\mathcal{C}}^{\dagger} r_d(\mathbf{k}_{\perp})^{\dagger} V_{\mathcal{C}}.$$
 (A7)

The effective Hamiltonian H_{d-1} is constructed out of $r_d(\mathbf{k}_{\perp})$ in different ways, depending on the presence or absence of chiral symmetry. With chiral symmetry one sets

$$H_{d-1}(\mathbf{k}) \equiv Q_{\mathcal{C}} r_d(\mathbf{k}), \tag{A8}$$

using Eq. (A7) to verify that H_{d-1} is indeed Hermitian. (Recall that $V_C = Q_C^{\dagger}$ since $Q_C V_C = C^2 = 1$.) Equation (A8) simplifies to Eq. (9) of the main text if the basis of scattering states is chosen such that $Q_C = V_C = 1$. Without chiral symmetry one defines H_{d-1} as

$$H_{d-1}(\mathbf{k}) = \begin{pmatrix} 0 & r_d(\mathbf{k}) \\ r_d^{\dagger}(\mathbf{k}) & 0 \end{pmatrix},$$
(A9)

which is manifestly Hermitian and satisfies a chiral symmetry with $U_{\mathcal{C}} = \sigma_3 = \text{diag}(1, -1)$. Hence, for the complex classes, the dimensional reduction procedure $H_d \rightarrow H_{d-1}$ maps a Hamiltonian with chiral symmetry to one without, and vice versa, corresponding to the period-two sequence

$$A \xrightarrow{d-1} AIII \xrightarrow{d-1} A.$$

Bulk-boundary correspondence implies that the bulk, which is described by the Hamiltonian $H_d(\mathbf{k})$, and the boundary, which determines the reflection matrix $r_d(\mathbf{k}_{\perp})$, have the same topological classification. Since $r_d(\mathbf{k}_{\perp})$ is in one-to-one correspondence with the Hamiltonian $H_{d-1}(\mathbf{k}_{\perp})$, this implies that H_d and H_{d-1} have the same topological classification.

Central point in the construction of Ref. [43] is that if the Hamiltonian H_d possesses an additional antiunitary symmetry and/or antisymmetry, placing it in one of the real Altland-Zirnbauer classes labeled s = 0, 1, ..., 7, then H_{d-1} possesses an antiunitary symmetry and/or antisymmetry, too, such that it is in Altland Zirnbauer classes, the reflection-matrix based dimensional reduction scheme generates the period-eight sequence

$$CI \xrightarrow{d-1} C \xrightarrow{d-1} CII \xrightarrow{d-1} AII \xrightarrow{d-1} DIII$$
$$\xrightarrow{d-1} D \xrightarrow{d-1} BDI \xrightarrow{d-1} AI \xrightarrow{d-1} CI,$$
(A10)

which is the well-known period-eight Bott periodicity known from the classification of topological insulators and superconductors [15,17,39–42].

2. With order-two crystalline symmetries

Bulk-boundary correspondence continues to exist in the presence of an order-two crystalline symmetry with $d_{\parallel} < d$, if the sample surface is left invariant under the symmetry operation. (For $d_{\parallel} = d$, there are no such invariant surfaces.) Correspondingly, the reflection-matrix based dimensional reduction scheme may be used in the presence of such crystalline symmetries, too, as was shown for the case of reflection symmetry by two of us in Ref. [22].

Labeling the coordinates as in Sec. II, the coordinate x_d is left invariant by the crystalline symmetry operation S if $d_{\parallel} < d$. Hence, taking the same geometry as above, the lead and the lead-crystal interface are mapped to themselves under S. We now discuss the four cases of unitary symmetry, unitary antisymmetry, antiunitary symmetry, and antiunitary antisymmetry separately.

Unitary symmetry. As with the nonspatial symmetries, the action of a unitary symmetry operation S on the amplitudes a_{in} and a_{out} of incoming and outgoing states in the leads involves multiplication with \mathbf{k}_{\perp} -independent unitary matrices,

$$Sa_{\rm in}(\mathbf{k}_{\perp}) = V_S a_{\rm in}(S\mathbf{k}_{\perp}),$$

$$Sa_{\rm out}(\mathbf{k}_{\perp}) = Q_S a_{\rm out}(S\mathbf{k}_{\perp}),$$
(A11)

where $S\mathbf{k}_{\perp} = (-k_1, \dots, -k_{d_{\parallel}}, k_{d_{\parallel}+1}, \dots, k_{d-1})$ denotes the action of the symmetry operation on the mode vector \mathbf{k} and the matrices V_S and Q_S satisfy $V_S^2 = Q_S^2 = S^2 = 1$. The presence of the order-two crystalline symmetry leads to a constraint on the reflection matrix,

$$r_d(\mathbf{k}_\perp) = Q_S^{\dagger} r_d(S\mathbf{k}_\perp) V_S. \tag{A12}$$

The algebraic relations involving the matrices Q_S , V_S depend on whether the symmetry operation S commutes or anticommutes with the nonspatial symmetry operations T, P, and C, $Q_T Q_S^* = \eta_T V_S Q_T$, $V_T V_S^* = \eta_T Q_S V_T$, $V_P V_S^* = \eta_P V_S V_P$, $Q_P Q_S^* = \eta_P Q_S Q_P$, $Q_C Q_S = \eta_C V_S Q_C$, and $V_C V_S = \eta_C Q_S V_C$.

Unitary antisymmetry. An order-two unitary antisymmetry CS also exchanges incoming and outgoing modes, such that one has

$$CSa_{\rm in}(\mathbf{k}_{\perp}) = Q_{CS} a_{\rm out}(S\mathbf{k}_{\perp}),$$

$$CSa_{\rm out}(\mathbf{k}_{\perp}) = V_{CS}a_{\rm in}(S\mathbf{k}_{\perp}),$$
(A13)

with $S\mathbf{k}_{\perp}$ defined a above. For an antisymmetry operation CS, the matrices V_{CS} and Q_{CS} satisfy $V_{CS}Q_{CS} = Q_{SC}V_{CS} = (CS)^2 = 1$. The presence of the crystalline unitary antisymmetry CS implies that the reflection matrix satisfies

$$r_d(\mathbf{k}_{\perp}) = Q_{\mathcal{CS}}^{\dagger} r_d(S\mathbf{k}_{\perp})^{\dagger} V_{\mathcal{CS}}, \qquad (A14)$$

and the matrices Q_{CS} and V_{CS} satisfy the algebraic relations $Q_T V_{CS}^* = \eta_T Q_{CS} V_T$, $V_T Q_{CS}^* = \eta_T V_{CS} Q_T$, $V_P Q_{CS}^* = \eta_P Q_{CS} Q_P$, $Q_P V_{CS}^* = \eta_P V_{CS} V_P$, $Q_{CS} V_C = \eta_C Q_C V_{CS}$, and $V_{CS} Q_C = \eta_C V_C Q_{CS}$.

Antiunitary symmetry. The action of an order-two antiunitary symmetry $\mathcal{T}^{\pm}S$ on the scattering amplitudes is represented by unitary matrices $V_{\mathcal{T}S}$ and $Q_{\mathcal{T}S}$,

$$\mathcal{TS}a_{\rm in}(\mathbf{k}_{\perp}) = Q_{\mathcal{TS}} a_{\rm out}^*(-S\mathbf{k}_{\perp}),$$

$$\mathcal{TS}a_{\rm out}(\mathbf{k}_{\perp}) = V_{\mathcal{TS}}a_{\rm in}^*(-S\mathbf{k}_{\perp}),$$

(A15)

with $V_{\mathcal{TS}}Q_{\mathcal{TS}}^* = Q_{\mathcal{TS}}V_{\mathcal{TS}}^* = (\mathcal{TS})^2 = \pm 1$. The presence of the order-two crystalline antiunitary symmetry leads to a constraint on the reflection matrix,

$$r_d(\mathbf{k}_{\perp}) = Q_{\mathcal{T}S}^{\mathrm{T}} r_d (-S \mathbf{k}_{\perp})^{\mathrm{T}} V_{\mathcal{T}S}^*, \qquad (A16)$$

and the matrices Q_{TS} and V_{TS} satisfy the algebraic relations $Q_T V_{TS}^* = \eta_T Q_{TS} V_T^*$, $V_T Q_{TS}^* = \eta_T V_{TS} Q_T^*$, $V_P Q_{TS}^* = \eta_P Q_{TS} Q_P^*$, $Q_P V_{TS}^* = \eta_P V_{TS} V_P^*$, $Q_{TS} V_C^* = \eta_C Q_C V_{TS}$, and $V_{TS} Q_C^* = \eta_C V_C Q_{TS}$.

Antiunitary antisymmetry. Finally, for an antiunitary antisymmetry $\mathcal{P}^{\pm}\mathcal{S}$ one has

$$\mathcal{PS}a_{\rm in}(\mathbf{k}_{\perp}) = V_{\mathcal{PS}} a_{\rm in}^*(-S\mathbf{k}_{\perp}),$$

$$\mathcal{PS}a_{\rm out}(\mathbf{k}_{\perp}) = Q_{\mathcal{PS}}a_{\rm out}^*(-S\mathbf{k}_{\perp}),$$
 (A17)

with $V_{\mathcal{PS}}V_{\mathcal{PS}}^* = Q_{\mathcal{PS}}Q_{\mathcal{PS}}^* = (\mathcal{PS})^2 = \pm 1$. The reflection matrix satisfies

$$r_d(\mathbf{k}_{\perp}) = Q_{\mathcal{PS}}^{\mathrm{T}} r_d (-S\mathbf{k}_{\perp})^* V_{\mathcal{PS}}^*$$
(A18)

and the algebraic relations involving the matrices Q_{PS} and V_{PS} are $Q_T Q_{PS}^* = \eta_T V_{PS} Q_T^*$, $V_T V_{PS}^* = \eta_T Q_{PS} V_T^*$, $V_P V_{PS}^* = \eta_P V_{PS} V_P^*$, $Q_P Q_{PS}^* = \eta_P Q_{PS} Q_P^*$, $Q_C Q_{PS} = \eta_C V_{PS} Q_C^*$, and $V_C V_{PS} = \eta_C Q_{PS} V_C^*$.

To see how the presence of an order-two crystalline symmetry or antisymmetry affects the dimensional reduction scheme, we first consider the complex classes A and AIII. We start from a Hamiltonian in Shiozaki-Sato symmetry class A^S , (s,t) = (0,0), which is represented by a Hamiltonian H_d in symmetry class A with a unitary symmetry S. Constructing a Hamiltonian H_{d-1} in class AIII as described above, we find

that the unitary symmetry S imposes the additional constraint

$$H_{d-1}(\mathbf{k}_{\perp}) = U_{\mathcal{S}}^{\dagger} H_{d-1}(\mathcal{S}\mathbf{k}_{\perp}) U_{\mathcal{S}}, \qquad (A19)$$

on H_{d-1} , with

with

$$U_{\mathcal{S}} = \begin{pmatrix} Q_{\mathcal{S}} & 0\\ 0 & V_{\mathcal{S}} \end{pmatrix}.$$
 (A20)

Since U_S commutes with σ_3 and $U_S^2 = 1$, we conclude that dimensional reduction maps the class A^S to class $AIII^{S_+}$. In the classification of Shiozaki and Sato this class is labeled (s,t) = (1,0). Similarly, if H_d is a Hamiltonian in Shiozaki class (s,t) = (0,1), which is represented by a unitary antisymmetry CS, the mapped Hamiltonian H_{d-1} satisfies the additional symmetry

$$U_{\mathcal{CS}}^{\dagger}H_{d-1}(\mathbf{S}\mathbf{k}_{\perp})U_{\mathcal{CS}}$$
(A21)

$$U_{\mathcal{CS}} = \begin{pmatrix} 0 & V_{\mathcal{CS}} \\ Q_{\mathcal{CS}} & 0 \end{pmatrix}.$$
 (A22)

This is a unitary symmetry operation that anticommutes with the chiral operation σ_3 , so that the mapped Hamiltonian is in Shiozaki-Sato class AIII^S, (s,t) = (1,1). Finally, starting with a Hamiltonian with symmetry of type (s,t) = (1,t), represented by a class AIII Hamiltonian with an order-two crystalline symmetry S commuting ($\eta_c = 1$) or anticommuting ($\eta_c = -1$) with C for t = 0, 1, respectively, the mapped Hamiltonian satisfies the constraint

$$H_{d-1}(\mathbf{k}_{\perp}) = \eta_{\mathcal{C}} V_{\mathcal{S}}^{\dagger} H_{d-1}(S\mathbf{k}_{\perp}) V_{\mathcal{S}}, \qquad (A23)$$

which is a symmetry of Shiozaki-Sato type (s,t) = (0,t), t = 0, 1. (It is a unitary symmetry for $\eta_{\mathcal{C}} = 1$ and an antisymmetry for $\eta_{\mathcal{C}} = -1$.)

A similar procedure can be applied to the remaining complex Shiozaki-Sato classes, which are labeled by a single integer s = 0, 1, ..., 7. Starting with a Hamiltonian of Shiozaki classes s = 0 and s = 4 (classes A^{T+S} and A^{T-S} , antiunitary symmetry TS squaring to 1 and -1, respectively), we find that the mapped Hamiltonian H_{d-1} satisfies the constraint

$$H_{d-1}(\mathbf{k}_{\perp}) = U_{\mathcal{TS}}^{\dagger} H_{d-1}(-S\mathbf{k}_{\perp})^* U_{\mathcal{TS}}$$
(A24)

with

$$U_{\mathcal{TS}} = \begin{pmatrix} 0 & V_{\mathcal{TS}}^* \\ Q_{\mathcal{TS}}^* & 0 \end{pmatrix}.$$
 (A25)

Hence H_{d-1} satisfies an antiunitary symmetry that anticommutes with the chiral operation C and squares to 1 or -1, so that the mapped Hamiltonian is in Shiozaki classes s = 7 and s = 3, respectively. Similarly, for symmetry classes s = 2 and s = 6, corresponding to an antiunitary antisymmetry squaring to 1 or -1, respectively, we find that H_{d-1} satisfies the constraint

$$H_{d-1}(\mathbf{k}_{\perp}) = U_{\mathcal{PS}}^{\dagger} H_{d-1}(-S\mathbf{k}_{\perp})^* U_{\mathcal{PS}}$$
(A26)

with

$$U_{\mathcal{PS}} = \begin{pmatrix} Q_{\mathcal{PS}}^* & 0\\ 0 & V_{\mathcal{PS}}^* \end{pmatrix}.$$
 (A27)

This is an antiunitary symmetry that commutes with the chiral operation and squares to 1 or -1, corresponding to symmetry

classes s = 1 and s = 5, respectively. Finally, for the remaining symmetry classes we may start from an antiunitary symmetry squaring to ± 1 and find that the mapped Hamiltonian satisfies

$$H_{d-1}(\mathbf{k}_{\perp}) = \eta_{\mathcal{C}}(Q_{\mathcal{C}}V_{\mathcal{TS}})^{\dagger}H_{d-1}(-S\mathbf{k}_{\perp})^{*}(Q_{\mathcal{C}}V_{\mathcal{TS}}), \quad (A28)$$

which is an antiunitary symmetry (for $\eta_c = 1$) or antisymmetry (for $\eta_c = -1$) that squares to $\pm \eta_c$, so that under dimensional reduction the class s = 1, 3, 5, 7 is mapped to s = 0, 2, 4, and 6, respectively.

For the real classes, we may proceed in the same way. One finds that under dimensional reduction the Shiozaki-Sato symmetry class (s,t) is mapped to (s - 1,t), with *s* modulo 8. The derivation is identical to that given in Ref. [22] for the case of mirror reflection symmetry.

APPENDIX B: CLASSIFICATION OF MIRROR-SYMMETRIC CORNERS OF TWO-DIMENSIONAL CRYSTALS

In this appendix, we explain the origin of the entries in Tables VIII–X. Throughout we will use the convention that the chiral operation C squares to one.

1. Complex classes with antiunitary symmetries and antisymmetries

Class A^{T^+M} , s = 0. The topological crystalline phases coincide with the strong topological phases of Altland-Zirnbauer class A. No protected zero-energy corner states can persist in the trivial strong phase.

Class AIII^{$\mathcal{T}^+ \mathcal{M}_+$}, s = 1. Since the antiunitary mirror reflection operation \mathcal{TM} commutes with the chiral operation \mathcal{C} , corner state have a well-defined parity $\sigma_{\mathcal{C}}$ under \mathcal{C} and can be chosen to be mapped to themselves under the antiunitary mirror reflection operation \mathcal{TM} . Two corner states with opposite $\sigma_{\mathcal{C}}$ can be gapped out by a reflection-symmetric mass term, so that we may use the (extrinsic) integer topological index $N = N_+ - N_-$ to characterize the zero-energy states at a corner.

A decoration of the edges by a topologically nontrivial one-dimensional chain leads to the addition of two zero-energy states $|L\rangle$ and $|R\rangle = \mathcal{TM}|L\rangle$ placed symmetrically around the corner as in Fig. 8. Since \mathcal{TM} commutes with C, these corner states have the same value of σ_C . Moreover, the linear combinations $|L\rangle + |R\rangle$ and $i(|L\rangle - |R\rangle)$ map to themselves under \mathcal{TM} , so that they meet the classification criteria for corner states formulated above. Hence, by changing the lattice termination we may change N_+ or N_- and, hence, N, by two. The parity of N remains unchanged under such a change of termination, which corresponds to an intrinsic \mathbb{Z}_2 topological index.

If the antiunitary mirror reflection symmetry is broken locally near the corner, these conclusions do not change. We may still define $N = N_+ - N_-$ as a topological invariant, which can not change without closing a boundary gap or the bulk gap, and by changing the lattice termination one may still change add pairs of zero modes to the corner, so that $N \mod 2$ is the appropriate invariant if topological equivalence is defined with respect to transformations that possibly close boundary gaps. Class $A^{\mathcal{P}^+\mathcal{M}}$, s = 2. In this symmetry class, the antiunitary reflection antisymmetry $\mathcal{P}\mathcal{M}$ may protect a single zero-energy state at a mirror-symmetric corner. A pair of zero-energy states can, however, be gapped out by a mirror-antisymmetric perturbation. To see this, consider two zero modes $|1\rangle$ and $|2\rangle$, for which we may assume that they are both invariant under $\mathcal{P}\mathcal{M}$. Then $i(|1\rangle\langle 2| - |2\rangle\langle 1|)$ is a local perturbation that obeys the mirror reflection antisymmetry and gaps out the states $|1\rangle$ and $|2\rangle$. We conclude that a mirror-symmetric corner is described by a \mathbb{Z}_2 index.

Class AIII^{$\mathcal{T}^-\mathcal{M}_-$}, s = 3. The bulk phase is always topologically trivial [19]. However, a single pair of corner states can be obtained by symmetrically decorating mirror-related edges with topologically nontrivial one-dimensional chains, as in Fig. 8. To see this, denote states $|L\rangle$ and $|R\rangle = \mathcal{TM}|L\rangle$, as in Fig. 8. Since $(\mathcal{TM})^2 = -1$ the states $|L\rangle$ and $|R\rangle$ form a Kramers pair under the antiunitary mirror reflection operation, $|L\rangle = -\mathcal{TM}|R\rangle$. A single such pair of zero-energy states can not be gapped out by a perturbation that respects the antiunitary mirror reflection symmetry.

Class $A^{\mathcal{T}-\mathcal{M}}$, s = 4. The nontrivial topological crystalline insulator phases in this symmetry class are also strong topological phases, i.e., they have protected edge modes on all edges, not only on mirror-symmetric edges. A second-order topological insulator phase with gapped edges and protected corner states does not exist for this symmetry class.

Class AIII^{$\mathcal{T}^-\mathcal{M}_+$}, s = 5. The bulk phase is topologically trivial [19]. However, (multiple) pairs of corner states can be obtained by symmetrically decorating mirror-related edges with topologically nontrivial one-dimensional chains, as in Fig. 8. To see this, denote states $|L\rangle$ and $|R\rangle = \mathcal{T}\mathcal{M}|L\rangle$, as in Fig. 8. The states $|L\rangle$ and $|R\rangle$ have the same parity under the chiral operation C, since the antiunitary mirror reflection operation $\mathcal{T}\mathcal{M}$ commutes with C. Antisymmetry of the Hamiltonian under C protects corner states of equal parity, corresponding to a 2 \mathbb{Z} topological index.

Class $A^{\mathcal{P}^-\mathcal{M}}$, s = 6. In this symmetry class, the bulk phase is topologically trivial. Alternatively, one can see that no protected zero-energy corner states can be consistent with the existence of an antiunitary mirror reflection antisymmetry \mathcal{PM} with $(\mathcal{PM})^2 = -1$: Such corner states would have to appear in pairs $|0\rangle$, $\mathcal{PM}|0\rangle$, which can be gapped out by the mass term $|0\rangle\langle 0|\mathcal{PM} + \mathcal{PM}|0\rangle\langle 0|$, which obeys the required antisymmetry under \mathcal{PM} .

Class AIII^{$\mathcal{T}^+\mathcal{M}_-$}, s = 7. This symmetry class is topologically trivial as a bulk phase and no corner states can be obtained by symmetrically decorating mirror-related edges with topologically nontrivial one-dimensional chains. To see, we again denote these end states $|L\rangle$ and $|R\rangle = \mathcal{TM}|L\rangle$, as in Fig. 8. The states $|L\rangle$ and $|R\rangle$ have opposite parity under the chiral operation C, since the antiunitary mirror reflection operation \mathcal{TM} anticommutes with C. The Hamiltonian $|R\rangle \langle L| + |L\rangle \langle R|$ anticommutes with C, commutes with \mathcal{TM} , and gaps out the zero modes $|L\rangle$ and $|R\rangle$.

2. Real classes

We represent the Shiozaki-Sato classes using unitary mirror reflection symmetries \mathcal{M} or antisymmetries \mathcal{CM} squaring to one.

Class $AI^{\mathcal{M}_+}$, (s,t) = (0,0). This class has a topologically trivial bulk phase and does not allow for protected corner modes.

Class BDI^{M_{++}}, (s,t) = (1,0). In a mirror-symmetric corner, corner states can be chosen to have well-defined parities σ_C and σ_M with respect to the chiral operation C and mirror reflection M. We use $N_{\sigma_C\sigma_M}$ to denote the number of corner states with the corresponding parities. No mass terms can be added that gap out states with the same parity σ_C . Local mass terms may gap out pairs of corner states with different σ_C , but only if they have the same value of σ_M ; corner states with different σ_C and different σ_M are protected. As a result, $N_{++} - N_{-+}$ and $N_{+-} - N_{--}$ are two independent topological invariants describing a mirror-symmetric corner. This gives rise to an extrinsic \mathbb{Z}^2 topological index.

Upon changing the lattice termination while preserving the global mirror reflection symmetry, e.g., by "glueing" a topologically nontrivial one-dimensional chain to the crystal edges as in Fig. 8, a pair of corner states with the same parity σ_c and opposite parities σ_M can be added to a corner. Such changes of the lattice termination change the invariants $N_{++} - N_{-+}$ and $N_{+-} - N_{--}$, but leaves their difference $N_{++} - N_{-+} - N_{+-} + N_{--}$ unaffected. Hence, if crystals that differ only by lattice termination are considered equivalent, the relevant topological invariant is $N_{++} - N_{-+} - N_{+-} + N_{--}$, corresponding to an intrinsic \mathbb{Z} topological index.

If mirror reflection symmetry is broken locally at the corner, corner states can be characterized by their parity σ_c only. Using N_{σ_c} to denote the number of corner states with parity σ_c , $N_+ - N_-$ is a topological invariant—corresponding to an extrinsic \mathbb{Z} classification—which is defined modulo 2 only if crystals that differ only lattice termination are considered equivalent.

Class $D^{\mathcal{M}_+}$, (s,t) = (2,0). In this class, zero-energy corner states can be chosen to be particle-hole symmetric (i.e., they are Majorana states) and with well-defined parity $\sigma_{\mathcal{M}}$ under mirror reflection \mathcal{M} . We use $N_{\sigma_{\mathcal{M}}}$ to denote the number of corner states at parity $\sigma_{\mathcal{M}}$. The numbers N_+ and N_- are defined modulo two only, since two zero modes of the same parity can be gapped out by a mirror-symmetric mass term. This gives an extrinsic \mathbb{Z}_2^2 topological classification of mirror-symmetric corners.

A change of lattice termination, e.g., by the addition of topologically nontrivial one-dimensional superconductors on mirror-related edges, adds two zero modes of opposite mirror parity to the corner. This reduces the extrinsic \mathbb{Z}_2^2 classification to an intrinsic \mathbb{Z}_2 classification in case that crystals differ only by their lattice termination are considered equivalent. Without local mirror reflection symmetry at the corner, any pair of Majorana zero modes can gap out, corresponding to a \mathbb{Z}_2 classification.

Class DIII^{M_{++}}, (s,t) = (3,0). Since particle-hole conjugation \mathcal{P} and time-reversal \mathcal{T} anticommute with the chiral operation \mathcal{C} —recall that we require that $\mathcal{C}^2 = 1$ —zero-energy corner states always appear in Kramers pairs $|0\rangle$ and $\mathcal{T}|0\rangle$, which have opposite parities under \mathcal{C} . Since both states of such a Kramers pair have the same mirror parity $\sigma_{\mathcal{M}}$, we may characterize the corner states with the help of the number $N_{\sigma_{\mathcal{M}}}$ of Kramers pairs of corner states of mirror parity $\sigma_{\mathcal{M}}$. Mirror reflection symmetry forbids the gapping out of Kramers pairs at opposite mirror parity $\sigma_{\mathcal{M}}$, but allows two Kramers pairs at same σ_M to annihilate. As a result, both N_+ and N_- are defined modulo two only, giving rise to a \mathbb{Z}_2^2 topological classification.

A change of lattice termination, e.g., by the addition of topologically nontrivial one-dimensional superconductors on mirror-related edges, adds two Kramers pairs of zero-energy states of opposite mirror parity to the corner, thus reducing the extrinsic \mathbb{Z}_2^2 classification to an intrinsic \mathbb{Z}_2 classification. Without local mirror reflection symmetry at the corner, any two Kramers pairs of Majorana zero modes can gap out, corresponding to a \mathbb{Z}_2 classification.

Class AII \mathcal{M}_+ , (s,t) = (4,0). This class has a topologically trivial bulk phase and does not allow for protected corner modes.

Class CII^{\mathcal{M}_{++}}, (s,t) = (5,0). For Altland-Zirnbauer class CII the chiral operation \mathcal{C} commutes with particle-conjugation \mathcal{P} and time reversal \mathcal{T} , so that a corner hosts Kramers pairs of zero modes at the same parity $\sigma_{\mathcal{C}}$ under the chiral operation \mathcal{C} . Both states in such a Kramers pair have the same mirror parity $\sigma_{\mathcal{M}}$, which allows us to count the number $N_{\sigma_{\mathcal{C}},\sigma_{\mathcal{M}}}$ of Kramers pairs with the corresponding parities $\sigma_{\mathcal{C}}$ and $\sigma_{\mathcal{M}}$. Two Kramers pairs with opposite $\sigma_{\mathcal{C}}$ but the same $\sigma_{\mathcal{M}}$ may be gapped by a local mirror reflection-symmetric perturbation to the Hamiltonian, giving rise to integer topological invariants $N_{++} - N_{-+}$ and $N_{+-} - N_{--}$. This corresponds to a $2\mathbb{Z}^2$ extrinsic topological classification.

A change of lattice termination, e.g., by the addition of topologically nontrivial one-dimensional chains on mirror-related edges, adds two Kramers pairs of zero modes of opposite parity σ_M to the corner. This leaves $N_{++} - N_{-+} - N_{+-} + N_{--}$ as the only integer invariant, corresponding to a $2\mathbb{Z}$ classification.

Without local mirror reflection symmetry at the corner, Kramers pairs corner states are characterized by their parity σ_c only. The difference $N_+ - N_-$ of the number of zero-energy Kramers doublets with the corresponding parities σ_c is an integer topological invariant. If crystals that differ only in lattice termination are considered equivalent, this difference is defined modulo two only, leading to a \mathbb{Z}_2 topological invariant.

Classes $C^{\mathcal{M}_+}$, (s,t) = (6,0), and $CI^{\mathcal{M}_{++}}$, (s,t) = (7,0). These classes have a topologically trivial bulk phase and do not allow for protected corner modes.

Class $\operatorname{AI}^{\mathcal{CM}_{-}}$, (s,t) = (0,1). This class has a topologically trivial bulk phase and does not allow for protected corner modes. This conclusion holds despite the presence of a mirror reflection antisymmetry \mathcal{CM} . Since \mathcal{CM} anticommutes with the time-reversal operation, corner modes can not be simultaneously eigenstates of \mathcal{CM} and of the time-reversal operation \mathcal{T} . Hence corner modes appear as pairs, which can be chosen such that the two states $|\pm\rangle$ in the pair are invariant under \mathcal{T} and $\mathcal{CM}|\pm\rangle = \pm i|\mp\rangle$. Then the local perturbation $|+\rangle\langle -|+|-\rangle\langle +|$ satisfies time-reversal symmetry and mirror reflection antisymmetry and gaps out these two corner states.

Class BDI^{M_{+-}}, (s,t) = (1,1). This class has a topologically trivial bulk phase. To see whether stable corner states may be induced by a suitably chosen lattice termination, we consider adding two topologically nontrivial one-dimensional chains in a symmetric fashion to two symmetry-related crystal edges, as in Fig. 8. The chains have zero-energy end states $|L\rangle$ and $|R\rangle = \mathcal{M}|L\rangle$, which may be chosen to be invariant under time

reversal. Since the mirror reflection operation \mathcal{M} anticommutes with \mathcal{C} , the states $|L\rangle$ and $|R\rangle$ have opposite parity under \mathcal{C} . The Hamiltonian $|L\rangle\langle R| + |R\rangle\langle L|$ is mirror reflection symmetric, satisfies the symmetry constraints of class BDI, and gaps out the states $|L\rangle$ and $|R\rangle$. We conclude that no stable corner states may be induced on top of an otherwise trivial bulk by suitably adapting the lattice termination.

Class $D^{\mathcal{CM}_+}$, (s,t) = (2,1). Particle-hole symmetric (i.e., Majorana) corner states can be counted according to their parity $\sigma_{\mathcal{CM}}$ under the mirror reflection antisymmetry. Since a pair of corner states $|\pm\rangle$ with opposite parity $\sigma_{\mathcal{CM}}$ can be gapped by the local perturbation $i(|+\rangle\langle -|-|-\rangle\langle +|)$, whereas corner states with equal parity $\sigma_{\mathcal{CM}}$ are protected by the mirror reflection antisymmetry, the difference $N_+ - N_-$ of the numbers N_{σ_c} of corner states with parity σ_c is a welldefined topological invariant. This number remains unchanged if one-dimensional topological superconductors are "glued" to mirror-related edges, since this procedure adds a pair of zero-energy states with opposite $\sigma_{\mathcal{CM}}$. We conclude that there is a \mathbb{Z} topological classification.

If the mirror reflection symmetry is broken locally at the corner, any pair of Majorana states can be gapped out by a local perturbation, and one arrives at a \mathbb{Z}_2 topological classification.

Class DIII^{\mathcal{M}_{-+}}, (s,t) = (3,1). Since time-reversal \mathcal{T} anticommutes with C, zero-energy corner states appear as Kramers pairs with opposite parity with respect to the chiral operation C. We denote such a Kramers pair as $|+\rangle$ and $|-\rangle = \mathcal{T}|+\rangle$, where the sign \pm refers to the C eigenvalue. Since mirror reflection \mathcal{M} anticommutes with \mathcal{C} , these states can not be chosen to simultaneously be \mathcal{M} eigenstates. However, multiple Kramers pairs of zero modes can always be organized in such a way that \mathcal{M} acts within a single Kramers pair. Since \mathcal{M} anticommutes with \mathcal{C} and $\mathcal{M}^2 = 1$, one has $\mathcal{M}|\pm\rangle = e^{\pm i\phi}|\pm\rangle$, where we may fix the phases of the basis kets $|\pm\rangle$ such that $\phi = 0$. Whereas a single such Kramers pair is topologically protected, two Kramers pairs $|\pm,1\rangle$ and $|\pm,2\rangle$ can be gapped out by the local perturbation $i(|+,1\rangle\langle -,2|-|-,2\rangle\langle +,1| |+,2\rangle\langle-,1|+|-,1\rangle\langle+,2|\rangle$, which obeys all relevant symmetries. We conclude that the only invariant is the parity of the number of zero-energy Kramers pairs, which gives a \mathbb{Z}_2 topological classification.

Class AII^{CM_-}, (s,t) = (4,1). A corner may host Kramers pairs of zero modes, which may also be chosen to have a welldefined parity under the mirror reflection antisymmetry \mathcal{CM} . Since \mathcal{CM} anticommutes with time-reversal \mathcal{T} , the two states in the Kramers pair have opposite \mathcal{CM} parity. Denoting the two members of a Kramers pair by $|\pm\rangle$, time-reversal symmetry forbids perturbations that have a nonzero matrix element between the states $|+\rangle$ and $|-\rangle$, whereas mirror reflection antisymmetry forbids perturbations that have nonzero matrix elements between $|+\rangle$ and $|+\rangle$ and between $|-\rangle$ and $|-\rangle$. We conclude that a single such Kramers pair is protected by the combination of time-reversal symmetry and mirror reflection antisymmetry. A pair of such Kramers pairs can, however, be gapped out: denoting the states in the two Kramers pairs by $|\pm,1\rangle$ and $|\pm,2\rangle$, such a pair of Kramers pairs is gapped out by the local perturbation $i(|+,1\rangle\langle -,2|-|-,2\rangle\langle +,1| |+,2\rangle\langle-,1|+|-,1\rangle\langle+,2|$). As a result, we find that this class has a \mathbb{Z}_2 topological index. If mirror reflection (anti)symmetry is locally broken at the crystal corner, a Kramers pair can obtain a finite energy and no protected zero-energy corner states exist.

Class $\operatorname{CII}^{\mathcal{M}_{+-}}$, (s,t) = (5,1). This class has a topologically trivial bulk phase and does not admit corner states. To see this, note that a mirror reflection operator with $\mathcal{M}^2 = 1$ represents a Hermitian operator which satisfies all symmetry requirements for this class: it commutes with time-reversal \mathcal{T} and itself, and anticommutes with particle-hole conjugation \mathcal{P} . Hence \mathcal{M} is a valid term in the Hamiltonian, which gaps out any mirror-symmetric configuration of corner states.

Class C^{CM_+} , (s,t) = (6,1). Corner states appear as pairs related by particle-hole conjugation \mathcal{P} . Since the mirror reflection antisymmetry \mathcal{CM} commutes with \mathcal{P} , the two states in the Kramers pair have the same mirror eigenvalue σ_{CM} . Multiple Kramers pairs with the same σ_{CM} can not be gapped out by a mirror reflection-antisymmetric Hamiltonian, but Kramers pairs of opposite parity σ_{CM} may be mutually gapped out by a local mirror reflection-antisymmetric Hamiltonian. (For example, in a representation in which $\mathcal{P} = \sigma_2 K$ and $\mathcal{CM} = \tau_3, \tau_2$ gaps out two pairs of Kramers pairs at opposite \mathcal{CM} parity.) We conclude that the difference $N = N_+ - N_$ between the numbers of Kramers pairs with CM-parity σ_{CM} is a well-defined topological invariant, giving a \mathbb{Z} topological classification. Since Altland-Zirnbauer class C does not allow one-dimensional chains with protected zero-energy end states, this conclusion does not depend on whether freedom of lattice termination plays a role in the topological classification. No corner states can be stabilized in the absence of mirror reflection antisymmetry.

Classes $CI^{\mathcal{M}_{-+}}$, (s,t) = (7,1), and $AI^{\mathcal{M}_{-}}$, (s,t) = (0,2). These classes have a topologically trivial bulk phase and do not allow for protected corner modes.

Class BDI^{M_{--}}, (s,t) = (1,2). This class has a topologically trivial bulk phase. To see whether stable corner states may be induced by a suitably chosen lattice termination, we consider adding two topologically nontrivial one-dimensional chains in a symmetric fashion to two symmetry-related crystal edges, as in Fig. 8. The chains have zero-energy end states $|L\rangle$ and $|\mathbf{R}\rangle = \mathcal{M}|\mathbf{L}\rangle$, which may be chosen to be invariant under time reversal and particle-hole conjugation. Since the mirror reflection operation \mathcal{M} commutes with \mathcal{C} , the states $|L\rangle$ and $|\mathbf{R}\rangle$ have equal parity $\sigma_{\mathcal{C}}$ under \mathcal{C} . Taking symmetric and antisymmetric linear combinations of the states $|L\rangle$ and $|R\rangle$, one obtains a corner state doublet with opposite parity under \mathcal{M} , but equal $\sigma_{\mathcal{C}}$. Multiple doublets of this type with the same $\sigma_{\mathcal{C}}$ cannot be gapped out by a local perturbation, whereas two corner state doublets with opposite $\sigma_{\mathcal{C}}$ can. Hence $N_+ - N_-$ is a valid integer topological invariant, where N_{σ_c} is the number of zero-energy doublets of C-parity σ_{C} .

Class $D^{\mathcal{M}_-}$, (s,t) = (2,2). This class has a topologically trivial bulk phase. No zero-energy corner states can be induced by a suitably chosen lattice termination. To see this, we consider a mirror reflection symmetry \mathcal{M} that squares to one, so that \mathcal{M} is represented by a Hermitian operator. Since \mathcal{M} anticommutes with particle-hole conjugation \mathcal{P} , \mathcal{M} is itself a valid perturbation to the Hamiltonian which gaps out any set of corner states.

Class DIII^{M_{--}}, (s,t) = (3,2). Since $\mathcal{T}^2 = -1$ and \mathcal{T} anticommutes with \mathcal{C} , corner modes consist of Kramers Majorana pairs of opposite parity under the chiral operation \mathcal{C} . Since the product \mathcal{MC} commutes with the time-reversal operation \mathcal{T} and with the chiral operation C, both states in a Kramers pair have the same "mixed parity" $\sigma_{\mathcal{MC}}$ under \mathcal{MC} . Two Kramers pairs of equal mixed parity σ_{MC} can not be gapped out by a mirror-symmetric perturbation, since \mathcal{MC} anticommutes with the Hamiltonian. Two Kramers pairs of opposite mixed parity $\sigma_{\mathcal{MC}}$ can be gapped out by a local perturbation satisfying \mathcal{T} and \mathcal{M} symmetries and \mathcal{C} antisymmetry. (For example, the two Kramers pairs $|\sigma_{\mathcal{MC}}, \sigma_{\mathcal{C}}\rangle$ with $\sigma_{\mathcal{MC}}$ and $\sigma_{\mathcal{C}} = \pm$ and $|\sigma_{\mathcal{MC}}, -\rangle =$ $\mathcal{T}|\sigma_{\mathcal{MC}},+\rangle$, are gapped out by the perturbation $|+,+\rangle\langle-,-|+\rangle$ $|-,-\rangle\langle+,+|-|+,-\rangle\langle-,+|-|-,+\rangle|+,-\rangle$.) Denoting the number of zero-energy Kramers pairs with mixed parity σ_{MC} by $N_{\sigma_{MC}}$, we thus find that $N_+ - N_-$ is a valid integer topological invariant. This invariant can not be changed by changing the lattice termination, since addition of two one-dimensional topological superconductors on mirror-related crystal edges as in Fig. 8 leads to the addition of two Kramers doublets with opposite mixed parities σ_{MC} . If the mirror symmetry is broken locally at the corner, any pair of Majorana Kramers doublets can gap out, and the \mathbb{Z} topological classification is reduced to a \mathbb{Z}_2 classification.

Class AII^{M_-}, (*s*,*t*) = (4,2). The bulk crystalline phase is a strong topological phase, and no stable zero-energy states can be induced by a suitably chosen lattice termination in the trivial bulk phase.

Class CII^{\mathcal{M}_{--}}, (s,t) = (5,2). Corners allow Kramers doublets with equal \mathcal{C} parity $\sigma_{\mathcal{C}}$ but opposite \mathcal{M} parity $\sigma_{\mathcal{M}}$. Two doublets at the same \mathcal{C} -parity $\sigma_{\mathcal{C}}$ can not be gapped out, but two doublets with opposite \mathcal{C} can. (For example, the two Kramers doublets $|\sigma_{\mathcal{C}}, \sigma_{\mathcal{M}}\rangle$ with $\sigma_{\mathcal{C}}$ and $\sigma_{\mathcal{M}} = \pm$ and $|\sigma_{\mathcal{C}}, -\rangle = \mathcal{T}|\sigma_{\mathcal{C},+}\rangle$, are gapped out by the perturbation $|+,+\rangle\langle-,+|+|-,+\rangle\langle+,+|+|-,-\rangle\langle+,-|+|+,-\rangle|-,-\rangle$.) Denoting the number of Kramers pairs with \mathcal{C} -parity $\sigma_{\mathcal{C}}$ by $N_{\sigma_{\mathcal{C}}}$, we thus find that $N_{+} - N_{-}$ is a well-defined integer topological invariant.

A change of lattice termination, e.g., by the addition of topologically nontrivial one-dimensional chains on mirror-related edges, adds two Kramers pairs of zero modes of the same parity σ_c to the corner. Taking symmetric and antisymmetric linear combinations these can be reorganized into two Kramers pairs $|\sigma_c, \pm\rangle$ of the type discussed above. Since changing the lattice termination allows one to change $N_+ - N_-$ by an even number, it is only the modulo two part if this invariant which is determined by the bulk band structure. The above analysis does not change if the mirror reflection symmetry is broken locally at the corner.

Class $C^{\mathcal{M}_{-}}$, (s,t) = (6,2). This class has a topologically trivial bulk phase and does not allow for protected corner modes.

Class CI^{*M*--}, (*s*,*t*) = (7,2). Corner states appear in doublets related by particle-hole conjugation \mathcal{P} . Such doublets have opposite parity under the chiral operation, since \mathcal{P} and the chiral operation \mathcal{C} anticommute for this class. The product \mathcal{MC} commutes with \mathcal{P} and \mathcal{C} , so that both states in a doublet have the same mixed parity $\sigma_{\mathcal{MC}}$ under \mathcal{MC} . Two doublets of equal mixed parity $\sigma_{\mathcal{MC}}$ can not be gapped out by a mirror-symmetric perturbation, since \mathcal{MC} anticommutes with the Hamiltonian. Two doublets of opposite mixed parity $\sigma_{\mathcal{MC}}$ can be gapped out by a local perturbation satisfying \mathcal{M} symmetry and \mathcal{P} and \mathcal{C} antisymmetries. (For example, the two doublets $|\sigma_{\mathcal{MC}}, \sigma_{\mathcal{C}}\rangle$ with $\sigma_{\mathcal{MC}}$ and $\sigma_{\mathcal{C}} = \pm$ and $|\sigma_{\mathcal{MC}},-\rangle = \mathcal{P}|\sigma_{\mathcal{MC}},+\rangle$, are gapped out by the perturbation $|+,+\rangle\langle-,-|+|-,-\rangle\langle+,+|+|+,-\rangle\langle-,+|+|-,+\rangle|+,-\rangle$.) Denoting the number of zero-energy Kramers pairs with mixed parity $\sigma_{\mathcal{MC}}$ by $N_{\sigma_{\mathcal{MC}}}$, we thus find that $N_{+} - N_{-}$ is a valid integer topological invariant. This invariant can not by changed by changing the lattice termination, since the Altland-Zirnbauer class CI does not allow a nontrivial one-dimensional phase with protected end states.

Class $\operatorname{AI}^{\mathcal{CM}_+}$, (s,t) = (0,3). The mirror reflection antisymmetry \mathcal{CM} allows for the protection of corner states at a mirror-symmetric corner. Corner states can be chosen to be real and with well-defined parity $\sigma_{\mathcal{CM}}$ under mirror reflection. Corner states of equal parity can not be gapped out because of the mirror reflection antisymmetry; corner states with opposite parity can be gapped out. Hence $N = N_+ - N_$ is an appropriate topological invariant, with $N_{\sigma_{\mathcal{CM}}}$ the number of corner states with \mathcal{CM} -parity $\sigma_{\mathcal{CM}}$.

Class BDI^{\mathcal{M}_{-+}}, (s,t) = (1,3). This class has a trivial bulk phase. To see whether stable corner states may be induced by a suitably chosen lattice termination, we consider adding two topologically nontrivial one-dimensional chains in a symmetric fashion to two symmetry-related crystal edges, as in Fig. 8. The chains have zero-energy end states $|L\rangle$ and $|R\rangle = \mathcal{M}|L\rangle$, which may be chosen to be invariant under particle-hole conjugation since the mirror reflection operation \mathcal{M} commutes with particle-hole conjugation \mathcal{P} . A pair of zero-energy states $|L,R\rangle$ is protected by the combination of \mathcal{P} antisymmetry and \mathcal{M} symmetry. Two such doublets $|L,R,1\rangle$ and $|L,R,2\rangle$, however, can be gapped out by the local perturbation $i(|L,1)\langle R,2|$ – $|\mathbf{R},2\rangle\langle\mathbf{L},1|-|\mathbf{L},2\rangle\langle\mathbf{R},1|+|\mathbf{R},1\rangle\langle\mathbf{L},2|$), which obeys \mathcal{P} and $\mathcal C$ antisymmetries and $\mathcal M$ symmetry. We conclude that the only invariant is the parity of the number of such zero-energy doublets, which gives a \mathbb{Z}_2 topological classification. If mirror reflection symmetry is broken locally at the corner, the \mathcal{M} induced protection of a single doublet disappears, and even a single doublet of zero-energy corner states can be gapped out.

Class $D^{CM_{-}}$, (s,t) = (2,3). This class is a strong topological phase, which has doublets of chiral Majorana modes at edges. A single chiral Majorana mode is not compatible with the symmetries, since such mode would have to be invariant under \mathcal{P} and \mathcal{CM} , which is not possible since \mathcal{P} and \mathcal{CM} anticommute. Nevertheless, by a suitable choice of lattice termination, a protected pair of Majorana zero modes can be localized at a mirror-symmetric corner in the topologically trivial bulk phase. To see this, we consider adding two one-dimensional superconductors with Majorana end states $|L\rangle$ and $|R\rangle$ to mirror-related crystal edges of an otherwise topologically trivial bulk crystal, as in Fig. 8. The end states $|L,R\rangle$ are chosen invariant under particle-hole conjugation \mathcal{P} . Since CM anticommutes with P we have $|\mathbf{R}\rangle = iCM|\mathbf{L}\rangle$. A zero-energy doublet $|L,R\rangle$ is then protected by the combination of \mathcal{CM} and \mathcal{P} antisymmetries. Two such doublets, however, can be gapped out by a local perturbation, which results in a \mathbb{Z}_2 topological classification.

Class DIII^{\mathcal{M}_{+-}}, (s,t) = (3,3). This class has a trivial bulk phase and cannot host protected corner states. (In a representation in which $\mathcal{M}^2 = 1$ the mirror reflection operation \mathcal{M} is represented by a Hermitian operator, which satisfies \mathcal{P} antisymmetry and \mathcal{T} symmetry and gaps out any set of zero-energy states localized at the corner). Class AII^{CM_+}, (s,t) = (4,3). This class allows mirrorprotected zero-energy Kramers pairs at corners. Since the mirror reflection antisymmetry CM commutes with the timereversal operator T, such Kramers pairs have the same parity σ_{CM} under mirror reflection. Reflection antisymmetry protects zero-energy Kramers pairs with equal parity σ_{CM} , but allows the mutual gapping out of Kramers pairs with opposite σ_{CM} . Hence $N = N_+ - N_-$ is a valid integer topological index for this class, with $N_{\sigma_{CM}}$ the number of zero-energy corner states with CM parity σ_{CM} .

Class $CII^{\mathcal{M}_{-+}}$, (s,t) = (5,3). This class has a topologically trivial bulk phase, and does not allow protected zero-energy states at corners. To see this, we consider the addition of two topologically nontrivial one-dimensional chains in a symmetric fashion to two symmetry-related crystal edges, as in Fig. 8. We denote the doublets at the two chains by $|L\rangle$, $|L'\rangle = \mathcal{P}|L\rangle$, $|R\rangle = \mathcal{M}|L\rangle$ and $|R'\rangle = \mathcal{P}|R\rangle = \mathcal{P}\mathcal{M}|L\rangle$. Since \mathcal{M} anticommutes with \mathcal{C} , doublets at the ends of the left and right chains have opposite parity under the chiral operation \mathcal{C} . These four states can be gapped out by the perturbation $i(|L\rangle\langle R'| - |R'\rangle\langle L| + |R\rangle\langle L'| - |L'\rangle\langle R|)$.

Class C^{CM_-} , (s,t) = (6,3). This class is a strong topological phase, which has chiral modes at edges. No corner modes can be constructed in the trivial bulk phase, because the Altland-Zirnbauer class C is topologically trivial in one dimension.

Class $CI^{\mathcal{M}_{+-}}$, (s,t) = (7,3). This class is topologically trivial and does not allow for protected zero-energy corner states.

APPENDIX C: EDGE-TO-CORNER CORRESPONDENCE FOR TWO-DIMENSIONAL MIRROR-SYMMETRIC CRYSTALS

A nontrivial mirror-symmetric topological crystalline bulk phase implies the existence of protected gapless states on mirror-symmetric edges. If the topological crystalline insulator or superconductor is not in a strong topological phase, these edge states can be gapped out for edges that are not invariant under the mirror operation. In that case, protected zero-energy states remain at mirror-symmetric corners. The main text discusses this scenario in detail for the complex Altland-Zirnbauer classes with unitary mirror symmetries and antisymmetries. In this appendix, we give details for the complex classes with antiunitary mirror symmetries and antisymmetries and for the real Altland-Zirnbauer classes. For completeness, we repeat the discussion of those mirror-symmetric topological phases that were already contained in Ref. [9].

Throughout this appendix we will use x as a coordinate along a mirror-symmetric edge, see Fig. 9(a), or along an edge that is symmetrically deformed from a mirror-symmetric edge, with a mirror-symmetric corner located at x = 0, see Fig. 9(b). Further, v is a constant with the dimension of velocity, and we use σ_j , τ_j , j = 0,1,2,3 to refer to Pauli matrices acting on different spinor degrees of freedom, and $\mathbb{1}_N$ to denote the $N \times N$ unit matrix. Edge Hamiltonians are always given in the simplest possible form, after a suitable basis transformation and after rescaling of energies and coordinates.

PHYSICAL REVIEW B 97, 205135 (2018)

1. Complex Altland-Zirnbauer classes with antiunitary symmetries and antisymmetries

Class $A^{\mathcal{T}^+\mathcal{M}}$, s = 0. Representing $\mathcal{T}\mathcal{M}$ by complex conjugation K, this phase allows chiral edge modes with Hamiltonian $H_{\text{edge}} = -iv\mathbb{1}_N\partial_x$. This is a strong topological phase, which does not allow localized zero-energy states at corners.

Class AIII^{T^+M_+}, s = 1. We represent the chiral operation C using $U_C = \sigma_3$ and the antiunitary mirror reflection operation using $U_{TM} = 1$, so that the bulk Hamiltonian $H(k_x, k_y)$ satisfies the constraints $H(k_x, k_y) = -\sigma_3 H(k_x, k_y)\sigma_3 = H^*(k_x, k_y)$. A nontrivial mirror-symmetric edge is described by the edge Hamiltonian

$$H_{\text{edge}} = -iv\sigma_1\partial_x.$$
 (C1)

This edge allows a unique mass term $m\sigma_2$, which is odd under \mathcal{TM} . The intersection of two mirror-related edges represents a domain wall with respect to such a mass term and hosts a protected zero-energy mode. The chiral parity σ_c of such a corner state depends on the sign of *m* far away from the corner, such that σ_c is negative if m(x) is positive for $x \to \infty$. The \mathbb{Z} (extrinsic) classification of corner states follows from the observation that corner states at equal parity σ_c can not mutually gap out. *Class* $A^{\mathcal{P}^+\mathcal{M}}$, s = 2. We represent the antiunitary mir-

Class $A^{\mathcal{P}^+\mathcal{M}}$, s = 2. We represent the antiunitary mirror antisymmetry $\mathcal{P}\mathcal{M}$ by complex conjugation K, so that $H(k_x, k_y) = -H^*(k_x, -k_y)$. The edge Hamiltonian at a mirror-symmetric edge is

$$H_{\text{edge}} = -iv\sigma_2\partial_x.$$
 (C2)

Upon deforming the edge away symmetrically around a corner at x = 0, two mass terms $m_1(x)\sigma_1 + m_2(x)\sigma_3$ are allowed, with $m_{1,2}(x) = -m_{1,2}(-x)$. Such a Hamiltonian hosts a zero mode symmetrically located around the corner at x = 0. A mirror-symmetry-breaking perturbation near x = 0 can however push this state away from zero energy.

Class A^{T-M} , s = 2. We represent TM by $\sigma_2 K$, where K is complex conjugation. A mirror-symmetric edge can host multiple Kramers pairs of chiral modes, described by the edge Hamiltonian $H_{\text{edge}} = -iv\sigma_0 \mathbb{1}_N \partial_x$. This is a strong topological phase which does not allow for localized states at corners.

2. Real classes

Class BDI^{M_{++}}, (s,t) = (1,0). We use $U_T = 1$, $U_P = \sigma_3$, $U_C = \sigma_3$, and $U_M = \sigma_3 \tau_3$ to represent time-reversal, particlehole conjugation, chiral operation, and mirror reflection. The integer topological invariant N for class BDI^{M_{++}} counts the difference of the number of helical edge states with positive and negative mixed parity σ_{MC} at zero energy. For a minimal mirror-invariant edge with $N \ge 0$, all edge states have the same (positive) mixed parity, so that effectively we may set $U_M = \sigma_3$. With a suitable choice of basis and after rescaling the edge Hamiltonian takes the form

$$H_{\text{edge}} = -i\upsilon\sigma_2 \mathbb{1}_N \partial_x. \tag{C3}$$

The unique mass term $m\sigma_1$, with $m a N \times N$ Hermitian matrix, is odd under reflection. The intersection of two mirror-related edges represents a domain wall with respect to such a mass term and hosts N protected zero-energy modes. The parity σ_c of these modes depends on the sign of the eigenvalues of the matrix m(x) away from the corner at x = 0, such that a positive eigenvalue for $x \to \infty$ corresponds to a corner state with positive $\sigma_{\mathcal{C}}$. This reproduces the \mathbb{Z}^2 (extrinsic) classification of corner states derived in Appendix B.

Class $D^{\mathcal{M}_+}$, (s,t) = (2,0). We choose the unitary matrices $U_{\mathcal{P}} = 1$ and $U_{\mathcal{M}} = \sigma_1$ to represent particle-hole conjugation and mirror reflection. The bulk topological crystalline phase has a \mathbb{Z}_2 classification, for which the nontrivial phase has counterpropagating edge modes at a mirror-symmetric edge described by the edge Hamiltonian $H_{edge} = -iv\sigma_3\partial_x$. This edge Hamiltonian has a unique mass term $m\sigma_2$. The intersection between two mirror-related edges represents a domain wall and hosts a localized zero-energy state. The mirror parity $\sigma_{\mathcal{M}}$ depends on the sign of *m* far away from the corner at x = 0, such that a positive value of *m* for $x \to \infty$ corresponds to a positive mirror parity $\sigma_{\mathcal{M}}$. Since no matrix elements may exist between two corner state with opposite mirror parity $\sigma_{\mathcal{M}}$, this reproduces the \mathbb{Z}_2^2 (extrinsic) classification of corner states derived in Appendix B.

Class DIII^{M_{++}}, (s,t) = (3,0). We set $U_{\mathcal{T}} = \sigma_2$, $U_{\mathcal{P}} = 1$, and $U_{\mathcal{M}} = \sigma_2 \tau_2$. With a suitable choice of basis, a mirror-invariant edge in the nontrivial topological crystalline phase has a pair of counter-propagating Majorana modes with Hamiltonian

$$H_{\text{edge}} = -iv\sigma_3\tau_0\partial_x.$$
 (C4)

The unique mass term $m\sigma_1\tau_2$ is odd under \mathcal{M} . As a result, intersection between two mirror-related edges represents a domain wall and hosts a Kramers pair localized zero-energy states. The mirror parity $\sigma_{\mathcal{M}}$ depends on the sign of *m* far away from the corner at x = 0. The \mathbb{Z}_2^2 (extrinsic) classification of corner states derived in Appendix B follows upon noting that no matrix elements may exist between two corner state with opposite mirror parity $\sigma_{\mathcal{M}}$.

Class CII^{\mathcal{M}_{++}}, (s,t) = (5,0). We set $U_{\mathcal{T}} = \sigma_2$, $\mathcal{U}_P = \sigma_2 \tau_3$, so that $U_{\mathcal{C}} = \tau_3$. The 2Z bulk classification of this symmetry class counts the difference N of "edge quartets" with positive and negative "mixed parity" $\sigma_{\mathcal{C}\mathcal{M}}$. For a minimal edge all edge modes have the same mixed parity, so that effectively \mathcal{M} may be represented by $U_{\mathcal{M}} = \tau_3$. A minimal edge has Hamiltonian

$$H_{\text{edge}} = -iv\partial_x \sigma_0 \tau_2 \mathbb{1}_N. \tag{C5}$$

The unique mass term gapping out such edge modes is $m\tau_1$, with *m* a real symmetric $N \times N$ matrix. This mass term is odd under mirror reflection, ensuring the existence of *N* Kramers pairs of corner states at the intersection between two mirrorrelated edges. Both states in such a Kramers pair have the same parity σ_c , which is determined by the sign of the eigenvalues of *m* far away from the corner at x = 0. This corresponds to the $2\mathbb{Z}^2$ (extrinsic) classification of corner states derived in Sec. B.

Class D^{CM_+} , (s,t) = (2,1). We represent particle-hole conjugation \mathcal{P} by complex conjugation and the mirror antisymmetry $C\mathcal{M}$ by $U_{C\mathcal{M}} = \sigma_3$. We use $N_{L\sigma_{C\mathcal{M}}}$ and $N_{R\sigma_{C\mathcal{M}}}$ to denote the numbers of left-moving and right-moving edge modes with mirror parity $\sigma_{\mathcal{M}}$ at zero energy, respectively. Since edge modes moving in opposite directions and with opposite mirror parity can mutually gap out, the differences $N_{R+} - N_{L-}$ and $N_{R-} - N_{L+}$ are topological invariants, giving a \mathbb{Z}^2 classification of edge states. The sum $N_{R+} - N_{L-} + N_{R-} - N_{L+}$ is a strong topological invariant. For a second-order topological superconductor phase, we are interested in the

case $N_{R+} - N_{L-} + N_{R-} - N_{R+} = 0$, a minimal realization of which has $N_{L-} = N_{R-} = 0$ and $N = N_{R+} = N_{L+}$. With a suitable choice of basis and after rescaling, the corresponding edge Hamiltonian reads

$$H_{\text{edge}} = -i v \tau_3 \mathbb{1}_N \partial_x, \qquad (C6)$$

where τ_3 is a Pauli matrix in the left mover–right mover basis. The unique mass term $m\tau_2$ is odd under the mirror antisymmetry, so that the intersection between two mirror-related edges hosts *N* Majorana corner states. All *N* corner states have the same mirror parity, so that no further classification is possible. This is consistent with the \mathbb{Z} (extrinsic) classification derived in Appendix B.

Class DIII^{M_{-+}}, (s,t) = (3,1). Here we choose the representations $U_{\mathcal{T}} = \sigma_2$ and $U_{\mathcal{P}} = \sigma_1$, so that $U_{\mathcal{C}} = \sigma_3$. Although in the most general case the representation of \mathcal{M} requires the introduction of additional spinor degrees of freedom, the generators for the nontrivial topological phases can be constructed using the simpler representation $U_{\mathcal{M}} = \sigma_1$. The two generators of the \mathbb{Z}_2^2 topological crystalline classification have edge Hamiltonians $H_{\text{edge},1} = -iv\sigma_2\partial_x$ and $H_{\text{edge},2} = -iv\sigma_2\tau_3\partial_x$. The former edge Hamiltonian represents a strong topological phase. The latter edge Hamiltonian has a unique mass term $m\sigma_2\tau_2$, which is odd under mirror reflection. As a result, the intersection of two mirror-related edges hosts a Kramers pair of Majorana zero modes.

Class AII^{CM-}, (s,t) = (4,1). We represent \mathcal{T} by $\sigma_2 K$ and \mathcal{CM} by σ_3 . The two generators of the \mathbb{Z}_2^2 topological crystalline classification have edge Hamiltonians $H_{\text{edge},1} =$ $-iv\sigma_3\partial_x$ and $H_{\text{edge},2} = -iv\tau_2\sigma_0\partial_x$, where x is the coordinate along the mirror-symmetric edge and the Pauli matrix τ_2 acts on a separate spinor degree of freedom. The former edge Hamiltonian $H_{\text{edge},1}$ describes a strong phase in which the edge state is protected by time-reversal symmetry alone and can not be gapped out. The latter Hamiltonian $H_{\text{edge},2}$ has two mass terms $m_1\tau_1\sigma_0 + m_2\tau_3\sigma_0$, which are both odd under mirror reflection. Such a Hamiltonian hosts a zero mode symmetrically located around a mirror-symmetric corner at x = 0. A local perturbation near the corner at x = 0 that breaks the mirror symmetry can move this state away from zero energy.

Class C^{CM_+} , (s,t) = (6,1). We set $U_{\mathcal{P}} = \sigma_2$. This phase allows a strong topological phase with doublets of particlehole conjugated co-propagating chiral edge modes. Pairs of counterpropagating doublets are prevented from mutually gapping out if they have the same parity under CM. Hence, within the relevant subspace, we may represent CM by the identity, $U_{CM} = 1$. The edge Hamiltonian for N such pairs of counterpropagating doublets reads

$$H_{\text{edge}} = -i\upsilon\sigma_1\tau_2\partial_x\mathbb{1}_N,\tag{C7}$$

where τ_2 is a Pauli matrix acting on a different spinor degree of freedom than the σ matrices. Upon deforming the edge away symmetrically around a corner at x = 0, four mass terms $m_1(x)\rho_0\sigma_2 + m_2(x)\rho_0\sigma_3 + m_3(x)\sigma_1\rho_1 + m_4(x)\sigma_1\rho_3$ are allowed under a global reflection symmetry, with $m_j(x) =$ $-m_j(-x)$, j = 1,2,3,4. Such a Hamiltonian hosts *N* doublets of zero modes symmetrically located around the corner at x = 0. Class DIII^{\mathcal{M}_{--}}, (s,t) = (3,2). We choose the representations $U_{\mathcal{T}} = \sigma_2$ and $U_{\mathcal{P}} = \sigma_1$, so that $U_{\mathcal{C}} = \sigma_3$. The \mathbb{Z} bulk topological invariant N is the difference of the numbers of helical edge doublets with positive and negative "mixed parity" $\sigma_{\mathcal{MC}}$. For a "minimal" edge with $N \ge 0$ all modes have the same (positive) mixed parity and we may represent $U_{\mathcal{M}} = \sigma_3$. Only topological crystalline phases with an even number Nof pairs of helical modes can be used for the construction of a second-order topological insulator, since a single helical Majorana mode corresponds to a strong topological phase. With a suitable rescaling and basis choice, an edge with Npairs of helical modes is described by the edge Hamiltonian

$$H_{\text{edge}} = -iv\sigma_1\tau_3 \mathbb{1}_{N/2}\partial_x.$$
 (C8)

This edge Hamiltonian has the unique mass term $m\tau_2\sigma_1$, where m is a real symmetric $N/2 \times N/2$ matrix. The mass term is odd under mirror reflection, ensuring the existence of N/2 Majorana Kramers pairs at a mirror-symmetric corner.

Class AII^{\mathcal{M}_-}, (s,t) = (4,2). We represent time-reversal and mirror symmetry using $U_{\mathcal{T}} = \sigma_2$ and $U_{\mathcal{M}} = \sigma_3$, respectively. The bulk has a \mathbb{Z}_2 topological crystalline classification, the generator of which has edge Hamiltonian $H_{\text{edge}} = -iv\sigma_3\partial_x$, with x a coordinate along a mirror symmetric edge. This is a strong topological phase.

Class CII^{\mathcal{M}_{--}}, (s,t) = (5,2). We choose $U_{\mathcal{T}} = \sigma_2$, $\mathcal{U}_{\rm P} = \sigma_2 \tau_3$, and $U_{\mathcal{M}} = \sigma_3$. With a suitable choice of basis, the nontrivial topological crystalline phase has edge Hamiltonian

$$H_{\text{edge}} = -iv\sigma_1\tau_1\partial_x.$$
 (C9)

The unique mass term $m\sigma_1\tau_2$ for this Hamiltonian is odd under mirror reflection, ensuring the existence of a Kramers pair of zero-energy states at a mirror-symmetric corner. A pair of corner states has a well defined parity σ_c with respect to the chiral operation C, which depends on the asymptotic sign of the mass *m* far away from the corner. Multiple corner doublets with the same σ_c cannot gap out, consistent with the $2\mathbb{Z}$ (extrinsic) classification of corner states derived in Appendix B.

Class $CI^{\mathcal{M}_{--}}$, (s,t) = (7,2). We represent \mathcal{T} by $\sigma_1 K$, \mathcal{P} by $\sigma_2 K$, so that $U_{\mathcal{C}} = \sigma_3$. An edge allows multiple pairs of counterpropagating states with support on orbitals with the same parity under the product \mathcal{MC} , so one may represent \mathcal{M} by $U_{\mathcal{M}} = \sigma_3$ on a minimal edge. With a suitable basis transformation and after rescaling, an edge with N such pairs of counterpropagating modes is described by the edge Hamiltonian

$$H_{\text{edge}} = -i\upsilon\sigma_1\tau_2\partial_x\mathbb{1}_N,\tag{C10}$$

where τ_2 is a Pauli matrix acting on an additional spinor degree of freedom. Upon deforming the edge away symmetrically around a corner at x = 0, three mass terms $m_1(x)\sigma_1\tau_1 + m_2(x)\sigma_2 + m_3(x)\sigma_1\tau_3$ are allowed under a global reflection symmetry, with m_i real symmetric matrices satisfying $m_i(x) = -m_i(-x)$, i = 1,2,3. Such a Hamiltonian hosts 2N zeroenergy Majorana states symmetrically located around the corner at x = 0.

Class AI^{CM_+}, (s,t) = (0,3). We represent \mathcal{T} by complex conjugation *K*. An edge allows multiple pairs of counterpropagating states with support on orbitals with the same mirror parity, so that we may represent the mirror antisymmetry CM

using $U_{CM} = 1$ for a minimal edge. The corresponding edge Hamiltonian reads

$$H_{\text{edge}} = -i v \tau_2 \partial_x \mathbb{1}_N, \qquad (C11)$$

where τ_2 is a Pauli matrix acting on an additional spinor degree of freedom. Upon deforming the edge away symmetrically around a corner at x = 0, two mass terms $m_1(x)\tau_1 + m_2(x)\tau_3$ are allowed under a global reflection symmetry, with m_1 and m_2 real symmetric matrices satisfying $m_1(x) = -m_1(-x)$ and $m_2(x) = -m_2(-x)$. Such a Hamiltonian hosts N zero modes symmetrically located around the corner at x = 0.

Class $D^{CM_{-}}$, (s,t) = (2,3). We choose $U_{\mathcal{P}} = 1$ and $U_{CM} = \sigma_2$. These symmetries allow a chiral edge Hamiltonian $H_{edge} = -iv\sigma_0 \mathbb{1}_N \partial_x$, with x a coordinate along the edge and $\mathbb{1}_N$ the $N \times N$ identity matrix. Such an edge represents a strong topological phase.

Class AII^{CM_+}, (s,t) = (4,3). We represent \mathcal{T} by $\sigma_2 K$. An edge allows multiple pairs of helical modes with support on orbitals with the same $C\mathcal{M}$ parity, so that we may represent $C\mathcal{M}$ using $U_{C\mathcal{M}} = 1$ for a minimal model. An insulator with an odd number of such helical edge modes is a strong topological insulator. With a suitable choice of basis, a "minimal" edge with an even number N of helical modes is described by the edge Hamiltonian

$$H_{\text{edge}} = -iv\sigma_1\tau_0\partial_x \mathbb{1}_N/2, \qquad (C12)$$

where τ_0 the 2 × 2 identity matrix acting an additional spinor degrees of freedom. Upon deforming the edge away symmetrically around a corner at x = 0, two mass terms $m_1(x)\tau_2\sigma_2 + m_2(x)\tau_2\sigma_3$ are allowed under a global reflection symmetry, with m_1 and m_2 real symmetric $N/2 \times N/2$ matrices satisfying $m_1(x) = -m_1(-x)$ and $m_2(x) = -m_2(-x)$. Such a Hamiltonian hosts N/2 Kramers pairs of zero modes symmetrically located around the corner at x = 0.

Class $C^{CM_{-}}$, (s,t) = (6,3). We set $U_{\mathcal{P}} = \sigma_2$ and $U_{CM} = \sigma_3$. An edge allows multiple pairs of chiral modes, described by the edge Hamiltonian $H_{edge} = -iv\sigma_1 \mathbb{1}_N \partial_x$, where x is a coordinate along the edge and $\mathbb{1}_N$ the $N \times N$ identity matrix. This is a strong topological phase.

APPENDIX D: SURFACE-TO-HINGE CORRESPONDENCE WITH TWOFOLD ROTATION SYMMETRY

In this appendix, we give details for the surface-to-hinge correspondence for topological crystalline insulators and superconductors with twofold rotation symmetry or antisymmetry and with mirror symmetry or antisymmetry, starting from a symmetry characterization of the gapless surface states on symmetry-invariant surfaces. The general idea underlying the surface-to-hinge correspondence is the same as for edgeto-corner correspondence with mirror-symmetric edges and corners, see Sec. IV B and Appendix C. The low-energy theory of the surface states is given in terms of one or multiple Dirac cones that are compatible with the nonspatial and spatial symmetries of the corresponding Shiozaki-Sato class [19]. Tilting the surface away from the invariant direction, as in Fig. 11, allows for mass terms which must be odd under twofold rotation or mirror reflection-because otherwise they would be allowed for the symmetry-invariant surface orientation. If the mass term is unique, the intersection of surfaces with opposite sign of the mass constitutes a domain wall, hosting a gapless hinge state. If the mass term is not unique, a mirrorsymmetric hinge will still host a gapless mode, but there is no protection for gapless hinge modes in the rotation-symmetric case.

Throughout this appendix, *x* and *y* are coordinates on a (eventually tilted) rotation-invariant or mirror-symmetric surface, where the mirror reflections sends $x \rightarrow -x$, $\mathbb{1}_N$ is the $N \times N$ unit matrix, and σ_i , τ_i , ρ_i , and μ_i , i = 0,1,2,3, are Pauli matrices acting on different spinor degrees of freedom. We will restrict our discussion to symmetry classes with a nontrivial bulk topological crystalline phase, see Ref. [19] and Tables VI and VII.

1. Complex classes with antiunitary symmetries and antisymmetries

Classes $A^{\mathcal{T}+\mathcal{R}}$, s = 0, and $A^{\mathcal{P}+\mathcal{M}}$, s = 2. We choose $U_{\mathcal{T}\mathcal{R}} = \sigma_1$ and $U_{\mathcal{P}\mathcal{M}} = \sigma_3$ to represent the magnetic point group symmetry $\mathcal{T}\mathcal{R}$ and mirror antisymmetry $\mathcal{P}\mathcal{M}$, respectively. These symmetries can protect a single gapless surface state with a Dirac-like dispersion $H_{\text{surface}} = -iv(\sigma_1\partial_x + \sigma_2\partial_y)$ (with a suitable choice of basis). The unique mass term $m\sigma_3$ is odd under $\mathcal{T}\mathcal{R}$ and $\mathcal{P}\mathcal{M}$. A hinge at the intersection of crystal surfaces with opposite signs of *m* host a gapless hinge mode.

Classes AIII^{$T+R_+$}, s = 1, and AIII^{$T-M_-$}, s = 3. We choose $U_C = \sigma_3$, $U_{TR} = 1$, $U_{TM} = \sigma_2 \tau_3$. The nontrivial phase hosts a pair of Dirac cones with dispersion $H_{surface} = -iv\sigma_1(\tau_1\partial_x + \tau_3\partial_y)$ (with a suitable choice of basis). There are two mass terms that may gap the Dirac cones if the surface is tilted away from the invariant direction, $m_1\sigma_2\tau_0 + m_2\sigma_1\tau_2$, where both m_1 and m_2 must change sign upon shifting to the rotated/mirror-reflected tilt direction. With two mass terms, there is a protected hinge mode at a mirror-symmetric hinge, but not generically in the presence of the twofold rotation symmetry TR.

Classes AIII^{\mathcal{T} - \mathcal{R}_-}, s = 3 and AIII^{\mathcal{T} - \mathcal{M}_+}, s = 5. We use $U_{\mathcal{C}} = \sigma_3$, $U_{\mathcal{T}\mathcal{R}} = \sigma_2$, $U_{\mathcal{T}\mathcal{M}} = \sigma_3 \tau_2$ to represent the operations \mathcal{C} , $\mathcal{T}\mathcal{R}$, and $\mathcal{T}\mathcal{M}$, respectively. The twofold rotation symmetry is compatible with pairs of Dirac cones with dispersion $\alpha - iv\tau_2(\sigma_1\partial_x \pm \sigma_2\partial_y)$, which defines the chirality \pm . The $2\mathbb{Z}$ bulk topological crystalline index for this symmetry class counts the difference $N = N_+ - N_-$ of such Dirac cones with positive and negative chirality. For a "minimal" surface all surface Dirac cones have the same chirality, so that after rescaling and with suitable choice of basis the surface Hamiltonian reads $H_{\text{surface}} = -iv\tau_2(\sigma_1\partial_x + \sigma_2\partial_y)\mathbb{1}_N$. Since such surface states are protected by chiral antisymmetry alone, this represents a strong topological phase.

Classes AIII^{T+R-}, s = 7, and AIII^{T+M+}, s = 1. Like the previous case, this is a strong phase, with gapless surface states on all surfaces. We choose $U_{\mathcal{C}} = \sigma_3$, $U_{\mathcal{TR}} = \sigma_1$ and $U_{\mathcal{M}} = 1$. The integer bulk topological crystalline index counts the difference $N = N_+ - N_-$ of surface Dirac cones with dispersion $\propto -iv(\partial_x \sigma_1 \pm \partial_y \sigma_2)$. For a "minimal" surface all surface Dirac cones have the same chirality, so that after rescaling and with suitable choice of basis the surface Hamiltonian reads $H_{\text{surface}} = -iv(\partial_x \sigma_1 + \partial_y \sigma_2)\mathbb{1}_N$. Such surface states are protected by chiral antisymmetry alone.

2. Real classes

Classes BDI^{\mathcal{R}_{++}}, (s,t) = (1,0), and BDI^{\mathcal{M}_{-+}}, (s,t) = (1,3). We represent time-reversal and particle-hole conjugation using $U_{\mathcal{T}} = \sigma_0$, $U_{\mathcal{P}} = \sigma_3$, $U_{\mathcal{C}} = \sigma_3$, $U_{\mathcal{R}} = \sigma_3\rho_3$, and $U_{\mathcal{M}} = \sigma_2$. A symmetry-invariant surface may host multiple pairs of Dirac cones with dispersion $\propto -iv(\sigma_1\tau_2\partial_x \pm \sigma_2\tau_0\partial_y)$, which defines the "mirror chirality" \pm for class BDI^{\mathcal{M}_{-+}}. The integer invariant *N* counts the number of such pairs of Dirac cones, weighted by the parity under \mathcal{RC} (for class BDI^{\mathcal{R}_{++}}) or by mirror chirality (for class BDI^{\mathcal{M}_{-+}}). A minimal surface with $N \ge 0$ has pairs of Dirac cones of the same mirror chirality or the same \mathcal{RC} parity, so that effectively we may use $U_{\mathcal{R}} = \sigma_3$ to represent \mathcal{R} . The corresponding surface Hamiltonian is

$$H_{\text{surface}} = -iv(\sigma_1\tau_2\partial_x + \sigma_2\tau_0\partial_y)\mathbb{1}_N.$$
(D1)

Two mass terms $m_1\sigma_1\tau_1 + m_2\sigma_1\tau_3$, with m_1 and $m_2 N \times N$ real symmetric matrices, are allowed upon tilting the surface away from the symmetry-invariant orientation. These mass terms are odd under \mathcal{R} and \mathcal{M} . Since there are two such mass terms, there are no protected hinge modes for the rotation-symmetric case. However, there are protected hinge modes at mirror-symmetric hinges in the mirror-symmetric case.

Classes DIII^{\mathcal{R}_{++}}, (s,t) = (3,0), and DIII^{\mathcal{M}_{+-}}, (s,t) = (3,3). We set $U_{\mathcal{T}} = \sigma_2$, $U_{\mathcal{P}} = \sigma_1$, $U_{\mathcal{M}} = \sigma_1 \tau_2$, and $U_{\mathcal{R}} = \tau_3$. Without rotation or mirror symmetry, there are protected surface states with dispersion $-iv(\sigma_1\partial_x \pm \sigma_2\partial_y)$, which defines the chirality \pm . The integer topological invariant N counts the number of such surface Dirac cones, weighted by the chirality. One such Dirac cone is not compatible with \mathcal{R} or \mathcal{M} symmetry on a symmetry-invariant surface, but two Dirac cones with the same chirality are, the dispersion for a pair of Dirac cones being $-iv\tau_1(\sigma_1\partial_x \pm \sigma_2\partial_y)$. Since they have the same chirality, such a pair of Dirac cones is protected by \mathcal{T} and \mathcal{P} alone. A phase with multiple such pairs of Dirac cones is a strong topological phase with gapless surface states for surfaces of arbitrary orientation.

Classes $\text{CII}^{\mathcal{R}_{++}}$, (s,t) = (5,0), and $\text{CII}^{\mathcal{M}_{-+}}$, (s,t) = (5,3). We let time-reversal be represented by $U_T = i\sigma_2$ and particlehole by $U_{\mathcal{P}} = i\sigma_2\tau_3$, so that $U_{\mathcal{C}} = \tau_3$. We further set $U_{\mathcal{M}} =$ τ_3 and $U_{\mathcal{R}} = \tau_3 \rho_3$. A symmetry-invariant surface admits pairs of gapless surface states with Dirac-like dispersion $\propto -i(\sigma_0\tau_2\partial_x\pm\sigma_1\tau_1\partial_y)$, which defines the mirror chirality \pm for class $CII^{\mathcal{M}_{-+}}$. The integer invariant N counts the number of such pairs of Dirac cones, weighted by the parity under \mathcal{RC} (for class $\text{CII}^{\mathcal{R}_{++}}$) or by mirror chirality (for class $\text{CII}^{\mathcal{M}_{-+}}$). A minimal surface with $N \ge 0$ has pairs of Dirac cones of the same mirror chirality or the same \mathcal{RC} parity, so that effectively we may use $U_{\mathcal{R}} = \tau_3$ to represent \mathcal{R} . A single pair of Dirac cones is protected by \mathcal{T} and \mathcal{P} symmetry alone, corresponding to a strong topological phase with gapless surface states on all surfaces. A purely crystalline phase requires an even number N of pairs of surface Dirac cones, so that the corresponding surface Hamiltonian is

$$H_{\text{surface}} = -iv(\tau_1\sigma_1\partial_x + \tau_2\sigma_0\partial_y)\mu_0\mathbb{1}_{N/2}.$$
 (D2)

Such a Hamiltonian admits two mass terms $m_1\tau_1\sigma_2\mu_2 + m_2\tau_1\sigma_3\mu_2$, where m_1 and m_2 are $N/2 \times N/2$ real symmetric matrices, which change sign under mirror reflection and twofold rotation. Since there are two mass terms, the rotation-symmetric class CII^{\mathcal{R}_{++}} does not have protected hinge modes,

whereas the mirror-symmetric class $CII^{\mathcal{M}_{-+}}$ has protected gapless modes at mirror-symmetric hinges.

Classes $\operatorname{CI}^{\mathcal{R}_{++}}$, (s,t) = (7,0), and $\operatorname{CI}^{\mathcal{M}_{+-}}$, (s,t) = (7,3). We set $U_{\mathcal{T}} = \sigma_1$ and $U_{\mathcal{P}} = \sigma_2$, so that $U_{\mathcal{C}} = \sigma_3$. We further set $U_{\mathcal{R}} = \tau_3$ and $U_{\mathcal{M}} = \sigma_1 \tau_3$. A symmetry-invariant surface admits surface states with dispersion $-i\tau_2(\sigma_1\partial_x \pm \sigma_2\partial_y)$, where \pm defines the chirality. The integer invariant counts the number of such pairs of surface Dirac cones, weighted by chirality. Since such pairs of surface Dirac cones do not rely on crystalline symmetries for their protection this is a strong phase, which has gapless surface states on surfaces of arbitrary orientation.

Classes $D^{C\mathcal{R}_+}$, (s,t) = (2,2), and $D^{\mathcal{M}_+}$, (s,t) = (2,1). We set $U_{\mathcal{P}} = 1$, $U_{C\mathcal{R}} = \tau_3$, and $U_{\mathcal{M}} = \sigma_3$. A symmetry-invariant surface admits surface states with dispersion $\alpha - i(\sigma_1 \partial_x \pm \sigma_3 \partial_y)$, which defines the mirror chirality \pm (for class $D^{\mathcal{M}_+}$). This class has an integer topological invariant N, which counts the differences of the number of Dirac cones with positive and negative $C\mathcal{R}$ parity at zero energy or mirror chirality, as appropriate. On a minimal surface with $N \ge 0$ all surface Dirac cones have the same mirror chirality or $C\mathcal{R}$ parity, so that we may effectively represent $C\mathcal{R}$ by $U_{C\mathcal{R}} = 1$. The corresponding surface Hamiltonian reads

$$H_{\text{surface}} = -iv(\sigma_1\partial_x + \sigma_3\partial_y)\mathbb{1}_N. \tag{D3}$$

Such a surface admits a unique mass term $\sigma_2 m$, with *m* an $N \times N$ real symmetric matrix, which changes sign under mirror reflection or under the rotation antisymmetry. Correspondingly, a mirror-symmetric hinge admits gapless modes. With twofold rotation antisymmetry, gapless hinge modes are guaranteed to exist if *N* is odd.

Classes $\text{DIII}^{\mathcal{R}_{-+}}$, (s,t) = (3,1), and $\text{DIII}^{\mathcal{M}_{++}}$, (s,t) = (3,0).— We set $U_{\mathcal{T}} = \sigma_2$ and $U_{\mathcal{P}} = \sigma_1$, so that $U_{\mathcal{C}} = \sigma_3$, $U_{\mathcal{R}} = \sigma_1 \tau_3$, $U_{\mathcal{M}} = \tau_3$. The crystalline bulk phase has a \mathbb{Z}_2 topological classification, for which the nontrivial phase has a surface state with Hamiltonian

$$H_{\text{surface}} = -iv(\sigma_1\tau_1\partial_x + \sigma_2\tau_0\partial_y) \tag{D4}$$

at a symmetry-invariant surface. There is a unique mass term $m\sigma_1\tau_2$, which is odd under twofold rotation and under mirror reflection. We conclude that the conditions for the existence of gapless hinge modes are met.

Classes AII^{CR-}, (s,t) = (4,1) and AII^{M_+}, (s,t) = (4,0). For a minimal model we choose $U_T = \sigma_2$, $U_{CR} = \sigma_1$, and $U_M = \tau_3$. The crystalline bulk phase has a \mathbb{Z}_2 topological classification, for which the nontrivial phase has a surface state with Hamiltonian

$$H_{\text{surface}} = -iv\sigma_1(\tau_1\partial_x + \tau_3\partial_y). \tag{D5}$$

The model admits a unique mass term $m\sigma_1\tau_2$, which changes sign under the twofold rotation antisymmetry operation and under mirror reflection. Correspondingly, this model admits a helical gapless hinge mode.

Classes C^{CR_+} , (s,t) = (6,1) and $C^{\mathcal{M}_+}$, (s,t) = (6,0). We set $U_{\mathcal{P}} = \sigma_2$, $U_{CR} = \rho_3$, and $U_{\mathcal{M}} = \tau_2 \sigma_3$. The surface admits pairs of surface states with a dispersion $-iv\tau_2(\sigma_1\partial_x \pm \sigma_3\partial_y)$, which defines the mirror chirality (for class $C^{\mathcal{M}_+}$). The integer topological invariant N for class C^{CR_+} counts the difference of the number of surface Dirac cones with CR eigenvalue 1 and -1 on a symmetry-invariant surface, and we may use $U_{CR} = 1$ to represent CR on a minimal surface with $N \ge 0$. With mirror symmetry, N counts the number of pairs of surface Dirac cones weighted by mirror chirality. In both cases, a minimal surface with $N \ge 0$ has Hamiltonian

$$H_{\text{surface}} = -i v \tau_2 (\sigma_1 \partial_x + \sigma_3 \partial_y) \mathbb{1}_N.$$
 (D6)

Such a surface has a unique mass term $m\tau_2\sigma_2$, with *m* a real symmetric $N \times N$ matrix which is odd under CR and M. Correspondingly, this mirror-symmetric model admits helical gapless hinge modes at a mirror-symmetric hinge for all *N*, whereas the rotation-antisymmetric model has gapless hinge modes if *N* is odd.

Classes DIII^{\mathcal{R}_{--}}, (s,t) = (3,2) and DIII^{\mathcal{M}_{-+}}, (s,t) = (3,1). We set $U_{\mathcal{T}} = \sigma_2$, $U_{\mathcal{P}} = \sigma_1$, $U_{\mathcal{C}} = \sigma_3$, $U_{\mathcal{R}} = \sigma_3 \tau_3$, and $U_{\mathcal{M}} =$ σ_1 . These classes admit surface states with Dirac dispersion $-iv(\sigma_2\partial_x \pm \sigma_1\partial_y)$, which defines the chirality \pm . Such a surface state is compatible with \mathcal{R} and \mathcal{M} symmetries, but protected by chiral antisymmetry C alone. The corresponding strong integer index counts their number, weighted by chirality. A pair of surface states of opposite chirality, with dispersion $-iv(\sigma_2\rho_3\partial_x\pm\sigma_1\rho_0\partial_y)$, where the sign \pm defines the mirror chirality for class $DIII^{\mathcal{M}_{-+}}$, is protected by rotation or mirror symmetry. The associated integer topological index N counts the number of such pairs of surface Dirac cones, weighted by \mathcal{RC} parity (for class DIII^{\mathcal{R}_{--}}) or by mirror chirality (for class $DIII^{\mathcal{M}_{-+}}$). This allows one to effectively set $U_{\mathcal{R}} = \sigma_3$ for a minimal surface with $N \ge 0$. The corresponding surface Hamiltonian reads

$$H_{\text{surface}} = -iv(\sigma_2\rho_3\partial_x + \sigma_1\rho_0\partial_y)\mathbb{1}_N.$$
(D7)

The surface Hamiltonian admits a unique mass term $m\sigma_2\rho_2$, with *m* a real symmetric $N \times N$ matrix, which changes sign under the twofold rotation antisymmetry operation and under mirror reflection. Correspondingly, this mirror-symmetric model admits helical gapless hinge modes at a mirror-symmetric hinge for all *N*, whereas the rotation-antisymmetric model has gapless hinge modes if *N* is odd.

Classes AII^{\mathcal{R}_-}, (s,t) = (4,2), and AII^{$\mathcal{C}\mathcal{M}_-$}, (s,t) = (4,1)We set $U_T = \sigma_2$, $U_R = \sigma_3$, and $U_{C\mathcal{M}} = \sigma_1$. These classes have a \mathbb{Z}_2^2 classification, with purely crystalline part \mathbb{Z}_2 . A generator for the strong phase has a surface state with Dirac dispersion $-iv(\sigma_1\partial_x + \sigma_2\partial_y)$, which is protected by time-reversal symmetry alone. The generator for the purely crystalline topological phase has a pair of surface Dirac cones with surface Hamiltonian

$$H_{\text{surface}} = -iv(\sigma_1\tau_0\partial_x + \sigma_2\tau_3\partial_y). \tag{D8}$$

This surface Hamiltonian has a unique mass term $m\sigma_2\tau_2$, which is odd under \mathcal{R} or \mathcal{M} . We conclude that these classes admits a protected hinge mode.

Classes $\operatorname{CII}^{\overline{\mathcal{R}}_{--}}$, (s,t) = (5,2) and $\operatorname{CII}^{\mathcal{M}_{+-}}$, (s,t) = (5,1). We set $U_{\mathcal{T}} = \sigma_2$, $U_{\mathcal{P}} = \sigma_2 \tau_3$, $U_{\mathcal{C}} = \tau_3$, $U_{\mathcal{R}} = \sigma_3$ and $U_{\mathcal{M}} = \sigma_2 \tau_2$. These classes have a \mathbb{Z}_2^2 classification, with purely crystalline part \mathbb{Z}_2 . On a symmetry-invariant surface, the generator for the strong phase has a pair of surface Dirac cones with dispersion $-i v \tau_1 (\sigma_2 \partial_x + \sigma_1 \partial_y)$, which is compatible with \mathcal{R} and \mathcal{M} symmetries, but does not rely on those symmetry for its protection. The nontrivial purely crystalline phase has two pairs of surface Dirac cones with Hamiltonian

$$H_{\text{surface}} = -iv\tau_1(\sigma_1\rho_0\partial_x + \sigma_2\rho_3\partial_y). \tag{D9}$$

This surface Hamiltonian admits two mass terms $m_1\sigma_2\tau_1\rho_2 + m_2\sigma_1\tau_2\rho_1$, which is odd under \mathcal{R} or \mathcal{M} . We conclude that class CII^{\mathcal{M}_{+-}} admits a protected hinge mode along mirror-symmetric hinges, whereas class CII^{\mathcal{R}_{--}} does not allow protected hinge modes.

Classes $CI^{\mathcal{R}_{--}}$, (s,t) = (7,2), and $CI^{\mathcal{M}_{-+}}$, (s,t) = (7,1). We choose $U_{\mathcal{T}} = \sigma_1$, $U_{\mathcal{P}} = \sigma_2$, $U_{\mathcal{C}} = \sigma_3$, $U_{\mathcal{R}} = \sigma_3 \rho_3$, $U_{\mathcal{M}} =$ $\sigma_2 \tau_2$. These classes admit pairs of surface states with dispersion $-iv\tau_2(\sigma_1\partial_x\pm\sigma_2\partial_y)$, which defines the chirality \pm . Such a surface state is compatible with \mathcal{R} and \mathcal{M} symmetries, but protected by chiral antisymmetry C alone. The corresponding strong integer index counts their number, weighted by chirality. Two pairs of surface states of opposite chirality, with dispersion $-iv\tau_2(\sigma_1\mu_3\partial_x\pm\sigma_2\mu_0\partial_y)$, where the sign \pm defines the mirror chirality for class $CI^{\mathcal{M}_{-+}}$, are protected by rotation or mirror symmetry. The associated integer topological index N counts the number of such pairs of surface Dirac cones, weighted by \mathcal{RC} parity (for class $CI^{\mathcal{R}_{--}}$) or by mirror chirality (for class CI^{\mathcal{M}_{-+}}). This allows one to effectively set $U_{\mathcal{R}} = \sigma_3$ for a minimal surface with $N \ge 0$. The corresponding surface Hamiltonian reads

$$H_{\text{surface}} = -iv\tau_2(\sigma_1\mu_3\partial_x + \sigma_2\mu_0\partial_y)\mathbb{1}_N.$$
(D10)

The surface Hamiltonian admits four mass terms $m_1\sigma_1\tau_2\mu_2 + m_2\sigma_2\tau_1\mu_1 + m_3\sigma_2\tau_3\mu_1 + m_4\sigma_1\tau_0\mu_1$, with m_1, m_2, m_3 , and m_4 real symmetric $N \times N$ matrices which change sign under the twofold rotation antisymmetry operation and under mirror reflection. Correspondingly, this mirror-symmetric model admits helical gapless hinge modes at a mirror-symmetric hinge for all N, but the rotation-symmetric model has no protected hinge states.

Classes AI^{CR_+} , (s,t) = (0,3), and AI^{M_-} , (s,t) = (0,2). We choose $U_T = 1$, $U_{CR} = \rho_3$, and $U_M = \sigma_2 \tau_3$ to represent time reversal, twofold rotation antisymmetry, and mirror reflection symmetry, respectively. A symmetry-invariant surface admits pairs of surface states with a dispersion $-iv\sigma_2(\tau_1\partial_x \pm \tau_3\partial_y)$, which defines the mirror chirality (for class AI^{M_-}). The integer topological invariant N counts the number of such pairs of surface Dirac cones, weighted by CR parity or by mirror chirality, as appropriate. On a minimal surface with $N \ge 0$ we

may use $U_{CR} = 1$ to represent CR. The corresponding surface Hamiltonian reads

$$H_{\text{surface}} = -i v \sigma_2 (\tau_1 \partial_x + \tau_3 \partial_y) \mathbb{1}_N.$$
 (D11)

Such a surface has three mass terms $m_1\sigma_1\tau_1 + m_2\sigma_2\tau_2 + m_3\sigma_3\tau_0$, with m_1, m_2 , and m_3 real symmetric $N \times N$ matrices. Correspondingly, this mirror-symmetric model admits helical gapless hinge modes at a mirror-symmetric hinge for all N, but the rotation-antisymmetric model has no protected hinge states.

Classes AII^{CR+}, (s,t) = (4,3) and AII^{M-}, (s,t) = (4,2). We set $U_{\mathcal{T}} = \sigma_2$, $U_{C\mathcal{R}} = \tau_3$, and $U_{\mathcal{M}} = \sigma_2$. This phase allows surface Dirac cones on symmetry-invariant surfaces with dispersion $-iv(\sigma_1\partial_x \pm \sigma_2\partial_y)$, which defines the mirror chirality for class AII^{M-}. The integer invariant N counts the number of such surface Dirac cones, weighted by $C\mathcal{R}$ parity or mirror chirality, as appropriate. Odd values of N correspond to strong phases, which have gapless surface states irrespective of the surface orientation. For even N, one has a purely crystalline phase. For a minimal model with $N \ge 0$, one may effectively use $U_{\mathcal{R}} = 1$ to represent twofold rotation. The corresponding surface Hamiltonian is

$$H_{\text{surface}} = -iv\rho_0(\sigma_1\partial_x + \sigma_2\partial_y)\mathbb{1}_{N/2}.$$
 (D12)

There is a unique mass term $m\sigma_3\rho_2$, with *m* an $N/2 \times N/2$ matrix, which is odd under $C\mathcal{R}$ or \mathcal{M} . Correspondingly, a mirror-symmetric hinge has N/2 protected helical modes, whereas there are protected hinge modes in the presence of twofold rotation antisymmetry if N/2 is odd.

Classes CII^{\mathcal{R}_{-+}}, (s,t) = (5,3), and CII^{\mathcal{M}_{--}}, (s,t) = (5,2). We set $U_{\mathcal{T}} = \sigma_2$, $U_{\mathcal{P}} = \sigma_2 \tau_3$, $U_{\mathcal{C}} = \tau_3$, $U_{\mathcal{R}} = \sigma_3 \tau_1$, and $U_{\mathcal{M}} = \sigma_1$. These classes have a \mathbb{Z}_2 classification, for which the nontrivial phase has a pair of Dirac cones with dispersion $-i\tau_1(\sigma_1\partial_x + \sigma_2\partial_y)$ on a symmetry-invariant surface. Such a pair of Dirac cones is protected by time-reversal symmetry and particle-hole antisymmetry alone, so that this is a strong topological phase, which has gapless modes on all surfaces.

Classes $C^{C\mathcal{R}_-}$, (s,t) = (6,3), and $C^{\mathcal{M}_-}$, (s,t) = (6,2). We choose $U_{\mathcal{P}} = \tau_2$, $U_{C\mathcal{R}} = \tau_3$, and $U_{\mathcal{M}} = \tau_3\sigma_3$. These classes have a \mathbb{Z}_2 classification, for which the nontrivial phase has a pair of Dirac cones with dispersion $-i\tau_0(\sigma_1\partial_x + \sigma_3\partial_y)$ on a symmetry-invariant surface. Such a surface admits a unique mass term $m\sigma_2\tau_0$, which is odd under $C\mathcal{R}$ and \mathcal{M} . We conclude that the conditions for gapless hinge modes on a mirror-symmetric hinge or with rotation-symmetric crystal termination at surfaces are met.

- [1] M. Z. Hasan and C. L. Kane, Rev. Mod. Phys. 82, 3045 (2010).
- [2] B. A. Bernevig and T. L. Hughes, *Topological Insulators and Topological Superconductors* (Princeton University Press, Princeton, New Jersey, 2013).
- [3] X.-L. Qi and S.-C. Zhang, Rev. Mod. Phys. 83, 1057 (2011).
- [4] F. Schindler, A. M. Cook, M. G. Vergniory, Z. Wang, S. S. P. Parkin, B. A. Bernevig, and T. Neupert, arXiv:1708.03636.
- [5] W. A. Benalcazar, J. C. Y. Teo, and T. L. Hughes, Phys. Rev. B 89, 224503 (2014).
- [6] W. A. Benalcazar, B. A. Bernevig, and T. L. Hughes, Science 357, 61 (2017).
- [7] W. A. Benalcazar, B. A. Bernevig, and T. L. Hughes, Phys. Rev. B 96, 245115 (2017).
- [8] Y. Peng, Y. Bao, and F. von Oppen, Phys. Rev. B 95, 235143 (2017).
- [9] J. Langbehn, Y. Peng, L. Trifunovic, F. von Oppen, and P. W. Brouwer, Phys. Rev. Lett. 119, 246401 (2017).
- [10] M. Sitte, A. Rosch, E. Altman, and L. Fritz, Phys. Rev. Lett. 108, 126807 (2012).

- [11] F. Zhang, C. L. Kane, and E. J. Mele, Phys. Rev. Lett. 110, 046404 (2013).
- [12] G. E. Volovik, JETP Lett. 91, 201 (2010).
- [13] Z. Song, Z. Fang, and C. Fang, Phys. Rev. Lett. 119, 246402 (2017).
- [14] C. Fang and L. Fu, arXiv:1709.01929.
- [15] A. P. Schnyder, S. Ryu, A. Furusaki, and A. W. W. Ludwig, Phys. Rev. B 78, 195125 (2008).
- [16] A. P. Schnyder, S. Ryu, A. Furusaki, and A. W. W. Ludwig, AIP Conf. Proc. **1134**, 10 (2009).
- [17] A. Kitaev, AIP Conf. Proc. 1134, 22 (2009).
- [18] A. Altland and M. R. Zirnbauer, Phys. Rev. B 55, 1142 (1997).
- [19] K. Shiozaki and M. Sato, Phys. Rev. B 90, 165114 (2014).
- [20] C.-K. Chiu, H. Yao, and S. Ryu, Phys. Rev. B 88, 075142 (2013).
- [21] T. Morimoto and A. Furusaki, Phys. Rev. B 88, 125129 (2013).
- [22] L. Trifunovic and P. W. Brouwer, Phys. Rev. B 96, 195109 (2017).
- [23] Y.-M. Lu and D.-H. Lee, arXiv:1403.5558v1.
- [24] K. Shiozaki, M. Sato, and K. Gomi, Phys. Rev. B 93, 195413 (2016).
- [25] C. Fang, M. J. Gilbert, and B. A. Bernevig, Phys. Rev. B 86, 115112 (2012).
- [26] C. Fang, M. J. Gilbert, and B. A. Bernevig, Phys. Rev. B 87, 035119 (2013).
- [27] R.-J. Slager, A. Mesaros, V. Juricic, and J. Zaanen, Nat. Phys. 9, 98 (2013).
- [28] P. Jadaun, D. Xiao, Q. Niu, and S. K. Banerjee, Phys. Rev. B 88, 085110 (2013).
- [29] X.-J. Liu, J. J. He, and K. T. Law, Phys. Rev. B 90, 235141 (2014).
- [30] A. Alexandradinata, C. Fang, M. J. Gilbert, and B. A. Bernevig, Phys. Rev. Lett. 113, 116403 (2014).
- [31] X.-Y. Dong and C.-X. Liu, Phys. Rev. B 93, 045429 (2016).
- [32] J. Kruthoff, J. de Boer, J. van Wezel, C. L. Kane, and R.-J. Slager, Phys. Rev. X 7, 041069 (2017).
- [33] H. C. Po, A. Vishwanath, and H. Watanabe, Nat. Commun. 8, 50 (2017).
- [34] B. Bradlyn, L. Elcoro, J. Cano, M. G. Vergniory, Z. Wang, C. Felser, M. I. Aroyo, and B. A. Bernevig, Nature (London) 547, 298 (2017).

- [35] K. Shiozaki, M. Sato, and K. Gomi, Phys. Rev. B 95, 235425 (2017).
- [36] E. Khalaf, H. C. Po, A. Vishwanath, and H. Watanabe, arXiv:1711.11589.
- [37] J. C. Y. Teo and C. L. Kane, Phys. Rev. B 82, 115120 (2010).
- [38] C.-K. Chiu, J. C. Y. Teo, A. P. Schnyder, and S. Ryu, Rev. Mod. Phys. 88, 035005 (2016).
- [39] M. Stone, C.-K. Chiu, and A. Roy, J. Phys. A: Math. Theor. 44, 045001 (2011).
- [40] X.-G. Wen, Phys. Rev. B 85, 085103 (2012).
- [41] G. Abramovici and P. Kalugin, Int. J. Geom. Methods Mod. Phys. 9, 1250023 (2012).
- [42] R. Kennedy and M. R. Zirnbauer, Commun. Math. Phys. 342, 909 (2016).
- [43] I. C. Fulga, F. Hassler, and A. R. Akhmerov, Phys. Rev. B 85, 165409 (2012).
- [44] C. W. Groth, M. Wimmer, A. R. Akhmerov, and X. Waintal, New J. Phys. 16, 063065 (2014).
- [45] J. C. Y. Teo, L. Fu, and C. L. Kane, Phys. Rev. B 78, 045426 (2008).
- [46] A. M. Turner, Y. Zhang, R. S. K. Mong, and A. Vishwanath, Phys. Rev. B 85, 165120 (2012).
- [47] M. Ezawa, Phys. Rev. Lett. 120, 026801 (2018).
- [48] M. Ezawa, arXiv:1801.00437.
- [49] Y. Xu, R. Xue, and S. Wan, arXiv:1711.09202.
- [50] A. Lau, J. van den Brink, and C. Ortix, Phys. Rev. B 94, 165164 (2016).
- [51] G. van Miert, C. Ortix, and C. Morais Smith, 2D Materials 4, 015023 (2017).
- [52] H. Shapourian, Y. Wang, and S. Ryu, Phys. Rev. B 97, 094508 (2018).
- [53] F. Schindler, Z. Wang, M. G. Vergniory, A. M. Cook, A. Murani, S. Sengupta, A. Y. Kasumov, R. Deblock, S. Jeon, I. Drozdov, H. Bouchiat, S. Guéron, A. Yazdani, B. A. Bernevig, and T. Neupert, arXiv:1802.02585 [cond-mat.mtrl-sci].
- [54] S. Imhof, C. Berger, F. Bayer, J. Brehm, L. Molenkamp, T. Kiessling, F. Schindler, C. H. Lee, M. Greiter, T. Neupert, and R. Thomale, arXiv:1708.03647.
- [55] C. W. Peterson, W. A. Benalcazar, T. L. Hughes, and G. Bahl, Nature 555, 346 (2018).
- [56] M. Serra-Garcia, V. Peri, R. Süsstrunk, O. R. Bilal, T. Larsen, L. G. Villanueva, and S. D. Huber, Nature 555, 342 (2018).