# Quantitative analytical theory for disordered nodal points

Björn Sbierski, Kevin A. Madsen, Piet W. Brouwer, and Christoph Karrasch

Dahlem Center for Complex Quantum Systems and Institut für Theoretische Physik, Freie Universität Berlin, D-14195 Berlin, Germany

(Received 27 April 2017; published 11 August 2017)

Disorder effects are especially pronounced around nodal points in linearly dispersing band structures as present in graphene or Weyl semimetals. Despite the enormous experimental and numerical progress, even a simple quantity like the average density of states cannot be assessed quantitatively by analytical means. We demonstrate how this important problem can be solved employing the functional renormalization group method, and, for the two-dimensional case, we demonstrate excellent agreement with reference data from numerical simulations based on tight-binding models. In three dimensions our analytic results also improve drastically on existing approaches.

DOI: 10.1103/PhysRevB.96.064203

### I. INTRODUCTION

Two-dimensional graphene [1] and three-dimensional Weyl materials [2] are important examples of Dirac-type semimetals. Their electronic structure features a nodal degeneracy point where two linearly dispersing Bloch bands meet. Due to the vanishing density of states (DOS), disorder effects can be expected to be particularly pronounced in these materials and have been actively studied (for reviews, see Refs. [3,4]). Despite all this effort on the disorder problem for nodal points, analytical results, even for a quantity as simple as the DOS, are at best qualitatively correct but fail widely in their quantitative predictions, even for weak disorder. This is surprising insofar as exact answers can be obtained with ease from numerical simulations of noninteracting lattice Hamiltonians. The scope of this work is to show how tremendous progress on this long-standing problem can be achieved by employing a variant of the functional renormalization group (fRG).

We consider the minimal continuum model of a single disordered node in d = 2 and 3 dimensions,

$$H_d = H_{0,d} + U_d, \tag{1}$$

where  $H_{0,2} = \hbar v(\sigma_x k_x + \sigma_y k_y)$  is a d = 2 Dirac Hamiltonian and  $H_{0,3} = \hbar v(\sigma_x k_x + \sigma_y k_y + \sigma_z k_z)$  is a d = 3 Weyl Hamiltonian written with the standard Pauli matrices  $\sigma_{i=x,y,z}$ . The disorder potential  $U_d(\mathbf{r})$ , taken to be proportional to the unit matrix, is commonly assumed to have Gaussian correlations and zero mean. Explicitly, we assume a smooth form of the correlator

$$\mathcal{K}_d(\mathbf{r} - \mathbf{r}') = \langle U_d(\mathbf{r}) U_d(\mathbf{r}') \rangle = K \frac{(\hbar v)^2}{(2\pi)^{d/2} \xi^2} e^{-|\mathbf{r} - \mathbf{r}'|^2/2\xi^2}, \quad (2)$$

where  $\langle \cdots \rangle$  denotes the disorder average. As  $H_{0,d}$  is lacking any scale, the disorder correlation length  $\xi$  serves as the fundamental scale in the problem. The dimensionless parameter *K* measures the disorder strength. In the Brillouin zone of real materials, nodal points usually come in pairs. This is enforced by symmetry (graphene) or topology (Weyl). However, these pairs can have a sizable *k*-space separation  $\Delta k$ . If  $\xi \Delta k \gg 1$ the intranode scattering dominates over internode scattering and the model (1) is a reasonable low-energy approximation for realistic materials.

While Eq. (1) with the correlator (2) has the advantage that it can be easily approximated in tight-binding models if  $\xi \gg a$ 

(*a* being the lattice scale), another common choice for  $\mathcal{K}_d$  more convenient for analytical calculations is the white noise limit  $\xi \to 0$ ,

$$\mathcal{K}_d^{\text{GWN}}(\mathbf{r}) = K(\hbar v)^2 \xi^{d-2} \delta(\mathbf{r}), \tag{3}$$

along with the prescription that  $1/\xi$  serves as an ultraviolet cutoff for the clean dispersion  $H_{0,d}$ . We use the white noise approximation to make contact with known results.

The bulk DOS can be calculated as

$$\nu(E) = -\frac{1}{\pi} \operatorname{ImTr} \int_{\mathbf{k}} G_{\mathbf{k}}^{R}(E), \qquad (4)$$

where  $\int_{\mathbf{k}} = (2\pi)^{-d} \int d\mathbf{k}$  and  $G_{\mathbf{k}}^{R}(E)$  is the retarded (matrixvalued) Green function. For the clean Hamiltonian  $H_{0,d}$ , one has  $v_{0,d}(E) = |E|^{d-1}/(2\pi)^{d-1}(\hbar v)^d$ , vanishing at the degeneracy point. If disorder is thought of as a local chemical potential creating carriers from conduction or valence bands, a finite  $v_d(E=0)$  can be expected (since disorder is a selfaveraging quantity, we omit  $\langle \cdots \rangle$ ). In the following, we distinguish between "numerical" approaches based on explicit generation of a large number of random disorder realizations  $U_d(\mathbf{r})$  in Eq. (1) and "analytical" methods starting from Eq. (2). While the former are well established, up to now there has been no known analytical method that could reproduce numerical results with reasonable accuracy, not even for small K.

The scope of this work is to show how this long-standing problem can be solved by a variant of the fRG which allows one to rewrite the disorder problem as an—in principle, infinite—hierarchy of coupled self-consistency equations for vertex functions. We apply this technique to calculate the DOS  $v_d(E = 0)$  and find that even a simple truncation of the above hierarchy yields results in very good quantitative agreement with numerically exact data obtained from the kernel polynomial method at much higher computational costs. We acknowledge an earlier study by Katanin [5] with similar objectives but a different variant of the fRG. However, our results go significantly beyond those of Ref. [5], where only d = 2 was investigated without comparison to numerically exact results.

#### **II. EXACT NUMERICAL DOS**

To gauge the quality of analytical approaches discussed in the remaining sections, let us start by obtaining numerically exact DOS data for the Dirac and Weyl systems with smooth disorder, described by Eqs. (1) and (2). We apply the kernel polynomial method (KPM) [6], a numerically efficient tool to approximate the DOS of large lattice Hamiltonians H represented as sparse matrices. The DOS v(E) as a function of energy E is expanded in Chebyshev polynomials and the expansion coefficients  $\mu^{(n)}$  are expressed as a trace over a polynomial in H. Using recursion properties of Chebyshev polynomials, the  $\mu^{(n)}$  can be efficiently computed (up to order N) involving only sparse matrix-vector products and a statistical evaluation of the trace.

The clean nodal Hamiltonian  $H_{0,d}$  is approximated as the low-energy theory of the following tight-binding models on a square/cubic lattice (with constant *a*, size  $L^d$ )

$$H_{0,d}^{\rm L} = \frac{\hbar v}{a} \begin{cases} \sigma_x \cos ak_x + \sigma_y \cos ak_y & (d=2), \\ \sigma_x \sin ak_x + \sigma_y \sin ak_y - \sigma_z \cos ak_z & (d=3), \end{cases}$$
(5)

which feature four and eight nodal points for d = 2 and d = 3, respectively, with minimal mutual distance  $\Delta k = \frac{\pi}{a}$ . We apply periodic boundary conditions and add a correlated disorder potential as in Eq. (2). If our disordered lattice model faithfully emulates the continuum Hamiltonian (1), the DOS at zero energy must be of the scaling form  $v_d(E=0) =$  $(\hbar v)^{-1}\xi^{1-d} f(K)$ , with f(K) being a dimensionless function. We have checked that the KPM data based on the lattice Hamiltonian (5) fulfills this scaling condition once  $\xi \gg a$  so that (i) the smooth disorder correlations are well represented on the discrete lattice, (ii) the disorder-induced energy scale is well below the scale of order  $\hbar v/a$ , where  $H_{0,d}^{L}$  deviates from  $H_{0,d}$ , and (iii) the internode scattering rate is sufficiently suppressed compared to the intranode rate (the factor is  $\exp[-(\Delta k)^2 \xi^2/2]$ ). Moreover, we require  $L \gg \xi$  to suppress finite-size effects. Thus, the KPM data (normalized to a single node) shown as dots in Fig. 1 (d = 2) and Fig. 2 (d = 3) can be regarded as the exact zero energy DOS of the continuum model (1). Simulation parameters are given in the figure captions. Despite the abundant literature on similar numerical studies for the DOS of disordered two-dimensional Dirac (see Refs. [7–10]) and three-dimensional Weyl systems (see Refs. [11–13]), we are not aware of existing high-precision data obtained for a smooth disorder correlator and with the required scaling properties fulfilled.

## III. DISORDERED d = 2 DIRAC NODE

We proceed by discussing existing analytical approaches to the disorder problem in the d = 2 Dirac case. The self-consistent Born approximation (SCBA) determines the disorder-induced self-energy  $\Sigma \equiv G^{-1} - G_0^{-1}$  (where  $G_0$ is the Green function of the clean system) according to diagram (i) in Fig. 3 [14–16]. The corresponding selfconsistent equation can be solved in closed form for the white noise correlator (3) and yields a disorder-induced scale  $\Gamma = \frac{\hbar v}{\xi} e^{-2\pi/K}$  (for  $K \leq 1$ ) exponentially small in Kappearing in the imaginary self-energy  $\Sigma = \pm i\Gamma$  and a DOS  $v_2(E = 0)\hbar v\xi \propto e^{-2\pi/K}/K$  [15]. In Fig. 1 (bottom panel), this result (dashed line) compares well to the DOS obtained from the SCBA with the smooth disorder correlator (2) (blue line).

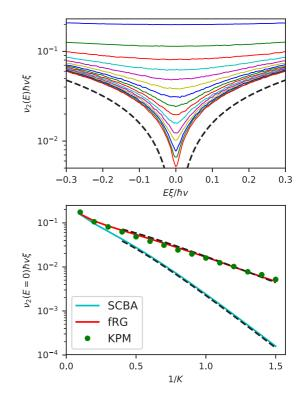


FIG. 1. Top: Density of states  $v_2$  for a two-dimensional disordered Dirac node as a function of energy *E* as calculated by the KPM for various disorder strengths *K* (for values of *K* cf. bottom panel). The dashed line denotes the analytic result for the clean case. Bottom: The zero energy density of states  $v_2(E = 0)$  from KPM (dots) compared to the self-consistent Born approximation (SCBA) (blue line) and the fRG (red line). The parameters for the simulation are  $\xi = 3a$  (except for the two largest *K*, where  $\xi = 4a$ ), linear system size  $L = 2000\xi$ , 20 random vectors for calculating the trace, and an expansion order of up to 15 000 moments. The data represent an average over 20 disorder realizations and are normalized to a single node. The dashed lines denote fits to the white noise forms of the density of states from the SCBA and the RG as discussed in the main text.

However, comparing to the exact KPM-DOS in Fig. 1 (dots), we find that albeit the exponential form is correctly predicted by the SCBA, the slope (prefactor in the exponent) is roughly a factor of 2 off.

The failure of the SCBA can be attributed to interference corrections from multiple disorder scattering events [17]; see Fig. 3, diagrams (ii.a) and (ii.b), for the lowest-order corrections. While unimportant in ordinary metals (where  $1/k_F l \ll 1$ , with  $k_F$  being the Fermi wave vector and l the mean free path serving as a small parameter), for Dirac materials these diagrams provide corrections of order ln [ $\hbar v/\xi \Gamma$ ]. Accordingly, their contribution vanishes for strong disorder where the SCBA becomes reliable (cf. Fig. 1).

To go beyond the SCBA, Refs. [15,17] used the supersymmetry method. Alternatively, the replica trick [18] can be employed: It takes a disorder average over *R* copies (replicas) of the original problem seeing the same disorder potential. The resulting action  $S = S_{d,0} + S_{d,\text{dis}}$  is translational invariant but contains, besides the free part  $S_{d,0} =$  $\sum_{\alpha=1}^{R} \int_{\omega} \int_{\mathbf{k}} \sum_{\sigma,\sigma'} \bar{\psi}^{\alpha}_{\omega \mathbf{k}\sigma'}(i\omega - H_{0,d})_{\sigma'\sigma} \psi^{\alpha}_{\omega \mathbf{k}\sigma}$ , an attractive

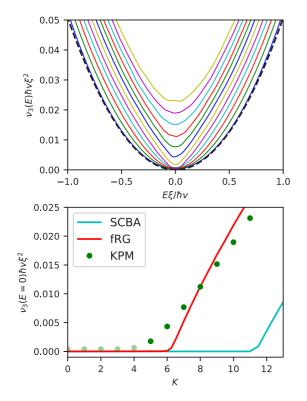


FIG. 2. Top: Density of states  $v_3$  for a three-dimensional disordered Weyl node as a function of energy *E* as calculated by the KPM for disorder strengths K = 0, 1, 2, ..., 11 (bottom to top). The dashed line denotes the analytic result for the clean case. Bottom: The zero energy density of states  $v_3(E = 0)$  from the KPM (dots) compared to the SCBA (blue line) and the fRG (red line). The parameters for the simulation are  $\xi = 4a$ , linear system size  $L = 180\xi$ , 20 random vectors for calculating the trace, and an expansion order of up to 2000 moments. The data represent an average over 40 disorder realizations and are normalized to a single node. The semitransparent data points for  $K \leq 4$  suffer from finite-*L* effects and overestimate the true bulk DOS.

interreplica interaction which is elastic (i.e., without frequency transfer):

$$S_{d,\text{dis}} = \sum_{\alpha,\beta=1}^{\kappa} \int_{\omega_1,\omega_2} \int_{\mathbf{k}'_1,\mathbf{k}_1,\mathbf{k}'_2,\mathbf{k}_2} 2\pi \,\delta_{\mathbf{k}'_1-\mathbf{k}_1+\mathbf{k}'_2-\mathbf{k}_2} \\ \times \frac{-\mathcal{K}_d(\mathbf{k}'_1-\mathbf{k}_1)}{2} \sum_{\sigma,\sigma'} \bar{\psi}^{\alpha}_{\omega_1\mathbf{k}'_1\sigma} \psi^{\alpha}_{\omega_1\mathbf{k}_1\sigma} \bar{\psi}^{\beta}_{\omega_2\mathbf{k}'_2\sigma'} \psi^{\beta}_{\omega_2\mathbf{k}_2\sigma'}.$$
(6)

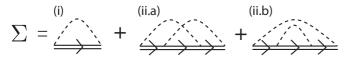


FIG. 3. Diagrammatic representation of the self-consistency equation (8) for the disorder-induced self-energy  $\Sigma$  as obtained from the  $\mathcal{O}(K^2)$  truncation of the fRG. Diagram (i) is the first-order term equivalent to SCBA while diagrams (ii.a) and (ii.b) are of second order in *K*. Dashed lines denote disorder correlators and double lines self-energy-dressed Green functions.

Assuming the white noise correlator (3) that comes with the UV cutoff  $1/\xi$  in *k*-space, this action is susceptible to a Wilsonian momentum-shell RG analysis [15,17,19]. Successively integrating out high-energy modes down to  $\lambda^{-1}/\xi$  ( $\lambda \ge 1$ ) perturbatively, the action can be approximately mapped to itself with rescaled momenta, fields, and coupling constants. If the velocity is kept constant, the two-loop RG equation for the flowing disorder strength  $\tilde{K}(\lambda)$  reads [19]

$$d\tilde{K}/d\ln\lambda = \tilde{K}^2/\pi + \tilde{K}^3/(2\pi^2).$$
<sup>(7)</sup>

Starting with the initial condition  $\tilde{K}(1) = K$  the flow is to strong coupling where the perturbation theory leading to Eq. (7) breaks down. To find the energy scale  $\Gamma$  where this happens (and below which the DOS is presumably constant), let us assert  $\tilde{K}(\hbar v/\Gamma\xi) \sim 1$ , which, in the limit of  $K \ll 1$ , leads to  $\Gamma \propto \frac{\hbar v}{\xi} \sqrt{\frac{1}{K}} e^{-\pi/K}$  [19] correcting for the factor of 2 in the exponent as found from the SCBA. The DOS at the nodal point is expected to be governed by this emergent energy scale,  $v_2(E = 0)\hbar v\xi \propto \Gamma$ , in agreement with the KPM results in Fig. 1.

The Wilsonian RG calculation gave the correct exponential scale governing the disorder problem. However, it is not quantitative in the sense that numerical estimates for, say, the DOS could be obtained in the strong-coupling limit. We now show how the fRG method overcomes the difficulties mentioned above and use it to obtain quantitative results for the disorder-induced DOS at the nodal point without any fitting parameters.

#### **IV. FRG APPROACH**

The fRG [20] introduces a flow parameter  $\Lambda$  in the bare propagator and rewrites the many-body problem in a hierarchy of coupled flow equations for vertex functions with respect to  $\Lambda$ . The flow parameter is chosen such that for  $\Lambda = \infty$ the vertex functions are known exactly and for  $\Lambda = 0$  the original problem is retained. We relegate a detailed discussion of technicalities to the Appendix and only highlight the most important points and modifications related to use of the fRG with the replicated action.

To actually calculate expectation values and vertex functions from the replicated action, the replica limit  $\langle O \rangle =$  $\lim_{R \to 0} \frac{1}{R} \sum_{\alpha=1}^{R} \langle \mathcal{O}(\bar{\psi}^{\alpha}, \psi^{\alpha}) \rangle_{\psi} \text{ is required, where } \langle \mathcal{O}(\bar{\psi}, \psi) \rangle_{\psi} =$  $\int D(\bar{\psi},\psi)\mathcal{O}(\bar{\psi},\psi)e^{-S[\bar{\psi},\psi]}$  stands for the standard functional average over a polynomial of fields  $\mathcal{O}(\bar{\psi}, \psi)$  [18]. In a perturbative expansion (which is also at the heart of the fRG flow equations), only diagrams without closed fermion loops have a finite contribution in the replica limit. This also means that mixing of replica indices in the relevant diagrams is avoided. One can also show that the elastic nature of the interaction vertex derived from Eq. (6) is maintained along the flow. As a consequence, on the right-hand side (rhs) of the flow equations the frequency integral as required for inelastic (true) interactions is absent. Thus introducing  $\Lambda$  via a Matsubara frequency cutoff scheme results in a Dirac  $\delta$  function on the rhs which allows for a direct integration of the corresponding flow equations and results in a self-consistent hierarchy of equations for the vertices. So far no approximations have been made. To proceed, we truncate the hierarchy to order  $K^2$ . This is a pragmatic choice, which still goes beyond all diagrammatic schemes previously applied to disordered Dirac materials explicitly. Subsequently, we eliminate the interaction vertex in favor of the self-energy. The remaining self-consistency equation reads

$$\Sigma(\mathbf{k}) = K(\hbar v)^2 \int_{\mathbf{q}} G(\mathbf{q}) e^{-\frac{1}{2}\xi^2 |\mathbf{q}-\mathbf{k}|^2} + K^2(\hbar v)^4 \int_{\mathbf{q},\mathbf{p}} e^{-\frac{1}{2}\xi^2 (|\mathbf{k}-\mathbf{p}|^2 + |\mathbf{q}-\mathbf{p}|^2)} \times G(\mathbf{p}) \cdot G(\mathbf{q}) \cdot [G(\mathbf{k}+\mathbf{q}-\mathbf{p}) + G(\mathbf{p})]$$
(8)

and is displayed in Fig. 3 diagrammatically: The term of order K represents the SCBA approximation, cf. diagram (i), the two second-order terms are shown in diagrams (ii.a) and (ii.b), respectively. Although these diagrams would also appear in perturbation theory, the fRG approach (i) rigorously justifies the use of the self-energy dressed propagators and (ii) indicates how we could consistently go beyond order  $K^2$  by allowing feedback for the vertex self-consistency equation.

To solve Eq. (8), we parametrize the self-energy using polar (d = 2) or spherical (d = 3) coordinates and proceed by iteration. We compute the DOS from Eq. (4). Further details are given in the Appendix. In the d = 2 Dirac case, the resulting DOS (red line) shows excellent agreement with the numerically exact KPM data and justifies the used order  $K^2$  truncation *a posteriori*, well capable of capturing the exponential scale derived from Eq. (7).

On the pragmatic side, let us note that our fRG method also has advantages over the KPM method besides being analytic. For example, in Fig. 1, the KPM data for  $v_2(E)$  shows a dip around E = 0 that can only be resolved for small K if the system size L and expansion order N are taken to be large. In comparison, the solution of Eq. (8) requires only a small fraction of computational effort.

#### V. DISORDERED d = 3 WEYL NODE

We now turn to the disorder-induced DOS for a d = 3 Weyl node. Here, weak disorder is irrelevant so that the DOS is maintained at zero. Only for  $K > K_c$ , disorder induces a finite DOS [see Fig. 2 for the KPM data (dots)]. These qualitative features were correctly predicted by the SCBA (Fig. 2, blue line, see Refs. [21–24]) and by the momentum-shell RG treatment (see Refs. [25,26]). From the KPM, we find  $K_c^{\text{KPM}} = 4 \pm 0.5$  (the precision is limited by finite-size effects) while  $K_c^{\text{SCBA}} \simeq 11$  (blue line) is off by more than a factor of 2. The one-loop RG result  $K_c^{\text{RG}_1} = \pi^2 \simeq 10$  can be improved with respect to the KPM value by adding two-loop corrections  $K_c^{\text{RG}_2} = \pi^2/2 \simeq 5$ . However, quantitative predictions for the DOS in the strong-disorder phase cannot be obtained with the RG approach.

When compared to the d = 2 case, the additional challenge for the fRG approach in the Weyl case is that the interesting disorder strengths  $K \gtrsim K_c$  are not numerically small. Thus we assume that our  $\mathcal{O}(K^2)$  truncation of the fRG equations might cause a sizable error. Surprisingly, the fRG results (Fig. 2, red line) yield  $K_c^{fRG} \simeq 6$  and predict the available exact DOS for K > 7 within an error of a few percent. On the one hand, we expect that the remaining numerical error of the fRG method could be systematically reduced by considering the fRG flow of the interaction vertex, which we leave for future research. On the other hand, this might not improve the accuracy for  $K \simeq K_c$  where rare region effects, which lie beyond any order of perturbation theory, are expected to dominate the DOS [27–30]. However, it is known that their influence can be suppressed by choosing a different disorder model [31].

### **VI. CONCLUSION**

We applied the fRG to treat the disorder problem at nodal points in two and three dimensions. From the resulting hierarchy of self-consistency equations, we calculate the bulk DOS and show that it is superior in accuracy to any other existing analytical approach. Suprisingly, for two dimensions, a truncation of the self-consistency equation at second order of *K* is sufficient, while in three dimensions the accuracy could probably be increased with increasing order. We leave this suggestion for future work, along with the calculation of other experimentally relevant transport properties from the fRG. More complicated disorder models, in particular vector disorder in two dimensions and its characteristic v(E) behavior or scattering between multiple nodal points, as present in realistic materials, could also be studied in the future.

#### ACKNOWLEDGMENTS

We thank Pavel Ostrovsky and Voker Meden for useful discussions. Numerical computations were done on the HPC cluster of Fachbereich Physik at FU Berlin. Financial support was granted by the Deutsche Forschungsgemeinschaft through the Emmy Noether program (Grant No. KA 3360/2-1) and the CRC/Transregio 183 (Project A02).

# APPENDIX: fRG WITH REPLICATED ACTION AND SOLUTION OF THE SELF-CONSISTENCY EQUATION

fRG flow equations and vertex structure for the replica interaction. The fRG flow equations for the self-energy  $\Sigma$  and the interaction vertex  $\Gamma$  have the forms [20]

$$\partial_{\Lambda} \Sigma_{\Lambda}(1';1) = -\int_{2,2'} [\dot{G}_{\Lambda}]_{2,2'} \Gamma_{\Lambda}(1',2';1,2)$$
(A1)

and, in three-particle vertex truncation,

$$\begin{aligned} \partial_{\Lambda} \Gamma_{\Lambda}(1',2';1,2) \\ &= \int_{3,3',4,4'} \Gamma_{\Lambda}(1',2';3,4) ([G_{\Lambda}]_{3,3'}[\dot{G}_{\Lambda}]_{4,4'}) \Gamma_{\Lambda}(3',4';1,2) \\ &+ \Gamma_{\Lambda}(1',4';3,2) ([G_{\Lambda}]_{3,3'}[\dot{G}_{\Lambda}]_{4,4'} + [G_{\Lambda}]_{4,4'}[\dot{G}_{\Lambda}]_{3,3'}) \\ &\times \Gamma_{\Lambda}(2',3';4,1) - \Gamma_{\Lambda}(1',4';3,1) ([G_{\Lambda}]_{3,3'}[\dot{G}_{\Lambda}]_{4,4'} \\ &+ [G_{\Lambda}]_{4,4'}[\dot{G}_{\Lambda}]_{3,3'}) \Gamma_{\Lambda}(2',3';4,2), \end{aligned}$$
(A2)

where  $\dot{G}_{\Lambda} = G_{\Lambda}(\partial_{\Lambda}[G_{0,\Lambda}^{-1}])G_{\Lambda}$  is the single-scale propagator and the multi-index  $\{\alpha_{1}i\omega_{1}\mathbf{k}_{1}\sigma_{1}\} \equiv 1$  includes the relevant single-particle indices: replica index, Matsubara frequency, momentum, and spin, respectively. We also use the notation  $1_{\alpha_{j}} \equiv \{\alpha_{j}i\omega_{1}\mathbf{k}_{1}\sigma_{1}\}$  and  $1_{\alpha_{j}i\omega_{k}} \equiv \{\alpha_{j}i\omega_{k}\mathbf{k}_{1}\sigma_{1}\}$  at our convenience and also abbreviate integrals and sums on the rhs as  $\int_{1} \equiv \sum_{\alpha_{1}} \frac{1}{2\pi} \int d\omega_{1} \frac{1}{(2\pi)^{d}} \int d\mathbf{k}_{1} \sum_{\sigma_{1}}$ .

#### QUANTITATIVE ANALYTICAL THEORY FOR DISORDERED ...

Starting from the inter-replica interaction  $S_{dis}$ , Eq. (6) in the main text, we find the bare vertex by antisymmetrization:

$$\Gamma_{\infty}(1',2';1,2) = 2\pi \,\delta_{i\omega_{1}'-i\omega_{1}} \delta_{\alpha_{1}',\alpha_{1}} \, 2\pi \,\delta_{i\omega_{2}'-i\omega_{2}} \delta_{\alpha_{2}',\alpha_{2}} \, A_{\infty}(\mathbf{k}_{1}'\sigma_{1}',\mathbf{k}_{2}'\sigma_{2}';\mathbf{k}_{1}\sigma_{1},\mathbf{k}_{2}\sigma_{2}) - 2\pi \,\delta_{i\omega_{2}'-i\omega_{1}} \delta_{\alpha_{2}',\alpha_{1}} \, 2\pi \,\delta_{i\omega_{1}'-i\omega_{2}} \delta_{\alpha_{1}',\alpha_{2}} \, A_{\infty}(\mathbf{k}_{1}'\sigma_{1}',\mathbf{k}_{2}'\sigma_{2}';\mathbf{k}_{2}\sigma_{2},\mathbf{k}_{1}\sigma_{1}),$$
(A3)

where we define

$$A_{\infty}(\mathbf{k}_{1}'\sigma_{1}',\mathbf{k}_{2}'\sigma_{2}';\mathbf{k}_{1}\sigma_{1},\mathbf{k}_{2}\sigma_{2}) \equiv -2\pi\,\delta_{\mathbf{k}_{1}'+\mathbf{k}_{2}'-\mathbf{k}_{1}-\mathbf{k}_{2}}\,K(\hbar\nu)^{2}e^{-\frac{1}{2}\xi^{2}|\mathbf{k}_{1}'-\mathbf{k}_{1}|^{2}}\delta_{\sigma_{1}'\sigma_{1}}\delta_{\sigma_{2}'\sigma_{2}},\tag{A4}$$

which is symmetric under the simultaneous exchange  $\mathbf{k}'_1 \sigma'_1 \leftrightarrow \mathbf{k}'_2 \sigma'_2$  and  $\mathbf{k}_1 \sigma_1 \leftrightarrow \mathbf{k}_2 \sigma_2$ .

It is easy to see from the vertex flow equation (A2) that the locking of the replica and frequency indices, as present in the bare vertex (A3), is preserved in the flow (since the Green functions are frequency diagonal and replica diagonal). This means the flowing vertex is always of the form  $\Gamma_{\Lambda}(1'_{\alpha_1i\omega_1}, 2'_{\alpha_2i\omega_2}; 1_{\alpha_1i\omega_1}, 2_{\alpha_2i\omega_2})$  or  $\Gamma_{\Lambda}(1'_{\alpha_1i\omega_1}, 2'_{\alpha_2i\omega_2}; 1_{\alpha_2i\omega_2}, 2_{\alpha_1i\omega_1})$ . Hence, in analogy to the bare vertex, we can write

$$\Gamma_{\Lambda} \left( 1_{\alpha_{1}' i \omega_{1}'}^{\prime}, 2_{\alpha_{2}' i \omega_{2}'}^{\prime}; \mathbf{1}_{\alpha_{1} i \omega_{1}}, 2_{\alpha_{2} i \omega_{2}} \right) = 2\pi \delta_{i \omega_{1}' - i \omega_{1}} 2\pi \delta_{i \omega_{2}' - i \omega_{2}} \delta_{\alpha_{1}', \alpha_{1}} \delta_{\alpha_{2}', \alpha_{2}} A_{\Lambda}^{\alpha_{1}' i \omega_{1}', \alpha_{2}' i \omega_{2}'} (\mathbf{k}_{1}' \sigma_{1}', \mathbf{k}_{2}' \sigma_{2}'; \mathbf{k}_{1} \sigma_{1}, \mathbf{k}_{2} \sigma_{2}) - 2\pi \delta_{i \omega_{2}' - i \omega_{1}} 2\pi \delta_{i \omega_{1}' - i \omega_{2}} \delta_{\alpha_{2}', \alpha_{1}} \delta_{\alpha_{1}', \alpha_{2}} A_{\Lambda}^{\alpha_{1}' i \omega_{1}', \alpha_{2}' i \omega_{2}'} (\mathbf{k}_{1}' \sigma_{1}', \mathbf{k}_{2}' \sigma_{2}'; \mathbf{k}_{2} \sigma_{2}, \mathbf{k}_{1} \sigma_{1}),$$
(A5)

with  $A_{\Lambda}^{\alpha'_1 i \omega'_1, \alpha'_2 i \omega'_2}(\mathbf{k}'_1 \sigma'_1, \mathbf{k}'_2 \sigma'_2; \mathbf{k}_1 \sigma_1, \mathbf{k}_2 \sigma_2)$  being symmetric under the simultaneous exchange  $\alpha'_1 i \omega'_1 \leftrightarrow \alpha'_2 i \omega'_2$  as well as  $\mathbf{k}'_1 \sigma'_1 \leftrightarrow \mathbf{k}'_2 \sigma'_2$  and  $\mathbf{k}_1 \sigma_1 \leftrightarrow \mathbf{k}_2 \sigma_2$  like  $A_{\infty}$ .

Next, we need to leave out all terms on the rhs of Eqs. (A1) and (A2) where the sums  $\sum_{\alpha_3,\alpha_4}$  on the rhs provide an extra factor of R as these vanish in the replica limit,  $\lim_{R\to 0} \frac{1}{R} \sum_{\alpha=1}^{R} \langle \mathcal{O}(\bar{\psi}^{\alpha}, \psi^{\alpha}) \rangle_{\psi} \propto \lim_{R\to 0} \frac{1}{R} \sum_{\alpha=1}^{R} R \propto \lim_{R\to 0} R = 0$ . Note that fixing  $1_{\alpha_2 i \omega_2}, 2_{\alpha_1 i \omega_1}$  in the first line of Eq. (A2) we can associate  $\alpha_1$  with the replica index from multi-index 3 or 4, in the second line we have no such choice, and the third line is always  $\propto R$  and vanishes. If we were to draw diagrams to represent Eq. (A2), the replica limit condition would be the equivalent of leaving out diagrams with internal fermion loops. We find

$$\begin{aligned} \partial_{\Lambda}\Gamma_{\Lambda}\left(1_{\alpha_{1}i\omega_{1}}^{\prime},2_{\alpha_{2}i\omega_{2}}^{\prime};1_{\alpha_{1}i\omega_{1}},2_{\alpha_{2}i\omega_{2}}^{\prime}\right) \\ &= \int_{3,3^{\prime},4,4^{\prime}}\Gamma_{\Lambda}(1_{\alpha_{1}i\omega_{1}}^{\prime},2_{\alpha_{2}i\omega_{2}}^{\prime};3_{\alpha_{1}i\omega_{1}},4_{\alpha_{2}i\omega_{2}}^{\prime})([G_{\Lambda}(\alpha_{1}i\omega_{1})]_{3,3^{\prime}}[\dot{G}_{\Lambda}(\alpha_{2}i\omega_{2})]_{4,4^{\prime}} + \dot{G} \leftrightarrow G)\Gamma_{\Lambda}\left(3_{\alpha_{1}i\omega_{1}}^{\prime},4_{\alpha_{2}i\omega_{2}}^{\prime};1_{\alpha_{1}i\omega_{1}},2_{\alpha_{2}i\omega_{2}}^{\prime}\right) \\ &+ \Gamma_{\Lambda}\left(1_{\alpha_{1}i\omega_{1}}^{\prime},4_{\alpha_{2}i\omega_{2}}^{\prime};3_{\alpha_{1}i\omega_{1}},2_{\alpha_{2}i\omega_{2}}^{\prime}\right)([G_{\Lambda}(\alpha_{1}i\omega_{1})]_{3,3^{\prime}}[\dot{G}_{\Lambda}(\alpha_{2}i\omega_{2})]_{4,4^{\prime}} + \dot{G} \leftrightarrow G)\Gamma_{\Lambda}\left(3_{\alpha_{1}i\omega_{1}}^{\prime},2_{\alpha_{2}i\omega_{2}}^{\prime};1_{\alpha_{1}i\omega_{1}},4_{\alpha_{2}i\omega_{2}}^{\prime}\right). \end{aligned}$$

*Self-energy and vertex flow.* Eventually, for the DOS we are interested in the Green function which involves the self-energy. Employing the replica-frequency locking of the vertex for the self-energy flow equation (A1), we find

$$\partial_{\Lambda} \Sigma_{\Lambda}(\alpha_1 i \omega_1 \mathbf{k}_1)_{\sigma'_1, \sigma_1} = -\int_{22' \alpha_2, i \omega_2} [\dot{G}_{\Lambda}(\alpha_2 i \omega_2)]_{2, 2'} \Gamma_{\Lambda}(1'_{\alpha_1 i \omega_1}, 2'_{\alpha_2 i \omega_2}; 1_{\alpha_1 i \omega_1}, 2_{\alpha_2 i \omega_2}).$$

Applying Eq. (A5), we find that only the second part avoids the replica sum leading to  $\propto R$ . The Green function locks *all* frequencies and replica indices appearing on the rhs of the self-energy flow equation:

$$\partial_{\Lambda} \Sigma_{\Lambda} (\alpha i \omega \mathbf{k}_1)_{\sigma_1', \sigma_1} = \sum_{\sigma_2, \sigma_2'} \int_{\mathbf{k}_2} [\dot{G}_{\Lambda} (\alpha i \omega \mathbf{k}_2)]_{\sigma_2, \sigma_2'} A_{\Lambda}^{\alpha i \omega, \alpha i \omega} (\mathbf{k}_1 \sigma_1', \mathbf{k}_2 \sigma_2'; \mathbf{k}_2 \sigma_2, \mathbf{k}_1 \sigma_1).$$
(A7)

In Eq. (A7), the function A only appears with equal replica and frequency indices. We insert this structure in Eq. (A6) and obtain

$$\partial_{\Lambda} A^{\alpha i \omega, \alpha i \omega}_{\Lambda} (\mathbf{k}'_{1} \sigma'_{1}, \mathbf{k}'_{2} \sigma'_{2}; \mathbf{k}_{1} \sigma_{1}, \mathbf{k}_{2} \sigma_{2}) = \int_{\mathbf{k}_{3}, \mathbf{k}_{4}} \sum_{\sigma'_{3} \sigma_{3}, \sigma'_{4} \sigma_{4}} A^{\alpha i \omega, \alpha i \omega}_{\Lambda} (\mathbf{k}'_{1} \sigma'_{1}, \mathbf{k}'_{2} \sigma'_{2}; \mathbf{k}_{3} \sigma_{3}, \mathbf{k}_{4} \sigma_{4}) ([G_{\Lambda}(\alpha i \omega \mathbf{k}_{3})]_{\sigma_{3}, \sigma'_{3}} [\dot{G}_{\Lambda}(\alpha i \omega \mathbf{k}_{4})]_{\sigma_{4}, \sigma'_{4}} + \dot{G} \leftrightarrow G) A^{\alpha i \omega, \alpha i \omega}_{\Lambda} (\mathbf{k}_{3} \sigma'_{3}, \mathbf{k}_{4} \sigma'_{4}; \mathbf{k}_{1} \sigma_{1}, \mathbf{k}_{2} \sigma_{2})$$
$$+ A^{\alpha i \omega, \alpha i \omega}_{\Lambda} (\mathbf{k}'_{1} \sigma'_{1}, \mathbf{k}_{4} \sigma'_{4}; \mathbf{k}_{3} \sigma_{3}, \mathbf{k}_{2} \sigma_{2}) ([G_{\Lambda}(\alpha i \omega \mathbf{k}_{3})]_{\sigma_{3}, \sigma'_{3}} [\dot{G}_{\Lambda}(\alpha i \omega \mathbf{k}_{4})]_{\sigma_{4}, \sigma'_{4}} + \dot{G} \leftrightarrow G) A^{\alpha i \omega, \alpha i \omega}_{\Lambda} (\mathbf{k}_{3} \sigma'_{3}, \mathbf{k}'_{2} \sigma'_{2}; \mathbf{k}_{1} \sigma_{1}, \mathbf{k}_{4} \sigma_{4}).$$
(A8)

We can now drop the replica index  $\alpha$  from our intermediate flow equations (A7) and (A8) and proceed to specify the flow parameter  $\Lambda$  which has been general so far.

*Matsubara frequency cutoff.* In its standard application to systems with inelastic (true) interactions, the fRG flow equations contain frequency integrals on the rhs [20]. This integral is absent in Eq. (A8) due to the elastic structure of the disorder-induced interaction vertex. We can use this to our advantage and choose a Matsubara cutoff scheme which will allow exact integration of the flow equations. In the Matsubara cutoff scheme a multiplicative cutoff to the bare Green function is employed,  $G_{0,\Lambda}(1_{i\omega_1}) = \theta(|i\omega_1| - \Lambda)G_0(1_{i\omega_1})$ . The corresponding single scale propagator reads  $\dot{G}_{\Lambda}(1_{i\omega_1}) = \delta(|i\omega_1| - \Lambda)\tilde{G}_{\Lambda}(1_{i\omega_1})$  and  $\dot{G}_{\Lambda}(1_{i\omega_1})G_{\Lambda}(1_{i\omega_2}) = \delta(|i\omega_1| - \Lambda)\Theta(|i\omega_2| - \Lambda)\tilde{G}_{\Lambda}(1_{i\omega_2})$ , where  $\tilde{G}_{\Lambda}(1_{i\omega_1}) = [G_0^{-1}(1_{i\omega_1}) - \Sigma_{\Lambda}(1_{i\omega_1})]^{-1}$  [20] and  $\theta(0) = 1/2$  is understood by the Morris lemma [32].

We find

$$\begin{split} \partial_{\Lambda} \Sigma_{\Lambda}(i\omega\mathbf{k}_{1})_{\sigma_{1}',\sigma_{1}} &= \delta(|i\omega| - \Lambda) \sum_{\sigma_{2},\sigma_{2}'} \int_{\mathbf{k}_{2}} \tilde{G}_{\Lambda}(i\omega,\mathbf{k}_{2})_{\sigma_{2},\sigma_{2}'} A_{\Lambda}^{i\omega,i\omega}(\mathbf{k}_{1}\sigma_{1}',\mathbf{k}_{2}\sigma_{2}';\mathbf{k}_{2}\sigma_{2},\mathbf{k}_{1}\sigma_{1}), \\ \partial_{\Lambda} A_{\Lambda}^{i\omega,i\omega}(\mathbf{k}_{1}'\sigma_{1}',\mathbf{k}_{2}'\sigma_{2}';\mathbf{k}_{1}\sigma_{1},\mathbf{k}_{2}\sigma_{2}) &= 2\delta(|i\omega| - \Lambda)\Theta(|i\omega| - \Lambda) \int_{\mathbf{k}_{3},\mathbf{k}_{4}} \sum_{\sigma_{3}'\sigma_{3},\sigma_{4}'\sigma_{4}} A_{\Lambda}^{i\omega,i\omega}(\mathbf{k}_{1}'\sigma_{1}',\mathbf{k}_{2}'\sigma_{2}';\mathbf{k}_{3}\sigma_{3},\mathbf{k}_{4}\sigma_{4}) \\ &\times \left( [\tilde{G}_{\Lambda}(i\omega\mathbf{k}_{3})]_{\sigma_{3},\sigma_{3}'} [\tilde{G}_{\Lambda}(i\omega\mathbf{k}_{4})]_{\sigma_{4},\sigma_{4}'} \right) A_{\Lambda}^{i\omega,i\omega}(\mathbf{k}_{3}\sigma_{3}',\mathbf{k}_{4}\sigma_{4}';\mathbf{k}_{1}\sigma_{1},\mathbf{k}_{2}\sigma_{2}) \\ &+ A_{\Lambda}^{i\omega,i\omega}(\mathbf{k}_{1}'\sigma_{1}',\mathbf{k}_{4}\sigma_{4}';\mathbf{k}_{3}\sigma_{3},\mathbf{k}_{2}\sigma_{2}) \Big( [\tilde{G}_{\Lambda}(i\omega\mathbf{k}_{3})]_{\sigma_{3},\sigma_{3}'} [\tilde{G}_{\Lambda}(i\omega\mathbf{k}_{4})]_{\sigma_{4},\sigma_{4}'} \right) \\ &\times A_{\Lambda}^{i\omega,i\omega}(\mathbf{k}_{3}\sigma_{3}',\mathbf{k}_{2}'\sigma_{2}';\mathbf{k}_{1}\sigma_{1},\mathbf{k}_{4}\sigma_{4}). \end{split}$$

Assuming  $|\omega| > 0$ , we can now integrate both flow equations exactly over  $\Lambda$  from  $\Lambda = \infty$  to  $\Lambda = 0$  to find the physical self-energy  $\Sigma = \Sigma_{\Lambda=0}$  and the vertex function  $A = A_{\Lambda=0}$ . The initial condition for the interaction vertex is the bare interaction. Writing simply *G* instead of  $\tilde{G}_{\Lambda=0}$ , we find

$$\Sigma(i\omega\mathbf{k}_1)_{\sigma_1',\sigma_1} = -\sum_{\sigma_2,\sigma_2'} \int_{\mathbf{k}_2} G(i\omega\mathbf{k}_2)_{\sigma_2,\sigma_2'} A^{i\omega,i\omega}(\mathbf{k}_1\sigma_1',\mathbf{k}_2\sigma_2';\mathbf{k}_2\sigma_2,\mathbf{k}_1\sigma_1),$$
(A9)

$$A^{i\omega,i\omega}(\mathbf{k}'_{1}\sigma'_{1},\mathbf{k}'_{2}\sigma'_{2};\mathbf{k}_{1}\sigma_{1},\mathbf{k}_{2}\sigma_{2}) = A_{\infty}(\mathbf{k}'_{1}\sigma'_{1},\mathbf{k}'_{2}\sigma'_{2};\mathbf{k}_{1}\sigma_{1},\mathbf{k}_{2}\sigma_{2}) - \int_{\mathbf{k}_{3},\mathbf{k}_{4}} \sum_{\sigma'_{3}\sigma_{3},\sigma'_{4}\sigma_{4}} A^{i\omega,i\omega}(\mathbf{k}'_{1}\sigma'_{1},\mathbf{k}'_{2}\sigma'_{2};\mathbf{k}_{3}\sigma_{3},\mathbf{k}_{4}\sigma_{4}) \\ \times \left( [G(i\omega\mathbf{k}_{3})]_{\sigma_{3},\sigma'_{3}} [G(i\omega\mathbf{k}_{4})]_{\sigma_{4},\sigma'_{4}} \right) A^{i\omega,i\omega}(\mathbf{k}_{3}\sigma'_{3},\mathbf{k}_{4}\sigma'_{4};\mathbf{k}_{1}\sigma_{1},\mathbf{k}_{2}\sigma_{2}) \\ + A^{i\omega,i\omega}(\mathbf{k}'_{1}\sigma'_{1},\mathbf{k}_{4}\sigma'_{4};\mathbf{k}_{3}\sigma_{3},\mathbf{k}_{2}\sigma_{2}) \Big( [G(i\omega\mathbf{k}_{3})]_{\sigma_{3},\sigma'_{3}} [G(i\omega\mathbf{k}_{4})]_{\sigma_{4},\sigma'_{4}} \Big) A^{i\omega,i\omega}(\mathbf{k}_{3}\sigma'_{3},\mathbf{k}'_{2}\sigma'_{2};\mathbf{k}_{1}\sigma_{1},\mathbf{k}_{4}\sigma_{4}).$$
(A10)

Instead of the usual coupled fRG *flow* equations that have to be integrated, we thus have rephrased the disorder problem in terms of the coupled self-consistent equations (A9) and (A10). Note that the above derivation did not depend on the three-particle (or N-particle) vertex truncation in Eq. (A2), and thus, an extended set of coupled self-consistency equations would still be exact.

We turn back to our initial goal to find the DOS at the nodal point E = 0. For this, we need the retarded real frequency self-energy, see Eq. (4) in the main text, that is connected to  $\Sigma(i\omega)$  by an analytical continuation  $i\omega = 0 + i0^+$ , where  $0^+$  is a positive real infinitesimal. After this step, we drop the frequency variable from now on. Let us emphasize that the appearance of a single frequency in the hierarchy of self-consistent equations is a remnant of the elastic nature of disorder scattering.

Solution correct to order  $K^2$ . Even the set of self-consistency equations (A9) and (A10) (with the three-particle vertex dropped) is difficult to solve without further approximations. To obtain the self-energy correct to at least  $\mathcal{O}(K^2)$ , on the rhs of Eq. (A10), it is sufficient to use the bare vertex equation (A4). This is a pragmatic approach, which, however, still goes beyond existing studies in the literature. We obtain the following from Eqs. (A4) and (A10),

$$\begin{aligned} A(\mathbf{k}_{1}'\sigma_{1}',\mathbf{k}_{2}'\sigma_{2}';\mathbf{k}_{1}\sigma_{1},\mathbf{k}_{2}\sigma_{2}) &= A_{\infty}(\mathbf{k}_{1}'\sigma_{1}',\mathbf{k}_{2}'\sigma_{2}';\mathbf{k}_{1}\sigma_{1},\mathbf{k}_{2}\sigma_{2}) - K^{2}(\hbar v)^{4}\int_{\mathbf{k}_{3}}e^{-\frac{1}{2}\xi^{2}|\mathbf{k}_{1}'-\mathbf{k}_{3}|^{2}}[G(\mathbf{k}_{3})]_{\sigma_{1}',\sigma_{1}}\left([G(\mathbf{k}_{1}'+\mathbf{k}_{2}'-\mathbf{k}_{3})]_{\sigma_{2}',\sigma_{2}}\right) \\ &+ [G(\mathbf{k}_{3}+\mathbf{k}_{2}-\mathbf{k}_{1}')]_{\sigma_{2}'\sigma_{2}}\right)e^{-\frac{1}{2}\xi^{2}|\mathbf{k}_{1}-\mathbf{k}_{3}|^{2}},\end{aligned}$$

and further specialize to the spin-momentum structure needed for the self-energy flow equation (A7) as follows,

$$A(\mathbf{k}_{1}\sigma_{1}',\mathbf{k}_{2}\sigma_{2}';\mathbf{k}_{2}\sigma_{2},\mathbf{k}_{1}\sigma_{1}) = -K(\hbar v)^{2}e^{-\frac{1}{2}\xi^{2}|\mathbf{k}_{2}-\mathbf{k}_{1}|^{2}}\delta_{\sigma_{1}'\sigma_{1}}\delta_{\sigma_{2}'\sigma_{2}} - K^{2}(\hbar v)^{4}\int_{\mathbf{k}_{3}}e^{-\frac{1}{2}\xi^{2}|\mathbf{k}_{1}-\mathbf{k}_{3}|^{2}}[G(\mathbf{k}_{3})]_{\sigma_{1}',\sigma_{1}}([G(\mathbf{k}_{1}'+\mathbf{k}_{2}'-\mathbf{k}_{3})]_{\sigma_{2}',\sigma_{2}} + [G(\mathbf{k}_{3}+\mathbf{k}_{2}-\mathbf{k}_{1}')]_{\sigma_{2}'\sigma_{2}})e^{-\frac{1}{2}\xi^{2}|\mathbf{k}_{2}-\mathbf{k}_{3}|^{2}}.$$
(A11)

We combine Eq. (A11) with Eq. (A9) and find the final self-consistency equation. Relabeling  $\mathbf{k}_1 \rightarrow \mathbf{k}, \mathbf{k}_2 \rightarrow \mathbf{q}$  and  $\mathbf{k}_3 \rightarrow \mathbf{p}$  and using "." to indicate matrix products for the 2 × 2 matrix-valued Green functions, we arrive at Eq. (8) from the main text:

$$\Sigma(\mathbf{k}) = K(\hbar v)^2 \int_{\mathbf{q}} e^{-\frac{1}{2}\xi^2 |\mathbf{q}-\mathbf{k}|^2} G(\mathbf{q}) + K^2(\hbar v)^4 \int_{\mathbf{q},\mathbf{p}} e^{-\frac{1}{2}\xi^2 (|\mathbf{k}-\mathbf{p}|^2 + |\mathbf{q}-\mathbf{p}|^2)} G(\mathbf{p}) \cdot G(\mathbf{q}) \cdot [G(\mathbf{k}+\mathbf{q}-\mathbf{p}) + G(\mathbf{p})].$$
(A12)

If the feedback of the flowing vertex A to the rhs of its own flow equation were considered, this would yield two equations for  $\Sigma$  and A to be solved self-consistently.

Numerical solution of self-consistency equations. The self-consistency equation (A12) can be solved numerically by iteration. We use dimensionless units (measuring momenta in  $1/\xi$  and energies in  $\hbar v/\xi$ ) and the dimensionless self-energy in d = 2 (at the nodal point) can be parametrized as

$$\frac{\Sigma_{d=2}(\mathbf{x} = \mathbf{k}\xi)}{\hbar v/\xi} = m_2(x)\{\sigma_x \cos\left[\phi\right] + \sigma_y \sin\left[\phi\right]\} + iM_2(x),\tag{A13}$$

with x and  $\phi$  being polar coordinates. The term  $M_2(x)$  has to be purely real (to avoid a spontaneous creation of chemical potential) and >0 for the retarded self-energy. As a result, on the rhs of Eq. (A12), we can chose **k** in, say, the x direction and also take only the  $\sigma_x$  component of the product of Green functions (it can be checked that all other components vanish). The final self-consistency loop is then only for the functions  $m_2(x)$  and  $M_2(x)$ , which turn out to be rather smooth. They can be discretized on a geometric grid for the variable x, and the angular integrations can be done using a linearly spaced integration grid for the angles. We made sure that our results are converged with respect to the resolution of the discretization grids. Once  $m_2$  and  $M_2$  do not change any more under insertion on the rhs of Eq. (A12), the DOS is computed from Eq. (4) using interpolation of the integrand and quadrature integration. Likewise, in d = 3, the same strategy is applied using a parametrization in the spherical coordinates x,  $\phi$ , and  $\theta$ :

$$\frac{\Sigma_{d=3}(\mathbf{x} = \mathbf{k}\xi)}{\hbar v/\xi} = m_3(x)(\sin[\theta]\{\sigma_x \cos[\phi] + \sigma_y \sin[\phi]\} + \sigma_z \cos[\theta]) + iM_3(x).$$
(A14)

- K. S. Novoselov, A. K. Geim, S. V. Morozov, D. Jiang, M. I. Katsnelson, I. V. Grigorieva, S. V. Dubonos, and A. A. Firsov, Nature (London) 438, 197 (2005).
- [2] B. A. Bernevig, Nat. Phys. 11, 698 (2015).
- [3] S. Das Sarma, S. Adam, E. H. Hwang, and E. Rossi, Rev. Mod. Phys. 83, 407 (2011).
- [4] S. V. Syzranov and L. Radzihovsky, arXiv:1609.05694.
- [5] A. Katanin, Phys. Rev. B 88, 241401 (2013).
- [6] A. Weisse, G. Wellein, A. Alvermann, and H. Fehske, Rev. Mod. Phys. 78, 275 (2006).
- [7] N. M. R. Peres, F. Guinea, and A. H. Castro Neto, Phys. Rev. B 73, 125411 (2006).
- [8] V. M. Pereira, J. M. B. Lopes dos Santos, and A. H. Castro Neto, Phys. Rev. B 77, 115109 (2008).
- [9] S. Wu, L. Jing, Q. Li, Q. W. Shi, J. Chen, H. Su, X. Wang, and J. Yang, Phys. Rev. B 77, 195411 (2008).
- [10] K. Ziegler, B. Dóra, and P. Thalmeier, Phys. Rev. B 79, 235431 (2009).
- [11] K. Kobayashi, T. Ohtsuki, K.-I. Imura, and I. F. Herbut, Phys. Rev. Lett. **112**, 016402 (2014).
- [12] J. H. Pixley, P. Goswami, and S. Das Sarma, Phys. Rev. Lett. 115, 076601 (2015).
- [13] M. Trescher, B. Sbierski, P. W. Brouwer, and E. J. Bergholtz, Phys. Rev. B 95, 045139 (2017).
- [14] N. H. Shon and T. Ando, J. Phys. Soc. Jpn. 67, 2421 (1998).
- [15] P. M. Ostrovsky, I. V. Gornyi, and A. D. Mirlin, Phys. Rev. B 74, 235443 (2006).
- [16] M. Noro, M. Koshino, and T. Ando, J. Phys. Soc. Jpn. 79, 094713 (2010).

- [17] I. L. Aleiner and K. B. Efetov, Phys. Rev. Lett. 97, 236801 (2006).
- [18] A. Altland and B. Simons, *Condensed Matter Field Theory*, 2nd ed. (Cambridge University Press, Cambridge, England, 2006).
- [19] A. Schuessler, P. M. Ostrovsky, I. V. Gornyi, and A. D. Mirlin, Phys. Rev. B 79, 075405 (2009).
- [20] W. Metzner, M. Salmhofer, C. Honerkamp, V. Meden, and K. Schönhammer, Rev. Mod. Phys. 84, 299 (2012).
- [21] E. Fradkin, Phys. Rev. B 33, 3263 (1986).
- [22] E. Fradkin, Phys. Rev. B 33, 3257 (1986).
- [23] R. R. Biswas and S. Ryu, Phys. Rev. B 89, 014205 (2014).
- [24] Y. Ominato and M. Koshino, Phys. Rev. B 91, 035202 (2015).
- [25] S. V. Syzranov, L. Radzihovsky, and V. Gurarie, Phys. Rev. Lett. 114, 166601 (2015).
- [26] S. V. Syzranov, P. M. Ostrovsky, V. Gurarie, and L. Radzihovsky, Phys. Rev. B 93, 155113 (2016).
- [27] R. Nandkishore, D. A. Huse, and S. L. Sondhi, Phys. Rev. B 89, 245110 (2014).
- [28] J. H. Pixley, D. A. Huse, and S. Das Sarma, Phys. Rev. X 6, 021042 (2016).
- [29] J. H. Pixley, Y.-Z. Chou, P. Goswami, D. A. Huse, R. Nandkishore, L. Radzihovsky, and S. Das Sarma, Phys. Rev. B 95, 235101 (2017).
- [30] T. Holder, C.-W. Huang, and P. Ostrovsky, arXiv:1704.05481.
- [31] J. H. Pixley, D. A. Huse, and S. Das Sarma, Phys. Rev. B 94, 121107 (2016).
- [32] T. R. Morris, Int. J. Mod. Phys. A 09, 2411 (1994).