High-fidelity Rydberg-blockade entangling gate using shaped, analytic pulses

L. S. Theis, F. Motzoi, and F. K. Wilhelm Theoretical Physics, Saarland University, 66123 Saarbrücken, Germany

M. Saffman

Department of Physics, 1150 University Avenue, University of Wisconsin-Madison, Madison, Wisconsin 53706, USA (Received 31 May 2016; published 6 September 2016)

We show that the use of shaped pulses improves the fidelity of a Rydberg-blockade two-qubit entangling gate by several orders of magnitude compared to previous protocols based on square pulses or optimal control pulses. Using analytical derivative removal by adiabatic gate (DRAG) pulses that reduce excitation of primary leakage states and an analytical method of finding the optimal Rydberg blockade, we generate Bell states with a fidelity of F > 0.9999 in a 300 K environment for a gate time of only 50 ns, which is an order of magnitude faster than previous protocols. These results establish the potential of neutral atom qubits with Rydberg-blockade gates for scalable quantum computation.

DOI: 10.1103/PhysRevA.94.032306

I. INTRODUCTION

The Rydberg blockade mechanism introduced in [1] has been demonstrated to be capable of creating bipartite entanglement with fidelity of $\sim 0.7-0.8$ [2,3]. There is good reason to believe that the fidelity achieved to date is not a fundamental limit but is due to experimental perturbations and the high sensitivity of Rydberg states to external fields [4]. With the expectation that experimental techniques will continue to improve it is important to address the question of the intrinsic fidelity limit of the Rydberg-blockade gate. Detailed analysis with constant-amplitude Rydberg excitation pulses revealed a Bell-state fidelity limit of $F_B \sim 0.999$ in Rb or Cs atoms in a 300 K environment [5]. Other work has sought to improve on this with optimal control pulse shapes [6,7], adiabatic excitation [8,9], or simplified protocols that use a single Rydberg pulse [10,11]. However, none of the analyses to date that consistently account for Rydberg decay and excitation leakage to neighboring Rydberg states have provided a fidelity better than 0.999. This leaves open the question of whether or not the Rydberg gate will be capable of reaching the 0.9999 level or better that appears necessary for scalable quantum computation with a realistic overhead in terms of qubit numbers for logical encoding [12].

In this work we show that Rydberg gates with $F_B >$ 0.9999 are possible with Cs atoms in a 300 K environment and $F_B > 0.99999$ in a 4 K environment. This advance is made possible using simple and smooth analytic shaped pulses that are designed to suppress leakage at a discrete set of frequencies [13] corresponding to neighboring Rydberg states. By suppressing the leakage orders of magnitude more effectively than is possible with square or simple Gaussian pulses, we are able to run the gate at least an order of magnitude faster than previous protocols, which is fast enough to keep the spontaneous emission error low and achieve high fidelity. Drastically reducing the gate time also has advantages in the short term by avoiding the onset of other experimental errors that increase with time, such as technical noise. We find a gate time close to 50 ns, which is fast enough to be competitive with superconducting qubits while retaining much longer coherence times [14,15].

II. RYDBERG EXCITATION

The free-evolution and gate Hamiltonians \hat{H}_d and \hat{H}_g , respectively, of a single Rydberg atom in its laboratory frame are given by ($\hbar = 1$ everywhere)

$$\hat{H}_d = \omega_g |g\rangle\langle g| + \omega_q |1\rangle\langle 1| + \sum_{r'} \omega_{r'} |r'\rangle\langle r'|, \qquad (1a)$$

$$\hat{H}_g = \Omega(t) \sum_{r'} \left(\frac{n}{n'}\right)^{3/2} (|r'\rangle\langle 0| + |r'\rangle\langle 1|) + \text{H.c.}, \quad (1b)$$

where $|g\rangle$ denotes some auxiliary level we will use to model decay. Here, r' is shorthand for the set of quantum numbers specifying the Rydberg states, and n,n' are the principal quantum numbers. The matrix elements and the Rabi coupling for single-photon excitation to high-lying Rydberg states scale as $1/n^{3/2}$. For Cs, the ground hyperfine splitting is $\omega_q/2\pi = 9.1926$ GHz. The set of states $\{|r'\rangle\}$ describes all relevant Rydberg states. We assume there is negligible coupling of any of the states to $|g\rangle$ due to the control $\Omega(t)$; hence, without loss of generality we set its energy to zero, i.e., $\omega_g = 0$. The control field has in-phase control only,

$$\Omega(t) = \varepsilon_x(t)\cos(\omega_d t). \tag{2}$$

Usually, atoms are driven on resonance with the $|1\rangle \leftrightarrow |r\rangle$ transition, so that $\omega_d = \omega_r - \omega_1$, with ω_r being the frequency of the target Rydberg state $|r\rangle$. In order to remove any oscillation on the order of ω_d from the dynamics, we choose to work in a frame rotating with ω_d in the remainder of this work. The pulse sequence which we will use to implement a two-qubit entangling gate is illustrated in Fig. 1(a). When control and target atoms are initially prepared in their $|1\rangle$ state, the desired Rydberg state $|r\rangle$ of the target atom will be Rydberg blockaded by B_0 during the 2π pulse due to the control atom's $|r\rangle$ state being populated. Hence, the 2π pulse will ideally produce a phase shift of π on the state $|1\rangle$ of the target atom.

This scheme implements an entangling controlled-Z (CZ)

^{*}luk@lusi.uni-sb.de

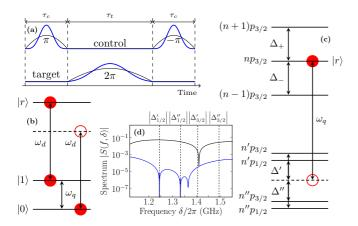


FIG. 1. (a) DRAG pulse sequence (blue line) and initial Gaussian waveform (thin black line) to implement a two-qubit entangling gate. Pulse durations are τ_c , τ_t for the control and target atoms. The control amplitudes are shown on the same scale. (b) Level diagram for one-photon Rydberg excitation with laser frequency ω_d . (c) Detail of the Rydberg level structure and detunings. (d) Spectrum of pulse on control atom for Gaussian (black) and DRAG (blue) waveforms.

gate [1], $\hat{U}_{CZ} = \text{diag}(1, -1, 1, 1)$ in the computational basis $\{|00\rangle, |01\rangle, |10\rangle, |11\rangle\}$. This differs from the phase gate matrix of [1] due to our use of $-\pi$ instead of π for the last pulse, which results in slightly better gate fidelity.

The Hamiltonian of the compound system, control and target atoms, can be written as

$$\hat{H} = \hat{H}_{\text{control}} \otimes \hat{\mathbb{1}} + \hat{\mathbb{1}} \otimes \hat{H}_{\text{target}} + \sum_{i,j} \mathsf{B}_{r_i,r_j} |r_i,r_j\rangle\langle r_i,r_j|. \quad (3)$$

Here, B_{r_i,r_j} quantify the Rydberg interaction strength between all relevant Rydberg states $|r_i\rangle$ of the control atom and $|r_j\rangle$ of the target atom, including all possible leakage levels depicted in Fig. 1(c). The desired excitation is resonant between $|1\rangle$ and $|r\rangle$, with leakage channels to both $(n\pm 1)p_{3/2}$ states (detunings Δ_{\pm}).

To remove leakage to $np_{1/2}$ states we assume a specific implementation in Cs atoms where qubit state $|1\rangle$ is mapped to $|1'\rangle = |f = 4, m = 4\rangle$ before and after the Rydberg gate. With σ_+ polarized excitation light $|1'\rangle$ only couples to states $|np_{3/2}, f = 5, m_f = 5\rangle$, so there is no leakage to $np_{1/2}$ states, and errors due to coupling to multiple hyperfine states within the $np_{3/2}$ levels are also suppressed. For compactness of notation we refer to $|1'\rangle$ as $|1\rangle$ in the following.

In addition to leakage to the blockaded target Rydberg state during the 2π pulse, significant leakage channels exist for the π pulse when the control qubit is initially in the $|0\rangle$ state [see Fig. 1(c)]. The $|0\rangle$ state is coupled to Rydberg states $|n'p_{1/2,3/2}\rangle$ and $|n''p_{1/2,3/2}\rangle$. The Cs $6s_{1/2}-np_{1/2}$ oscillator strength is anomalously small, as was first explained by Fermi [16], and for states S1 and S2 of primary interest in Table I we estimate the ratio of Rabi coupling strengths to $np_{1/2}$ states compared to $np_{3/2}$ states as < 1/300 [18]. The leakage to $np_{1/2}$ states in Cs with Gaussian pulses is therefore negligible. Nevertheless, we have still included possible leakage to $np_{1/2}$ states in order to substantiate the generality of our approach. The detunings for these transitions to $np_{1/2,3/2}$ states are Δ',Δ'' . In what follows

TABLE I. System parameters for simulation of $np_{3/2}$ states in Cs for two different single-photon excitations, S1 and S2, at temperature T=300 K. Lifetimes are calculated using expressions in [17]. The relative blockades $b_{n,m}$ between Rydberg states $|r\rangle$ and $|r_i\rangle$ with principal quantum numbers n,m are given in units of B_0 .

	Value			Value	
Parameter	S1	S2	Parameter	S1	S2
\overline{n}	107	141	$\tau_n (\mu s)$	538	969
n'	106	138	$\Delta_+/2\pi$ (GHz)	-5.534	-2.507
n''	105	137	$\Delta_{-}/2\pi$ (GHz)	5.694	2.562
$\Delta'_{1/2}/2\pi$ (GHz)	-2.961	-1.245	$\Delta'_{3/2}/2\pi$ (GHz)	-3.161	-1.333
$\Delta_{1/2}^{"}/2\pi$ (GHz)	3.256	1.495	$\Delta_{3/2}^{"}/2\pi$ (GHz)	3.051	1.405
$B_0/2\pi$ (GHz)	1.54	0.68	$b_{n,n}$	1	
$b_{n,n'}$	0.85		$b_{n,n''}$	0.80	
$b_{n,n+1}$	1.02		$b_{n,n-1}$	0.97	

we will refer to the interaction between two target Rydberg states $|np_{3/2}\rangle$ as B₀.

III. DESIGN OF DRAG PULSES

An analytic tool to minimize leakage errors is the derivative removal by adiabatic gate (DRAG) method [13], which is based on shaping both in- and out-of-phase control of the system. The method has been further developed [19] and provides a general toolbox to design frequency-selective pulses, a form of counterdiabatic driving [20,21]. Under the assumption, which can be derived from a Magnus expansion [22] in the interaction picture, that the finite Fourier transform

$$S(f,\delta) = \int_0^T dt \ f(t)e^{i\delta t} \tag{4}$$

gives a good first-order estimate of the evolution, DRAG pulses can alternately and more simply be derived so that they have no spectral power at certain frequencies $\{\delta_j\}$ with $j=1,\ldots,m$. In contrast to previous work on DRAG controls, we will utilize only a shaped in-phase control $\varepsilon_x(t)$ and no additional out-of-phase quadrature, which has been suggested in earlier work [23]. This simplifies the experimental implementation. A key requirement for the method to work is that the first N=2m derivatives of a pulse f(t) vanish at its beginning (0) and end (T), so that we can use integration by parts to show that

$$S(f,\delta) = \left(\frac{i}{\delta}\right)^N \int_0^T dt \; \frac{d^N f(t)}{dt^N} e^{i\delta t}.$$
 (5)

To obtain a control shape $\varepsilon_x(t)$ which satisfies $S(\varepsilon_x, \delta_j) = 0$ for all j = 1, ..., m we make the expansion

$$\varepsilon_{x}(t) = \varepsilon_{x}^{(0)}(t) + \sum_{k=1}^{N/2} \alpha_{2k} \frac{d^{2k} \varepsilon_{x}^{(0)}(t)}{dt^{2k}}, \tag{6}$$

where $\varepsilon_x^{(0)}(t)$ is some smooth initial shape, e.g., a Gaussian pulse, which satisfies Eq. (5). This particular ansatz as an expansion in terms of derivatives is motivated by a sequence of adiabatic transformations that yield instantaneous-time control and aid analytical solutions to the dynamics. Demanding

 $S(\varepsilon_x, \delta_j) = 0$ for all j = 1, ..., m and utilizing Eq. (5) as well as Eq. (6) lead to a system of m equations for the coefficients α_k ,

$$1 + \sum_{k=1}^{N/2} \alpha_{2k} (-i\delta_j)^{2k} = 0, \quad j = 1, \dots, m.$$
 (7)

For instance, if two leakage transitions at δ_1 and δ_2 need to be suppressed, the corresponding real-valued solutions for the coefficients α_k in Eq. (6) read $\alpha_2 = -(\frac{1}{(\delta_1)^2} + \frac{1}{(\delta_2)^2})$, $\alpha_4 = \frac{1}{(\delta_1)^2(\delta_2)^2}$. It is important to note that the solutions presented here minimize the error at every instant of time, as can be seen from a rigorous iterative application of adiabatic transformations which essentially arrives at the same result [19]. This substantiates that the ansatz in Eq. (6) is preferable to other possible waveforms f(t) that solely satisfy $S(f, \delta_i) = 0$.

IV. GATE ANALYSIS

A. Population error

We proceed to demonstrate how Gaussian pulses with DRAG components are an improvement over previous methods by several orders of magnitude. Since the main advantage of Gaussian and DRAG shapes is an exponential suppression of leakage, we first focus on population error arising from leakage channels to other Rydberg states, as shown in Fig. 1(c). For our simulations we use the system parameters that are listed in Table I. The two different settings, S1 and S2, belong to two possible one-photon-excitation schemes starting from the Cs $6s_{1/2}$ state. Leakage errors are expected to be worse in S2 due to smaller energy splittings at higher Rydberg states, while lifetimes in S2 are better by roughly a factor of 2. As initial pulses for DRAG and Gaussian control, we utilize generalized Gaussians of duration T,

$$\varepsilon_G(t) = A_\theta \left[\exp\left(-\frac{(t - T/2)^2}{2\sigma^2}\right) - \exp\left(-\frac{(T/2)^2}{2\sigma^2}\right) \right]^{N+1},$$
(8)

with a standard deviation $\sigma = 2T/3$ and a pulse area θ determined by the value of A_{θ} [24]. The exponent N+1 ensures that the first N=2m derivatives of the Gaussian vanish at times t=0 and t=T. Note that N here is the same as, e.g., in (6), so that we meet the conditions for Eq. (5) to hold. Unless stated otherwise, we fix the pulse length τ_c for the $\pm \pi$ pulses on the control atom to $\tau_c = \tau_t/2$.

In Fig. 2 we show the overall population error for a Rydberg-blockade entangling gate according to the pulse sequence given in Fig. 1(a). Conventional square pulses perform very poorly due to a high degree of leakage. Gaussian pulses (we always compare Gaussian and DRAG pulses with equal values of N) show an improvement by 2 to 2.5 orders of magnitude over the square-pulse sequence. This is attributed to Gaussians exponentially suppressing excitations to off-resonant transitions in the Fourier space, while square pulses only achieve a polynomial suppression.

Leakage can further be reduced by minimizing the main leakage channel into the $|n'\rangle$ subset of the control atom while also avoiding blockade leakage into the target Rydberg state $|r\rangle$ of the target atom with the aid of analytical DRAG pulses,

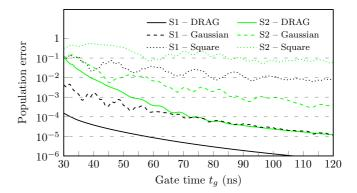


FIG. 2. Population error for a two-qubit Rydberg-blockade entangling gate as a function of gate time $t_g = \tau_t + 2\tau_c$. Gaussian pulses reduce leakage errors by up to 2.5 orders of magnitude compared to conventional square controls, while additional supplementation with DRAG further improves by another 1.5 orders of magnitude for reasonable gate times. The DRAG pulses are designed to minimize primarily leakage into the $|n'\rangle$ subset of the control atom as well as blockade leakage in the target atom. The Rydberg blockades $B_0/2\pi$ are 1.54 and 0.68 GHz for S1 and S2, respectively.

whereby control and target pulses can be shaped independently of each other. Hence, for the area π pulses we use N=4 in Eq. (6) to simultaneously suppress both Δ' transitions, whereas N=2 is sufficient for the 2π pulse since only leakage to the blockade-shifted target Rydberg state is significant. Note, however, that the error from the 2π pulse is more significant than that from the π pulse since B_0 is about half the value of Δ' . Note also that we do not suppress the $|n''\rangle$ subset since this would require us to use N = 8, which in turn increases the amplitude of the control pulse ε_x . The spectral argument that leads to our pulses only holds for $\varepsilon_x/\delta \ll 1$ (with δ being the smallest detuning) so that increasing amplitudes deteriorate the gate. Owing to the frequencies Δ' and Δ'' being very similar, the spectral power at both Δ'' transitions is sufficiently low even though they are not explicitly nulled out, as can be seen in the spectrum shown in Fig. 1(d). Using these frequency-selective shapes additionally yields 1.5 orders of magnitude improvement over Gaussians, hence improving over square pulses by up to 4 orders of magnitude. The best population errors are achieved for excitations in S1 owing to larger separations of atomic levels. Under these conditions, DRAG pulses allow speeding up gates by a factor of 3 compared to Gaussians, while achieving the same error. Compared to square pulses, the speedup lies in the range of several orders of magnitude.

B. Optimal Rydberg blockade

The performance of the Rydberg entangling gate strongly depends on the value of the blockade shifts. Scanning over the value of B_0 for a fixed gate time ($\tau_t = 30$ ns) reveals that the optimal value for $B_0/2\pi$ is around 1.5 (0.7) GHz for setting S1 (S2), as illustrated in Fig. 3. This is explained qualitatively by analyzing the energies of all involved Rydberg states. For this purpose, we assume for simplicity that all blockades $B_{r_i,r_j} \sim B_0$. Starting in the initial state $\rho_{in} = |10\rangle\langle10|$, we see that due to the first π pulse populating $|np_{3/2}\rangle$, the

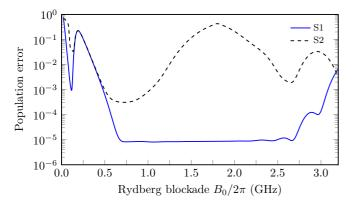


FIG. 3. Population error for a fixed gate time $\tau_t = 30$ ns as a function of the blockade shift B_0 in settings S1 and S2. The error is minimized for a value of $B_0/2\pi \sim 0.7$ GHz in S2. In S1, the population error is optimal for blockade shifts in the range of 0.7–2.7 GHz.

Rydberg levels of the target atom are blockade shifted by B_0 . As a consequence, for instance, the leakage transitions into the $|n''\rangle$ subset are almost resonantly driven by the 2π pulse if $B_0 \sim (\Delta_{1/2}'' + \Delta_{3/2}'')/2$, leading to even more undesired excitation. On the other hand, too small a blockade will produce large population errors since the 2π pulse will leave population inside the almost-resonant blockade-shifted $|np_{3/2}\rangle$ state. This motivates a careful analysis of the Rydberg energies since an unsophisticated choice of B_0 might introduce severe frequency-crowding issues and tremendously lower gate fidelities.

Analytically estimating the optimal value for the blockade shift is possible by minimizing excitation to harmful levels [5]. The matrix element for a transition to a Rydberg state $|n\rangle$ scales $\propto n^{-3/2}$. The probability of exciting states at detunings Δ_k scales $\propto \Delta_k^{-2}$, so that we can write the sum of all probabilities to excite harmful leakage states as

$$P_{\text{leak}} \propto \frac{1}{(n+1)^3 (\Delta_1 + \mathsf{B}_0)^2} + \frac{1}{(n-1)^3 (\Delta_1 - \mathsf{B}_0)^2} + \frac{1}{(n')^3 (\Delta_2 - \mathsf{B}_0)^2} + \frac{1}{(n'')^3 (\Delta_2 + \mathsf{B}_0)^2} + \frac{1}{n^3 \mathsf{B}_0^2}.$$
(9)

Here, we have set $\Delta_1 = (\Delta_+ + \Delta_-)/2$ and $\Delta_2 = (\Delta'_{1/2} + \Delta'_{3/2} + \Delta''_{1/2} + \Delta''_{3/2})/4$. Finding the roots of dP_{leak}/dB_0 in order to minimize Eq. (9) for, e.g., setting S2 yields an optimal value for the blockade, $B_0/2\pi \sim 0.68$ GHz, which is in very good agreement with the optimal value found numerically in Fig. 3. Note that the shape of P_{leak} may be very flat around its exact minimum. As a consequence, it may be possible for certain setups to achieve similar performance with blockades that are clearly below the analytical estimate, as we see from the blue line in Fig. 3. There, the analytical estimate is 1.54 GHz, which is twice as much as the lowest optimal value found numerically.

C. Entanglement fidelity

The ideal unitary after the sequence in Fig. 1 is

$$\hat{U}_{CZ,\vec{\phi}} = \text{diag}(e^{i\phi_{00}}, e^{i\phi_{01}}, e^{i\phi_{10}}, e^{i\phi_{11}}), \tag{10}$$

with $\phi_{ij} \equiv \phi_{ij,ij}$ being a shorthand notation for phases on the diagonal elements. To turn the CZ-like gate in Eq. (10) into an entangling controlled-NOT-like gate we slightly modify the procedure that turns a CZ into a controlled-NOT (CNOT) gate: Applying a Hadamard on the target qubit before and after the CZ results in a CNOT gate. Similarly, we find that a general $\pi/2$ rotation

$$\hat{R}(\vec{h}) = \frac{1}{\sqrt{2}} \begin{pmatrix} e^{ih_{00}} & e^{ih_{01}} \\ e^{ih_{10}} & e^{ih_{11}} \end{pmatrix}$$
(11)

with phases $\vec{h} = (h_{00}, h_{01}, h_{10}, h_{11})$ can be used to turn, up to relative phases, Eq. (10) into a CNOT. If the entangling phase $\phi_{\rm ent} = \phi_{00} - \phi_{01} - \phi_{10} + \phi_{11}$ of Eq. (10) is exactly π , the transformation

$$[\hat{1} \otimes \hat{R}(\pi, \tilde{\phi}, -\tilde{\phi}, 0)] \hat{U}_{CZ, \phi} [\hat{1} \otimes \hat{R}(0, 0, 0, \pi)],$$
 (12)

with $\tilde{\phi} = \phi_{10} - \phi_{11}$, produces a maximally entangling CNOT-like gate. In order to quantify the degree of entanglement of our pulse sequence, we pick $(|00\rangle + |10\rangle)/\sqrt{2}$ as an initial state. Ideally, under Eq. (12) this yields, up to local phases, the maximally entangled Bell state $|\Phi_+\rangle = (|00\rangle + |11\rangle)/\sqrt{2}$. To quantify the performance we evaluate the overlap fidelity between two density matrices ρ , ρ_{id} [25],

$$F = \left(\text{Tr}_{\mathbb{Q}}\left\{\sqrt{\sqrt{\rho}\rho_{\text{id}}\sqrt{\rho}}\right\}\right)^{2}.$$
 (13)

Here, we take the partial trace over the computational subspace $\mathbb{Q}=\mathrm{span}\{|00\rangle,|01\rangle,|10\rangle,|11\rangle\}$ to disregard irrelevant information about noncomputational states. For $\rho_{\mathrm{id}}=|\Phi_{+}\rangle\langle\Phi_{+}|$ we denote the fidelity as Bell-state fidelity F_B . The results are shown in the upper plot of Fig. 4, where we assume that the $\pi/2$ gates on the qubit subspace are perfect gates. We observe that Gaussian controls seem to achieve better results than a naive DRAG control. However, the main reason for DRAG pulses to perform poorly at first glance is wrong phases. Originally, it was proposed to change the drive frequency ω_d as a function

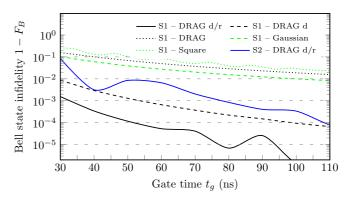


FIG. 4. Unitary Bell-state infidelity as a measure for entanglement generated by the pulse sequence in Fig. 1 using square pulses, Gaussians, DRAG, detuned (d) DRAG controls, and detuned DRAG controls with amplitude correction (d/r) for the setting S1 as well as optimized DRAG controls in S2. Detuning DRAG pulses on the target atom accounts for wrong phases and combines less leakage with high degrees of entanglement. The necessary detuning Λ decreases proportionally to $1/\tau_t^2$ with a value of $\Lambda/2\pi=124.07$ MHz at $\tau_t=25$ ns.

of time to account for this effect [13]. However, it is also possible to employ a constant detuning Λ from resonance, i.e., $\omega_d = \omega_r - \omega_q + \Lambda$ [26], with the benefit of less experimental effort being required. We find that detuning the target 2π pulse is sufficient to achieve low enough errors. As a consequence of off-resonant drive, rotation errors will be induced which can be corrected by rescaling the amplitudes of the pulses (by up to 3% only for the fastest gates). The difference between the solid black line and the dotted red one in Fig. 4 illustrates that a constant detuning and a rescaled amplitude indeed account for this induced error, yielding at least 2 orders of magnitude improvement over Gaussian waveforms. As one would expect from previous results [13], the detuning scales proportionally to the Rabi frequency squared, yielding approximately a $1/\tau_t^2$ power law where the optimal detuning for a 2π pulse of 25 ns is 124.07 MHz. We find that we are able to produce Bell states with a fidelity of 0.9999 for $t_g \sim 50$ ns using detuned DRAG pulses with amplitude correction.

An alternate approach to account for phase issues is by waiting an appropriate time $t_{\rm gap}$ between the pulses [2] or to track phases in software and correct for them afterwards. The former approach will noticeably prolong the gate times compared to our approach. Overall, detuned DRAG pulses yield an improvement of more than two orders of magnitude compared to conventional shapes. Furthermore, the necessary gate times are less than 10^{-7} of the few-second coherence times that have been demonstrated with neutral atom qubits [27], substantiating that Rydberg gates are a promising approach for scalable quantum computing.

D. Including spontaneous emission

All results in the previous section are based on unitary evolution of the atoms. A more realistic model incorporates decay due to finite lifetimes of the energy levels. We employ a Lindbladian model to simulate the effects of decoherence, where we assume that the population of Rydberg levels decays by a fraction of 7/8 into some auxiliary level $|g\rangle$ that has zero effect on the rest of the dynamics. The residual part decays with equal probabilities into the states $|0\rangle$ and $|1\rangle$ of the atoms. Hence, the full dynamics of our system are governed by the Lindblad master equation for the density operator $\hat{\rho}$,

$$\dot{\hat{\rho}} = -i[\hat{H}, \hat{\rho}] - \frac{1}{2} \sum_{r} (\hat{C}_r^{\dagger} \hat{C}_r \rho + \rho \hat{C}_r^{\dagger} \hat{C}) + \sum_{r} \hat{C}_r \hat{\rho} \hat{C}_r^{\dagger}.$$
(14)

Here, the operators $\hat{C}_r = \hat{c}_r \otimes \hat{\mathbb{1}} + \hat{\mathbb{1}} \otimes \hat{c}_r$ describe decay of all relevant Rydberg states $|r\rangle$ in both atoms into $|g\rangle$, $|0\rangle$ and $|1\rangle$, i.e.,

$$\hat{c}_r = \sqrt{\Gamma_r} \left(\frac{7}{8} |g\rangle\langle r| + \frac{1}{16} |0\rangle\langle r| + \frac{1}{16} |1\rangle\langle r| \right). \tag{15}$$

The decay rate Γ_r is the inverse of the lifetime τ_r of a Rydberg state $|r\rangle$. Values for the target Rydberg states in both settings are given in Table I. For an experiment at room temperature (~300 K) in setting S1, we find that Bell states are generated with a fidelity of better than 0.9999 at a gate time of \lesssim 60 ns. The results for optimized DRAG pulses are plotted in Fig. 5.

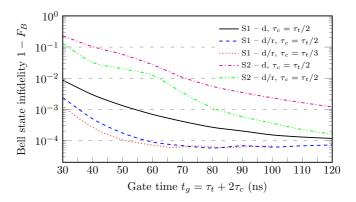


FIG. 5. Bell-state infidelity including decay from all Rydberg levels for optimized detuned DRAG controls in both settings S1 and S2. Bell states are generated with a fidelity of 0.9999 at a total gate time of only 50 ns.

As expected, because of shorter lifetimes, nonunitary errors become visible earlier in S1 than in S2. However, unitary errors are dominant, so that gates in S1 appear to be more promising than those in S2, despite the shorter lifetimes. Since the π pulses on the control atom do not require blockade effects, we may run them faster without losing performance. The dotted red curve in Fig. 5 confirms this observation. For $\tau_c = \tau_t/3$ we achieve slightly better results, yielding errors less than 10^{-4} at only 50-ns gate time. In a 4 K environment lifetimes will be on the order of a few milliseconds, allowing for a performance very similar to that for the unitary analysis.

We have characterized the gate performance in terms of the Bell-state fidelity. While the fidelity is the most widely used measure of gate performance, others have been proposed [28]. In particular the trace distance has been shown to be linearly sensitive to Rydberg-gate phase errors that affect the fidelity only quadratically [5]. Using the rescaled and detuned DRAG gates that optimize the fidelity, we find that the trace distance error is an order of magnitude larger. As it is an open question as to which performance measure is most relevant for specific quantum computational tasks, we have not studied the trace distance in more detail, although we anticipate that the trace distance error could also be reduced with appropriate pulse design.

V. SUMMARY

In conclusion we have presented DRAG pulses with x quadrature control for Rydberg-blockade gates that lead to Bell-state fidelity $F_B > 0.9999$ with gate times of 50 ns. The pulses are generated with an analytical method that could readily be extended to the level structure of other atoms. The results fully account for all the dominant leakage channels as well as Rydberg decay in a room-temperature environment. The 50-ns gate time is orders of magnitude faster than high-fidelity trapped-ion gates, about the same speed as state-of-the-art superconducting qubit gates, while the ratio of coherence time to gate time is orders of magnitude better. Together with recent progress in high-fidelity single-qubit gates [27,29] DRAG pulses establish neutral atom qubits with

Rydberg gates as a promising candidate for scalable quantum computation. Our result specifically applies to the case of one-photon Rydberg excitation. We leave extension to the more common case of two-photon excitation for future work. We also emphasize that the predicted gate fidelity assumes no technical errors and ground-state laser cooling. Demonstrating real performance close to the theoretical level established here remains an outstanding challenge.

ACKNOWLEDGMENTS

M.S. acknowledges funding from the IARPA MQCO program through ARO Contract No. W911NF-10-1-0347, the ARL-CDQI through Cooperative Agreement No. W911NF-15-2-0061, and NSF Award No. 1521374. L.S.T., F.M., and F.K.W. were supported by the European Union through SCALEQIT.

- D. Jaksch, J. I. Cirac, P. Zoller, S. L. Rolston, R. Côté, and M. D. Lukin, Phys. Rev. Lett. 85, 2208 (2000).
- [2] K. M. Maller, M. T. Lichtman, T. Xia, Y. Sun, M. J. Piotrowicz, A. W. Carr, L. Isenhower, and M. Saffman, Phys. Rev. A 92, 022336 (2015).
- [3] Y.-Y. Jau, A. M. Hankin, T. Keating, I. H. Deutsch, and G. W. Biedermann, Nat. Phys. **12**, 71 (2016).
- [4] M. Saffman, arXiv:1605.05207 [J. Phys. B (to be published)].
- [5] X. L. Zhang, A. T. Gill, L. Isenhower, T. G. Walker, and M. Saffman, Phys. Rev. A 85, 042310 (2012).
- [6] M. M. Müller, H. R. Haakh, T. Calarco, C. P. Koch, and C. Henkel, Quantum Inf. Process. 10, 771 (2011).
- [7] M. H. Goerz, E. J. Halperin, J. M. Aytac, C. P. Koch, and K. B. Whaley, Phys. Rev. A 90, 032329 (2014).
- [8] M. M. Müller, M. Murphy, S. Montangero, T. Calarco, P. Grangier, and A. Browaeys, Phys. Rev. A 89, 032334 (2014).
- [9] D. D. Bhaktavatsala Rao and K. Mølmer, Phys. Rev. A 89, 030301(R) (2014).
- [10] R. Han, H. K. Ng, and B.-G. Englert, Europhys. Lett. 113, 40001 (2016).
- [11] S.-L. Su, E. Liang, S. Zhang, J.-J. Wen, L.-L. Sun, Z. Jin, and A.-D. Zhu, Phys. Rev. A 93, 012306 (2016).
- [12] S. J. Devitt, W. J. Munro, and K. Nemoto, Rep. Prog. Phys. 76, 076001 (2013).
- [13] F. Motzoi, J. M. Gambetta, P. Rebentrost, and F. K. Wilhelm, Phys. Rev. Lett. 103, 110501 (2009).
- [14] D. J. Egger and F. K. Wilhelm, Supercond. Sci. Technol. 27, 014001 (2013).
- [15] J. Ghosh, A. Galiautdinov, Z. Zhou, A. N. Korotkov, J. M. Martinis, and M. R. Geller, Phys. Rev. A 87, 022309 (2013).

- [16] E. Fermi, Z. Phys. **59**, 680 (1930).
- [17] I. I. Beterov, I. I. Ryabtsev, D. B. Tretyakov, and V. M. Entin, Phys. Rev. A 79, 052504 (2009).
- [18] C. J. Lorenzen and K. Niemax, J. Phys. B 11, L723 (1978).
- [19] F. Motzoi and F. K. Wilhelm, Phys. Rev. A 88, 062318 (2013).
- [20] M. Demirplak and S. A. Rice, J. Phys. Chem. A 107, 9937 (2003).
- [21] E. Torrontegui, S. Ibánez, S. Martínez-Garaot, M. Modugno, A. del Campo, D. Guéry-Odelin, A. Ruschhaupt, X. Chen, J. G. Muga *et al.*, Adv. At. Mol. Opt. Phys. **62**, 117 (2013).
- [22] W. S. Warren, J. Chem. Phys. 81, 5437 (1984).
- [23] J. M. Gambetta, F. Motzoi, S. T. Merkel, and F. K. Wilhelm, Phys. Rev. A 83, 012308 (2011).
- [24] The ac polarizabilities of the $6s_{1/2}$ ground state and Rydberg states are slightly different, which leads to a time-dependent detuning during the DRAG pulse. This has not been included in the simulations but can be fully corrected for by changing ω_d during the pulse or by slightly changing the detuning Λ introduced after Eq. (13).
- [25] M. Raginsky, Phys. Lett. A 290, 11 (2001).
- [26] L. S. Theis, F. Motzoi, and F. K. Wilhelm, Phys. Rev. A 93, 012324 (2016).
- [27] Y. Wang, X. Zhang, T. A. Corcovilos, A. Kumar, and D. S. Weiss, Phys. Rev. Lett. 115, 043003 (2015).
- [28] A. Gilchrist, N. K. Langford, and M. A. Nielsen, Phys. Rev. A 71, 062310 (2005).
- [29] T. Xia, M. Lichtman, K. Maller, A. W. Carr, M. J. Piotrowicz, L. Isenhower, and M. Saffman, Phys. Rev. Lett. 114, 100503 (2015).