Casimir-Lifshitz interaction between ZnO and SiO₂ nanorods in bromobenzene turns repulsive at intermediate separations due to retardation effects

Mathias Boström, ^{1,2,3} Bo E. Sernelius, ^{2,*} Gustavo Baldissera, ⁴ Clas Persson, ^{4,5} and Barry W. Ninham³

¹Department of Energy and Process Engineering, Norwegian University of Science and Technology, N-7491 Trondheim, Norway

²Division of Theory and Modeling, Department of Physics, Chemistry and Biology, Linköping University, S-581 83 Linköping, Sweden

³Department of Applied Mathematics, Australian National University, Canberra, Australia

⁴Department of Materials Science and Engineering, Royal Institute of Technology, S-100 44 Stockholm, Sweden

⁵Department of Physics, University of Oslo, P. O. Box 1048 Blindern, N-0316 Oslo, Norway

(Received 11 January 2012; published 11 April 2012)

We consider the interaction between a ZnO nanorod and a SiO_2 nanorod in bromobenzene. Using optical data for the interacting objects and ambient we calculate the force (from short-range attractive van der Waals force to intermediate-range repulsive Casimir-Lifshitz force to long-range entropically driven attraction). The nonretarded van der Waals interaction is attractive at all separations. We demonstrate a retardation-driven repulsion at intermediate separations. At short separations (in the nonretarded limit) and at large separations (in the classical limit) the interaction is attractive. These effects can be understood from an analysis of multiple crossings of the dielectric functions of the three media as functions of imaginary frequencies.

DOI: 10.1103/PhysRevA.85.044702 PACS number(s): 42.50.Lc, 34.20.Cf, 03.70.+k

Casimir predicted already in 1948 [1] the attraction between a pair of parallel, closely spaced, perfect conductors a distance apart. Almost 50 years later, Lamoreaux [2-4] performed the first high-accuracy measurement of Casimir forces between metal surfaces in a vacuum. An interesting aspect of the Lifshitz-Casimir force is that according to theory it can also be repulsive [5–7]. The aim of this Brief Report is to demonstrate nonmonotonic distance dependence in the Lifshitz interaction between nanorods in a solution. The force may go from attractive to repulsive to attractive as the separation is increased. Early theoretical and experimental efforts indirectly demonstrating repulsive Casimir-Lifshitz forces were reviewed in a recent communication [8]. Munday, Capasso, and Parsegian [9] performed direct force measurements that demonstrated that the Lifshitz-Casimir force could be repulsive by a suitable choice of interacting surfaces in a fluid. They speculated that this effect could allow quantum levitation of nanoscale devices [9]. A few force measurements of repulsive Casimir-Lifshitz forces have been reported in the literature [9–13].

When two objects are brought together correlations in fluctuations of the charge and current densities in the objects or fluctuations of the fields usually result in an attractive force [1,5,14–21]. At short distances this is the van der Waals force [15]; at large distances the finite velocity of light becomes important (retardation effects) and the result is the Casimir force [1,19]. With retardation effects we here mean all effects that appear because of the finite speed of light, not just the reduction in correlation between the charge density fluctuations at large distances. New propagating solutions to Maxwell's equations appear that bring correlations between current density fluctuations. When these propagating modes dominate we call the force Casimir force; when the surface modes [18] dominate we call the force van der Waals force. The classical literature says that retardation is due to the finite

speed of light that weakens the correlations. This is misleading. It is due to the quantum nature of light [22,23]; this becomes obvious at the large separation limit where the weakening is independent of the speed of light.

Much interest has been focused on nanowires and nanorods [24,25] and their potential applications in nanotechnology. For instance, ZnO [26,27] and SiO₂ [28] nanorods are interesting as potential building blocks in future nanomechanics and in life science applications [29]. Noruzifar et al. [30], and much earlier Davies et al. [31], investigated Lifshitz forces between metal wires. The interaction between conducting particles can be surprisingly long range [31]. The interaction between rod-like particles was investigated by different groups [32-39]. Ninham et al. in particular investigated in great detail the Lifshitz-Casimir interaction between thin dielectric rods [16,40]. We will exploit their result [40] obtained for thin rods with diameters much smaller than the rod separation. We present calculations for a system with a silica (SiO₂) nanorod (2-nm diameter) [41] interacting with a zinc oxide (ZnO) nanorod (2-nm diameter) across Bromobenzene (Bb) [9] and demonstrate that attractive and repulsive Lifshitz forces are produced in one and the same system.

The Casimir force can be calculated if the dielectric functions (for imaginary frequencies $i\omega$) are known. These functions are shown in Fig. 1. The dielectric function of ZnO on the imaginary frequency axis was obtained using a modified [18] Kramers-Kronig dispersion relation applied to the function on the real axis. The function on the real axis was calculated using a quasi-particle Green's function method (GW), based on the local density approximation within the density functional theory and solved partially self-consistently [42,43]. There is a crossing between the curves for ZnO and Bb at a low frequency and another crossing between the curves for SiO₂ and Bb at a higher frequency. This opens up the possibility of a transition of the interaction, from attraction to repulsion and back to attraction.

The interaction of material 1 (SiO₂) with material 2 (ZnO) across medium 3 (Bb) results in a summation of imaginary

^{*}bos@ifm.liu.se

frequency terms [16,40]

$$F = \sum_{n=0}^{\infty} {}'g(\omega_n); \quad \omega_n = \frac{2\pi n}{\hbar \beta}, \tag{2}$$
and

where

$$G(\omega_{n},k) = -\frac{a^{2}b^{2}}{4} \frac{(\varepsilon_{3} - \varepsilon_{1})(\varepsilon_{3} - \varepsilon_{2})}{\varepsilon_{3}^{2}} \gamma_{3}^{4} K_{0}^{2}(\gamma_{3}R) - \frac{a^{2}b^{2}}{2} \left\{ \left(\frac{\varepsilon_{3}}{\gamma_{3}^{2}} - \frac{\varepsilon_{2}}{\gamma_{2}^{2}} \right) \frac{(\varepsilon_{3} - \varepsilon_{1})}{\varepsilon_{3}(\varepsilon_{3} + \varepsilon_{2})} + \left(\frac{\varepsilon_{3}}{\gamma_{3}^{2}} - \frac{\varepsilon_{1}}{\gamma_{1}^{2}} \right) \frac{(\varepsilon_{3} - \varepsilon_{2})}{\varepsilon_{3}(\varepsilon_{3} + \varepsilon_{1})} \right\} \gamma_{3}^{6} K_{1}^{2}(\gamma_{3}R)$$

$$- \frac{a^{2}b^{2}}{2} \left\{ \left(\frac{\varepsilon_{3}}{\gamma_{3}^{2}} - \frac{\varepsilon_{1}}{\gamma_{1}^{2}} \right) \left(\frac{\varepsilon_{3}}{\gamma_{3}^{2}} - \frac{\varepsilon_{2}}{\gamma_{2}^{2}} \right) \frac{\gamma_{3}^{4}}{(\varepsilon_{3} + \varepsilon_{2})(\varepsilon_{3} + \varepsilon_{1})} + \frac{\varepsilon_{3}^{2} \gamma_{1}^{2} \gamma_{2}^{2}}{(\varepsilon_{3} + \varepsilon_{2})(\varepsilon_{3} + \varepsilon_{1})} \left(\frac{1}{\gamma_{3}^{2}} - \frac{1}{\gamma_{1}^{2}} \right) \left(\frac{1}{\gamma_{3}^{2}} - \frac{1}{\gamma_{2}^{2}} \right) \frac{\varepsilon_{3}^{2} \gamma_{1}^{2} \gamma_{2}^{2}}{(\varepsilon_{3} + \varepsilon_{2})(\varepsilon_{3} + \varepsilon_{1})} + \left(\frac{\varepsilon_{3}}{\gamma_{3}^{2}} - \frac{\varepsilon_{2}}{\gamma_{2}^{2}} \right) \left(\frac{1}{\gamma_{3}^{2}} - \frac{1}{\gamma_{1}^{2}} \right) \frac{\varepsilon_{3}^{2} \gamma_{1}^{2} \gamma_{2}^{2}}{(\varepsilon_{3} + \varepsilon_{2})(\varepsilon_{3} + \varepsilon_{1})} + \left(\frac{\varepsilon_{3}}{\gamma_{3}^{2}} - \frac{\varepsilon_{2}}{\gamma_{2}^{2}} \right) \left(\frac{1}{\gamma_{3}^{2}} - \frac{1}{\gamma_{1}^{2}} \right) \frac{\varepsilon_{3}^{2} \gamma_{1}^{2} \gamma_{2}^{2}}{(\varepsilon_{3} + \varepsilon_{2})(\varepsilon_{3} + \varepsilon_{1})} \right\}$$

$$\times \left\{ \gamma_{3}^{4} \left[K_{2}^{2}(\gamma_{3}R) + K_{0}^{2}(\gamma_{3}R) \right] \right\}. \tag{3}$$

The momentum dependence is found in the functions $\gamma_{\alpha} = \sqrt{k^2 + \varepsilon_{\alpha}(\omega_n/c)^2}$. The parameters a and b are the radii of the two rods. Two restrictions must be made for the interaction free energy to be accurately predicted by this formula: the cylinder radii must be small compared to the distance (R) between the rods and the expression is not valid for metal rods. Note that positive values of F correspond to repulsive interaction. We recently investigated the interaction between a planar gold surface interacting with a planar silica surface in bromobenzene [8]. There the nonretarded van der Waals interaction was attractive while both the long-range Casimir asymptote and the long-range entropic asymptote were found to be repulsive. In contrast in the present system shown in Fig. 2 it is only for intermediate separations that retardation turns the interaction repulsive. The reversal of the sign of the Casimir energy with retardation for intermediate separations as compared to without retardation is due to a subtle balance of attractive (high and low frequencies) and repulsive (intermediate frequencies) contributions. When

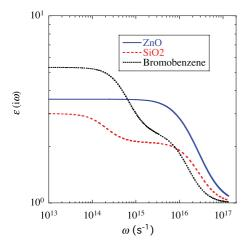


FIG. 1. (Color online) The dielectric function at imaginary frequencies for SiO₂ (silica) [41], Bb (bromobenzene) [9], and ZnO (zinc oxide).

the separation increases from its lowest value the attractive contributions at high frequencies are weakened by retardation at a higher rate than the repulsive contributions at intermediate frequencies. At large separations the low frequencies dominate giving again attraction. The distance-dependent Bessel functions, $K_i(R\gamma_3) = K_i[R\sqrt{k^2 + \varepsilon_{Bb}(i\omega_n)(\omega_n/c)^2}]$, in the Lifshitz expression for the Casimir energy, Eq. (3), has the effect that all frequencies contribute to the nonretarded van der Waals force while only low frequencies contribute in the long-range retarded Casimir regime. The ultimate long-range asymptote, the entropic term, only includes the zero frequency mode. The zero frequency contribution is attractive and follows the same power law as the nonretarded asymptote. It is seen to be possible to via the optical properties tune the materials used such that they give repulsion at specific separations. In this case only at intermediate separations. There is also a

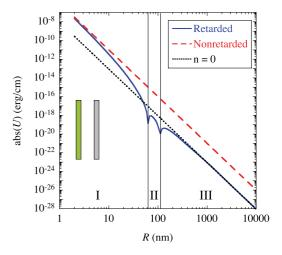


FIG. 2. (Color online) The Casimir-Lifshitz interaction energy per unit length between ZnO and SiO₂ nanorods (each with 2-nm diameter) in bromobenzene. The fully retarded free energy is attractive in regions I and III, but turns repulsive in region II. The nonretarded energy and the n=0 contribution are both attractive and they decay $\propto R^{-5}$.

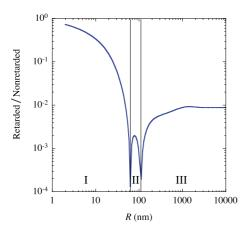


FIG. 3. (Color online) The absolute value of the ratio between the retarded and nonretarded interaction free energy per unit length (the nonretarded energy is attractive and $\propto R^{-5}$). The fully retarded free energy is attractive in regions I and III, but turns repulsive in region II.

maximum, to our knowledge not yet experimentally observed, of both the repulsive and attractive parts of the Lifshitz-Casimir interaction energy.

We show in Fig. 3 the absolute value of the ratio between the retarded and nonretarded interaction free energy. The aim of this figure is to illustrate the deviations from the simple attractive nonretarded R^{-5} power law. It is clear that retardation changes quite dramatically the interaction between silica and zinc oxide nanorods.

In conclusion, using optical measurements on the interacting objects and liquid makes it possible to predict the force, from short-range attractive van der Waals force to intermediate-range repulsive Casimir force to long-range entropically driven attraction. It should be noted that at $1-\mu m$ separation the thermal entropic effect starts to become important. This is similar to what we found for the Casimir force between real metal surfaces in a vacuum [44] and between gold and silica in bromobenzene [8]. In this paper we have considered the Casimir-Lifshitz interaction between nanorods in bromobenzene. We have demonstrated that crossings between the dielectric functions (at imaginary frequencies) of the involved materials leads to changes of sign of the force. Recent work suggests that careful treatments of low frequency parts of the dielectric function of the different materials involved [45] may influence at what distance the retardation driven repulsion sets in. However, the general effect can be found in many material combinations.

MB acknowledges support from a European Science Foundation exchange grant within the activity "New Trends and Applications of the Casimir Effect." The research was sponsored by the VR Contract No:. 70529001, which is gratefully acknowledged.

- [1] H. B. G. Casimir, Proc. K. Ned. Akad. Wet. **51**, 793 (1948).
- [2] S. K. Lamoreaux, Phys. Rev. Lett. 78, 5 (1997); 81, 5475(E) (1998).
- [3] A. O. Sushkov, W. J. Kim, D. A. R. Dalvit, and S. K. Lamoreaux, Nature Phys. 7, 230 (2011).
- [4] K. Milton, Nature Phys. 7, 190 (2011).
- [5] I. E. Dzyaloshinskii, E. M. Lifshitz, and P. P. Pitaevskii, Advan. Phys. 10, 165 (1961).
- [6] P. Richmond and B. W. Ninham, Solid State Commun. 9, 1045 (1971).
- [7] P. Richmond, B. W. Ninham, and R. H. Ottewill, J. Colloid Int. Sci. 45, 69 (1973).
- [8] M. Boström, B. E. Sernelius, I. Brevik, and B. W. Ninham, Phys. Rev. A 85, 010701 (2012).
- [9] J. N. Munday, F. Capasso, and V. A. Parsegian, Nature (London) 457, 07610 (2009).
- [10] A. Milling, P. Mulvaney, and I. Larson, J. Colloid Interface Sci. 180, 460 (1996).
- [11] S. Lee and W. M. Sigmund, J. Colloid Interface Sci. 243, 365 (2001).
- [12] A. A. Feiler, L. Bergstrom, and M. W. Rutland, Langmuir 24, 2274 (2008).
- [13] R. F. Tabor, R. Manica, D. Y. C. Chan, F. Grieser, and R. R. Dagastine, Phys. Rev. Lett. 106, 064501 (2011).
- [14] D. Langbein, *Theory of Van der Waals Attraction*, Springer Tracts in Modern Physics Series, (Springer, New York, 1974,).
- [15] F. London, Z. Phys. Chem. B 11, 222 (1930).
- [16] J. Mahanty and B. W. Ninham, *Dispersion Forces* (Academic Press, London, 1976).

- [17] J. Israelachvili, *Intermolecular and Surface Forces*, 2nd ed., (Academic Press, London, 1991).
- [18] Bo E. Sernelius, *Surface Modes in Physics* (Wiley-VCH, Berlin, 2001).
- [19] K. A. Milton, The Casimir Effect: Physical Manifestations of Zero-Point Energy (World Scientific, Singapore, 2001).
- [20] V. A. Parsegian, Van der Waals Forces: A Handbook for Biologists, Chemists, Engineers, and Physicists (Cambridge University Press, New York, 2006).
- [21] B. W. Ninham and P. Lo Nostro, Molecular Forces and Self Assembly: in Colloid, Nano Sciences and Biology (Cambridge University Press, Cambridge, England, 2010).
- [22] H. Wennerström, J. Daicic, and B. W. Ninham, Phys. Rev. A 60, 2581 (1999).
- [23] B. W. Ninham and J. Daicic, Phys. Rev. A 57, 1870 (1998).
- [24] D. Appell, Nature (London) 419, 553 (2002).
- [25] L. Samuelson, Mater. Today 6, 22 (2003).
- [26] G.-C. Yi, C. Wang, and W. Il Park, Semicond. Sci. Technol. 20, 522 (2005).
- [27] Q. X. Zhao, L. L. Yang, M. Willander, Bo E. Sernelius, and P. O. Holtz, J. Appl. Phys. 104, 073526 (2008).
- [28] H. Nakamura and Y. Matsui, J. Am. Chem. Soc. 151, 2651 (1995).
- [29] Y. Cui, Q. Wei, H. Park, and C. M. Lieber, Science 293, 1289 (2001).
- [30] E. Noruzifar, T. Emig, and R. Zandi, Phys. Rev. A 84, 042501 (2011).

- [31] B. Davies, B. W. Ninham, and P. Richmond, J. Chem. Phys. 58, 744 (1973).
- [32] D. Langbein, Phys. Kondens. Mater. 15, 61 (1972).
- [33] D. Langbein, Adv. Solid State Phys.: Festkoerperprobleme XIII, 85 (1973).
- [34] V. A. Parsegian, J. Chem. Phys. 56, 4393 (1972).
- [35] J. N. Israelachvili, J. Theoret. Biol. 42, 411 (1973).
- [36] D. J. Mitchell and B. W. Ninham, J. Chem. Phys. 59, 1246 (1973).
- [37] F. C. Lombardo, F. D. Mazzitelli, P. I. Villar, and D. A. R. Dalvit, Phys. Rev. A 82, 042509 (2010).
- [38] F. D. Mazzitelli, D. A. R. Dalvit, and F. C. Lombardo, New J. Phys. 8, 240 (2006).

- [39] M. Bordag and V. Nikolaev, J. Phys. A: Math. Theor. 42, 415203 (2009).
- [40] D. J. Mitchell, B. W. Ninham, and P. Richmond, Biophys. J. 13, 370 (1973).
- [41] A. Grabbe, Langmuir 9, 797 (1993).
- [42] G. Kresse and D. Joubert, Phys. Rev. B **59**, 1758 (1999).
- [43] M. V. Castro Meira, A. Ferreira da Silva, G. Baldissera, C. Persson, J. A. Freitas Jr., N. Gutman, A. Saar, O. Nur, and M. Willander, (unpublished).
- [44] M. Boström and B. E. Sernelius, Phys. Rev. Lett. 84, 4757 (2000).
- [45] P. J. van Zwol and G. Palasantzas, Phys. Rev. A **81**, 062502 (2010).